

The Directory 2019

OUR PHILOSOPHY

Our philosophy is simple – people are important. Whether it's the people using our products, the people selling them or the dedicated team working behind the scenes – people are at the heart of our company.

We're not your average business and this is something that will never change; our customers and our team will forever remain the most important part of our business.

We care about you and your needs, which is why we work hard to source quality products for our customers across the UK and Europe. We also take a great deal of pride in our team, who help us make it happen.

With a firm focus on service and support, we provide a variety of office seating, desking, storage, conference and training furniture. We also offer a selection of delivery services to match our customers needs.



Our people are at the heart of our business.

Personal performance drives business success. Our people maximise their performance through ongoing training in clear and positive thinking, allowing them to achieve their goals - and quickly.

The outcome? A successful business that is driven by high-achieving individuals who are positive, motivated and happy.



BCFA MEMBER

BCF4 member

We belong to the BCFA (British Contract Furnishing & Design Association), the trade association for the British Contract Furnishing Industry. As members of the BFCA, we remain committed to achieving higher standards in both the design of our products and the services we offer.

ENVIRONMENTAL POLICY – BS-EN ISO14001:2015 CERTIFIED



We care about the environment, and to show this we regularly evaluate our procedures and implement new strategies to reduce our environmental footprint. We measure, manage and control our environmental impact in accordance with being certified to ISO 14001:2015.

QUALITY MANAGEMENT – BS EN ISO 9001:2008 CERTIFIED



Our Quality Management system is compliant to BS EN ISO9001:2008. This ensures that all of our products, processes and systems are monitored and measured. They regularly go through management review ensuring compliance with the regulatory requirements of this International Quality Standard.

CONTENTS

INTRO

| 03 | Our Philosophy |
|----|----------------|
|----|----------------|

04 Contents Page

06 Delivery and Installation

08 Space Planning

09 Finishes

DESKING

| | Height Adjustable | | One Cantilever Plus |
|----|-----------------------------|----|----------------------------|
| 12 | Height Adjustable Desks | 36 | One Cantilever Plus Silver |
| | Bench | 38 | One Cantilever Plus White |
| 16 | Bench Explanation | | One Cantilever |
| 18 | Back To Back Bench | 40 | One Cantilever White |
| 20 | Single Bench | 42 | One Cantilever Silver |
| 22 | Bench Accessories | | One Panel Plus |
| | E Space | 44 | One Panel Plus Desks |
| 24 | E Space Desks | 46 | One Panel Plus Storage |
| 26 | E Space Storage | | One Panel |
| | Regent | 48 | One Panel |
| 28 | Regent Desks | | Start Cantilever |
| 30 | Regent Storage | 50 | Start Cantilever |
| | One Cable Cantilever | | Start 18 |
| 32 | One Cable Cantilever White | 52 | Start 18 Desks |
| 34 | One Cable Cantilever Silver | 54 | Start 18 Storage |

WOODEN STORAGE

| 58 | Wooden Pedestals | 64 | Steel Filing |
|----|------------------|----|-----------------|
| 59 | Wooden Filing | 65 | Steel Pedestals |
| 60 | Wooden Bookcases | 66 | Steel Cupboards |
| 61 | Wooden Cupboards | 67 | Steel Tambours |

SCREENS

| 72 | Divide Screens |
|----|---------------------|
| 74 | Mobile Screens |
| 76 | Contempo Screens |
| 77 | Elco Screens |
| 78 | Toolrail Screens |
| 79 | Panel Screens |
| 80 | Screen Accessories |
| 81 | Screen Finish Guide |
| 82 | Magnum Screens |
| | |

MEETING & CONFERENCE

STEEL STORAGE

| 86 | Plateau |
|----|------------------------------|
| 88 | Tilting Tables |
| 90 | Union Folding Tables |
| 92 | One Tables |
| 93 | Contract Tables |
| 94 | Start 18 Multipurpose Tables |
| 96 | Summit |
| 97 | Coffee Tables |

RECEPTION

| 102 | Modular Reception |
|-----|-------------------|
| 104 | Reception |

SEATING

| 108 | Things to Consider | 142 | Rome |
|-----|---------------------|-----|-----------------------------------|
| 109 | Mechanism Guide | 146 | Vogue |
| | 24Hr & Posture | 148 | Denali |
| 110 | Cheetah | 150 | Maldini |
| 111 | Panther | 150 | Zico |
| 112 | Vista | 151 | Scuba |
| 113 | Marathon | 152 | Kempes |
| 114 | Call Centre | 152 | Fonseca |
| 115 | Caracal Call Centre | 153 | Marlos |
| 116 | Grande | 153 | Carbon |
| 117 | Chachi | 154 | Start Mesh |
| 118 | Strata | 154 | Task Mesh |
| 119 | Fonz | 155 | Start Visitor |
| 120 | Maxi Ergo | | Operator |
| 121 | Calypso Ergo | 156 | Concept |
| 123 | Pallas | 158 | Calypso |
| 123 | Zeus | 160 | Zoom |
| | Executive | 162 | Lapis |
| 124 | Cronos | 164 | Factory |
| 124 | Montana | 166 | Factory Fabric |
| 125 | Colorado | 168 | Operator Chair Arms & Accessories |
| 125 | Whist | | Conference |
| 126 | Keno | 170 | Florence |
| 127 | Grand Slam | 174 | Pavilion |
| 128 | Canasta II | 176 | Jupiter |
| 130 | Jack II | 178 | Club |
| 131 | Pavia | 180 | Club Accessories |
| 132 | Baresi | 180 | Summit |
| 133 | Puma | | Café Bistro |
| 133 | Lazio | 182 | Rome Skid |
| 134 | Milan | 183 | Tornado |
| | Task | 184 | Adapt |
| 138 | Willow | 186 | Twilight |
| 139 | Ash | 187 | Dusk |
| | | | |
| | | | |

J

| 187 | Trolleys |
|-----|--------------------------|
| 188 | Chester |
| 190 | Ariel II |
| 192 | Picasso |
| 194 | Reef |
| 196 | Picasso Lite |
| 196 | Elipse |
| 198 | Stork |
| 198 | Astral |
| 200 | Picnic |
| 202 | Plaza |
| 204 | Morph |
| 206 | Folding Chairs & Trolley |
| | Soft Seating & Reception |
| 208 | Phonic High |
| 212 | Phonic Low |
| 213 | Power Module |
| 214 | Button |
| 216 | Tux |
| 217 | Tux Cushions |
| 218 | Iceberg |
| 219 | Moonstone |
| 220 | Tub |
| 222 | Tub Lux |
| 224 | Jade |
| 224 | Pearl |
| 225 | Ruby |
| 226 | Glacier |
| 225 | Rubic |
| 228 | Shapes |
| 230 | Juplo |
| 232 | Renoir |
| | |
| | |

EDUCATION

| 237 | Nurture | 253 | Stool | 270 | Staffroom |
|-----|--------------|-----|----------------------|-----|--------------------|
| 239 | Uni | 255 | Swivel | 271 | Dining Hall Tables |
| 241 | Study | 257 | T Bag | 273 | Accessories |
| 242 | Titan | 258 | Link | | |
| 242 | One Piece | 260 | Tables | | |
| 245 | 4-Leg | 263 | Exam Desks & Trolley | | |
| 247 | Skid | 265 | IT Classroom Chairs | | |
| 249 | Teach & Move | 267 | Lab Chairs | | |
| 251 | High Chair | 269 | Teacher Furniture | | |

INFORMATION

| 274 | Fabric Band Guide |
|-----|-------------------|
| 276 | Fabrics |
| 202 | Torme & Conditio |

DELIVERY AND INSTALLATION

We are committed to giving our customers exceptional service. Our D&I service allows us to deliver your furniture in perfect condition and for it to be installed efficiently. We deliver on time, every time.

Once you have placed your order, our experienced D&I team will deliver and install within 10-15 working days. We guarantee your install will be stress-free, and to achieve this, we ensure:

- 1. Good housekeeping and safety policies are always observed
- **2.** Once you are happy, all packaging is disposed of correctly and recycled where possible
- **3.** A complimentary product demonstration is offered at the end of the installation, to ensure you are confident and happy with your new products

To achieve the best results for you, please ensure that:

- The 3 P's are established before installation. A member of the sales team will require the following information: The postcode of the delivery and install location, what products it is you require and any problems we may run into with the install, for example, no lift or restricted access
- Any special security requirements are addressed
- You provide on-site contact details, as you will receive a delivery date and time slot via text or email. The driver will also call on the day







DELIVERY SERVICES

We have a number of delivery services available, all tailored to you and your requirements. If you need any more information about any of the services outlined below, please contact our Sales Team and we will be delighted to assist you.



NEXT DAY DELIVERY Need something tomorrow? Place your order with us and we will ensure it reaches you by the next working day*. No matter the order size, we can get you what you need, when you need it. It's that simple.

5 - 7 DAY DELIVERY

Not in a rush? Once we receive your order, all stocked products can be delivered to the UK mainland, on our 5-7 Day service.

ROOM OF CHOICE

If you need some additional assistance, but not full delivery and installation, our Room of Choice option is the service for you. We offer a two man delivery, to the room the products are being used. We take out all the heavy lifting and transporting of goods, leaving everything exactly how you want it.

NOMINATED DAY

We are dedicated to making life that little bit easier for all our customers. Our Nominated Day delivery service is tailored to fit around you. You choose the day and time slot, we'll do the rest.

CONTAINERISED DELIVERIES

Your high volume products never need go out of stock again with our containerised delivery option. Order a full container of products and enjoy a significant cost saving. We receive and monitor your order, and keep you fully informed until it reaches your door. It's that easy.

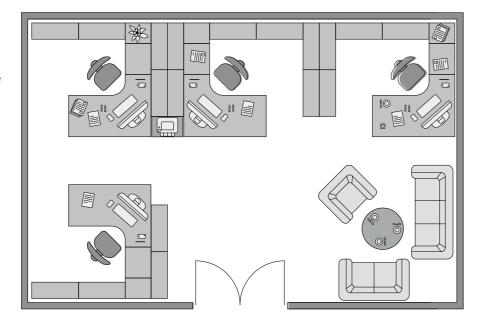
SPACE PLANNING

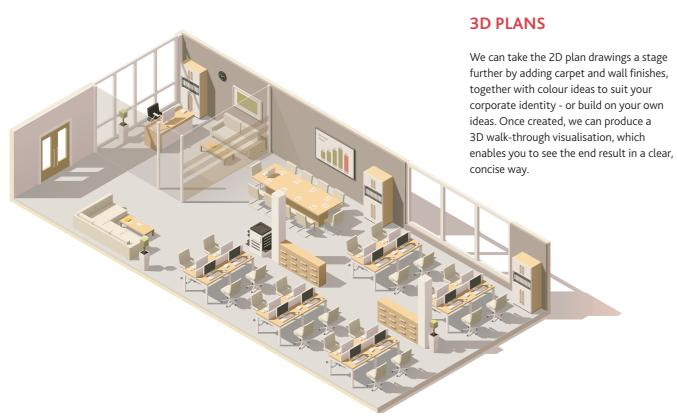
Correct planning ensures you are getting the most out of your space. We offer a space planning service which utilises the maximum capacity of your workspace in a safe and efficient way.

Our experienced team use the latest software to ensure a full planning service, from site surveys and 2D plans, to walk-through 3D visualisations. Just give us your measurements and we will create and suggest possible layouts to enhance your existing office space.

2D PLANS

Our 2D plans turn your measurements into a well thought out working area to suit your particular requirements. Once your furniture plan is complete, we can be as detailed as you need and display network points, lighting, heating, power, and anything else you may require. Want to hang on to a few things? Our 2D plans can show a mix of old and new furniture, designed by our experienced team.





MATERIAL FINISHES

We are proud to work with a dedicated selection of the UK and Europe's longest established and best recognised upholstery fabric, PU, vinyl and leather manufacturers.

The fabrics we offer are a selection of the most popular within the market, and are suitable for applications ranging from operator/task seating, soft seating and for the upholstery of vertical surfaces, such as desk mounted and floor standing screens.

The range of manufacturers, finishes and price bands offers a

solution for all specifications and budgets - please contact us for further details or assistance.

Where environmental credentials are a major consideration we are also able to source and recommend from a wide choice of environmental fabrics, made from recycled raw materials, or materials composed of rapidly renewable sources such as wool or innovative bast fibres from nettles, hemp or even recycled coffee sacks.

UNLIMITED FABRICS



Where you see the above icon the product is available upholstered to your exact specification. Choose from multiple on-trend finishes to match your market place or corporate colour scheme, or simply something different to brighten up your business environment.

FIRE RETARDENCY

The fire retardency or CRIB rating of a particular fabric measures its ability to resist ignition from an exposed flame. There are a variety of tests for the flammability of upholstery fabrics within the UK - we have listed a brief description of those applicable to our market below (please note this is not exhaustive; if further information is required please contact us).

Low Hazard - tested to BS7176:2007 Low Hazard fabric ratings are suitable for use within the general office environment

CRIB 5 - Where a fabric has been treated and tested to standard it is suitable for most uses, particularly contract environments like hotels, where the impact of a fire can be serious.

CRIB 7 - This is a more stringent test version of CRIB 5. Fabric that passes this test is suitable for more hazardous environments like prisons or offshore installations.

PLEASE NOTE:

Fabric Bandings - Should your fabric of choice not be listed please contact our Sales Team who will be happy to assist. Please ensure you check the suitability of your selected fabric for its application prior to ordering.

Leather - All leather fabrics are priced on application.

Fabric Swatches - We recommend that your final fabric selection is made based on a physical swatch only. Please note colour accuracy of printed fabric swatches is not guaranteed and is intended as a guide only.

All of the materials used within our furniture, seating and storage ranges are carefully selected and specified in accordance with our ISO 9001 certification. We work with globally renowned manufacturers to ensure we are able to bring to market quality products that stand the test of time and offer an exceptional value proposition.

Our desk tops and wood storage is manufactured from FSC certified MFC - Melamine Faced Chipboard.

We have a standard colour palette of six MFC wood finishes spanning our core range of desking and storage, comprising panel end, cantilever and bench solutions specified at 25mm for all desk tops. In addition, our Regent Executive range offers two dedicated MFC wood finishes at 36mm to give that extra special executive environment.

Our MFC supply chain is fully FSC (Forest Stewardship Council) certified and is accredited to ISO 14001 and ISO 9001.

E&EO. All items are subject to VAT, where applicable.

OESKIND OESKIND

CONTENTS

HEIGHT ADJUSTABLE

12 Height Adjustable Desks

E SPACE

16 Bench Explanation

BENCH

- 18 Back To Back Bench
- 20 Single Bench
- 22 Bench Accessories

24 E Space Desks26 E Space Storage

REGENT

28 Regent Desks

30 Regent Storage

ONE CABLE CANTILEVER

- 32 One Cable Cantilever White
- **34** One Cable Cantilever Silver

ONE CANTILEVER PLUS

- 36 One Cantilever Plus Silver
- 38 One Cantilever Plus White

ONE CANTILEVER

- 40 One Cantilever White
- 42 One Cantilever Silver

ONE PANEL PLUS

- 44 One Panel Plus Desks
- 46 One Panel Plus Storage

ONE PANEL

48 One Panel

START CANTILEVER

50 Start Cantilever

START 18

- 52 Start 18 Desks
- **54** Start 18 Storage

HEIGHT ADJUSTABLE DESK







- Height-adjustable desk, perfect for converting from a traditional to a standing desk during your working day
- Standing desks increase blood flow and improve overall health
- Effortless adjustment which moves 28mm per second
- Easy to operate and use
- Heat and stain resistant 25mm top and sturdy metal frame
- Adjustable feet
- Featuring an adjustment range of 650 1300mm in height

RECTANGULAR CABLE PORT

| | Dimensions | | | RRP |
|------------|------------|-----|------------|----------|
| | W | D | Н | |
| TBEL1280CP | 1200 | 800 | 650 - 1300 | £1126.00 |
| TBEL1480CP | 1400 | 800 | 650 - 1300 | £1190.00 |
| TBEL1680CP | 1600 | 800 | 650 - 1300 | £1248.00 |

TOP FINISHES // FRAME FINISHES



















BENCH EXPLANATION

Bench is an extremely fast and simple system to assemble, using a minimum number of tools. Bench uses laser cut rails and end legs to allow interference fit 'splicing' of the two parts together, offering unrivaled strength and lateral stability. Fitting of the tops is the final part of this connection, effectively laminating the entire structure together. Clever 'hinge down' cable trays can be added by simply bolting the cable tray brackets to the tops. Mass cable risers are available to add to the intermediate legs to enable running cables up from the floor by simply bolting in the hook and clipping in place. Lastly, screens are fitted using 'metal-to-metal'

connection by bolting the screen brackets to the legs and then sliding the screens onto the bracket. This connection then offers rigid screen fixing for the ability to mount monitor arms or other accessories as required. For more detail, please see the three simple steps below: Metal to metal connection allowing rigid connection for unrivaled strength

Screens

Cable tray Fitted to the underside of the desktop allowing hinging down from either side for easy access. Includes zip tie cable points and cable holes Desktop Available in 6 finishes and 3 widths

Intermediate leg Added into the middle

with the addition of

each extra desk

End legMoved to the end with

each additional desk

STEP 1

Slot cross rails into the end legs; noting orientation and ensuring full engagement.
Secure crossrails to end legs using the M6 x
15mm connector bolts on the underside.

Slot cross rails into the intermediate leg or end leg (depending upon starter or extension); ensure full engagement prior to next step.

Secure crossrails to the intermediate leg using M6 x 15mm connector bolts on underside. Insert end caps into open ends of cross rails. Insert desktop spacers into holes provided on legs.

Locate desktops and secure in place using the M6 x 50mm connector bolts making sure they pass through the desktop spacers therefore completing the frame.

STEP 2

Cable trays first need hanging brackets breaking off each end of the tray. These brackets can then be screwed directly to the pre-inserted positions on the underside of the desktops. The tray then simply hooks in place.

To fit the cable riser, bolt the hook to the underside of the intermediate leg and then hook the side panel in place. Once cables are fed into position, hook in the opposing panel to enclose the leg.

STEP 3

Fix the end leg brackets with M8 bolts provided, to the end legs. Fix the intermediate brackets with the M8 bolts provided to the intermediate leg, then simply slot the screens in place.

The screens can then be linked in-line with the integrated link strips supplied within each screen. Simply remove the upper or lower caps, discard one of the strips and use the remaining link strip by fitting on the centre line of the two screens, thus creating the link. To finish, re-fit the caps in place.

BACK TO BACK BENCH





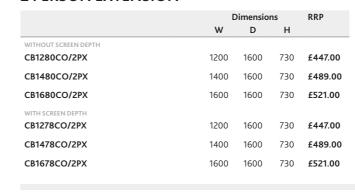




2 PERSON 4 PERSON

| | I | Dimensio | ns | RRP | | | Dimensio | ns | RRP |
|----------------------|------|----------|-----|---------|----------------------|------|----------|-----|----------|
| | W | D | Н | | | W | D | Н | |
| WITHOUT SCREEN DEPTH | | | | | WITHOUT SCREEN DEPTH | | | | |
| CB1280CO/2P | 1200 | 1600 | 730 | £532.00 | CB1280CO/4P | 1200 | 1600 | 730 | £871.00 |
| CB1480CO/2P | 1400 | 1600 | 730 | £585.00 | CB1480CO/4P | 1400 | 1600 | 730 | £977.00 |
| CB1680CO/2P | 1600 | 1600 | 730 | £611.00 | CB1680CO/4P | 1600 | 1600 | 730 | £1030.00 |
| WITH SCREEN DEPTH | | | | | WITH SCREEN DEPTH | | | | |
| CB1278CO/2P | 1200 | 1600 | 730 | £532.00 | CB1278CO/4P | 1200 | 1600 | 730 | £871.00 |
| CB1478CO/2P | 1400 | 1600 | 730 | £585.00 | CB1478CO/4P | 1400 | 1600 | 730 | £977.00 |
| CB1678CO/2P | 1600 | 1600 | 730 | £611.00 | CB1678CO/4P | 1600 | 1600 | 730 | £1030.00 |
| | | | | | | | | | |

2 PERSON EXTENSION



D-END

| | 0 | Dimensions | | |
|----------|------|------------|-----|---------|
| | W | D | Н | |
| CB1660DE | 1600 | 600 | 730 | £214.00 |

- D-end brackets included as standard
- D-end only fits a 2 person unit

STOCKED TOP FINISHES // FRAME FINISHES

















MADE TO ORDER TOP FINISH

- Modular bench desking range, ideal for modern offices with scope to expand
- 780mm and 800mm depths possible screens must be used with 780mm depth desks
- Horizontal and vertical cable management options available



1 PERSON

CB1280CO/1P

CB1480CO/1P

CB1680CO/1P

SINGLE BENCH









2 PERSON




MADE TO ORDER TOP FINISH

SINGLE EXTENSION



RETURN



• Slimline minimal structure ideal for corner workstation

STOCKED TOP FINISHES // FRAME FINISHES















- Modular bench desking range, ideal for modern offices with scope to expand
- Horizontal and vertical cable management options available



BENCH ACCESSORIES



POLE MOUNTED MONITOR ARM

| | | RRP |
|------|--------------------------------------|--------|
| MBMA | Available in black, silver and white | £75.00 |

- · Cable management clips
- Includes pre-assembled clamp and through desk fixing
- Installed in under 2 minutes without the use of any tools



TWIN POLE MOUNTED MONITOR ARM

| | | RRP |
|------|--------------------------------------|---------|
| МВТА | Available in black, silver and white | £110.00 |

- · Cable management clips
- Includes pre-assembled clamp and through desk fixing
- Installed in under 2 minutes without the use of any tools



SINGLE GAS-LIFT MONITOR ARM

| | | RRP |
|-------|--------------------------------------|---------|
| SGAMA | Available in black, silver and white | £250.00 |

• Discrete cable management



TWIN GAS-LIFT MONITOR ARM

| | | NNP |
|-------|--------------------------------------|---------|
| TGAMA | Available in black, silver and white | £370.00 |

- Discrete cable management
- Screens must be the same make, size and weight on either side



DESKTOP POWER MODULES

| | | RRP |
|------|---|---------|
| DM02 | 2 power sockets & twin USB ports | £155.00 |
| DM03 | 2 power sockets, twin USB ports & 1 data port | £170.00 |
| DM04 | 2 power sockets & 2 data ports | £90.00 |

- · Complete with 2m power lead
- · Available in black & white
- Clamps to the back of the desk
- Sockets all individually fused plus 1 spare fuse per socket in unique holder



POWER MODULES

| | | RRP |
|--------|----------------------|--------|
| UPM203 | 2 point power socket | £40.00 |
| UPM303 | 3 point power socket | £55.00 |
| UPM403 | 4 point power socket | £65.00 |

- Power Modules can be linked in series with connector leads (see below connector leads)
- UK individually fused 5A power sockets
- Only available in black



MAINS LEAD TO 3 POLE FEMALE CONNECTOR

| | Length | RRP |
|--------|--------|--------|
| PMCB2M | 2m | £25.0 |
| PMCB3M | 3m | £29.0 |
| PMCB4M | 4m | £33.0 |
| PMCB5M | 5m | £37.00 |
| | | |



VERTICAL CABLE MANAGER

| | | RRP |
|-----|--------------------------------------|--------|
| CBS | Available in black, silver and white | £36.00 |

- Flexible design provides protection and movement
- Can accommodate cables totalling up to approximately 2.5cm x 2.5cm

E&EO. All items are subject to VAT, where applicable.

E SPACE









* Left hand desk shown



* Left hand desk shown

Hard wearing MFC in Cappuccino wood finish

- Left and right hand desk options
- 36mm top and 50mm wide leg panels
- Brushed aluminium handles
- Lockable drawers
- Pedestals include a pen tray drawer

SIMPLE

| | | Dimensions | | | RRP |
|----------|-----|------------|------|-----|---------|
| | | W | D | Н | |
| ES605CAP | R/H | 2200 | 1190 | 750 | £550.00 |
| ES604CAP | L/H | 2200 | 1190 | 750 | £550.00 |

2 DRAWER

| | | Dimensions | | | KKP |
|----------|-----|------------|------|-----|---------|
| | | W | D | Н | |
| ES600CAP | R/H | 2200 | 1190 | 750 | £741.00 |
| ES602CAP | L/H | 2200 | 1190 | 750 | £741.00 |

3 DRAWER

| | | Dimensions | | | RRP |
|----------|-----|------------|------|-----|---------|
| | | W | D | Н | |
| ES601CAP | R/H | 2200 | 1190 | 750 | £712.00 |
| ES603CAP | I/H | 2200 | 1190 | 750 | £712 00 |

TOP FINISH // FRAME FINISH









E SPACE









RETURN 2 DRAWER

| | Dimensions | | | RRP |
|----------|------------|-----|-----|---------|
| | W | D | Н | |
| ES606CAP | 1380 | 480 | 700 | £454.00 |

RETURN 3 DRAWER

| | Dimensions | | | RRP |
|----------|------------|-----|-----|---------|
| | W | D | Н | |
| ES607CAP | 1380 | 480 | 700 | £426.00 |





2 DRAWER MOBILE PEDESTAL

| | 0 | RRP | | |
|----------|-----|-----|-----|---------|
| | W | D | Н | |
| ES622CAP | 406 | 550 | 640 | £247.00 |

3 DRAWER MOBILE PEDESTAL

| | Dimensions | | | RRP |
|----------|------------|-----|-----|---------|
| | W | D | Н | |
| ES621CAP | 406 | 550 | 640 | £227.00 |







- Hard wearing MFC in Cappuccino wood finish
- Brushed aluminium handles
- Pedestals include a pen tray drawer
- Lockable

LOW CABINET

| | Shelves | 0 | imensio | ns | RRP | |
|---------|---------|-----|---------|-----|---------|--|
| | | W | D | Н | | |
| S626CAP | 1 | 806 | 425 | 825 | £274.00 | |







CIRCULAR MEETING TABLE

| | Dimensions | | | RRP |
|----------|------------|------|-----|---------|
| | W | D | Н | |
| ES609CAP | 1200 | 1200 | 750 | £427.00 |

BARREL SHAPED TABLE

| | 1 | Dimensions | | |
|----------|------|------------|-----|---------|
| | W | D | Н | |
| ES608CAP | 2200 | 1000 | 750 | £524.00 |





HIGH STORAGE CABINET

| | Shelves | Dimensions | | ns | RRP |
|----------|---------|------------|-----|------|---------|
| | | W | D | Н | |
| ES624CAP | 3 | 806 | 425 | 1900 | £554.00 |

HIGH STORAGE CABINET WITH GLASS DOORS

| | Shelves | Dimensions | | | RRP | |
|----------|---------|------------|-----|------|---------|--|
| | | W | D | Н | | |
| ES625CAP | 3 | 806 | 425 | 1900 | £784.00 | |

REGENT















2000mm BOW FRONTED EXEC DESK

| | Dimensions | | | RRP |
|--------|------------|-----|-----|---------|
| | W | D | Н | |
| TR2090 | 2000 | 900 | 750 | £749.70 |

1800mm RECTANGULAR EXEC DESK

| | D | ns | RRP | |
|--------|------|-----|-----|---------|
| | W | D | Н | |
| TR1890 | 1800 | 900 | 750 | £653.31 |

SIDE RETURN

| | Dimensions | | | RRP |
|--------|------------|-----|-----|---------|
| | W | D | Н | |
| TR1060 | 1000 | 600 | 750 | £389.00 |

UNDER DESK PEDESTAL

| | | | Dimensions | | | |
|---|--------|-----|------------|-----|---------|--|
| | | W | D | Н | | |
| _ | TRUDP3 | 435 | 565 | 700 | £589.05 | |

// NOTE: Fits both left & right sides of desk

FINISHES







MEETING TABLE

| | L | Dimensions | | |
|----------|------|------------|-----|---------|
| | W | D | Н | |
| TR1200MT | 1200 | 1200 | 750 | £585.00 |

BOARDROOM TABLE

| L | Dimensions | | |
|------|---------------|---------------|---------|
| W | D | Н | |
| 1800 | 1150 | 750 | £722.93 |
| 2400 | 1250 | 750 | £953.19 |
| | W 1800 | W D 1800 1150 | |

28 E&EO. All items are subject to VAT, where applicable.

REGENT BOOKCASES & CUPBOARDS










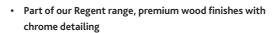






FINISHES





• Chrome glide feet for a stylish finish







FINISHES



- Part of our Regent range, premium wood finishes with chrome detailing
- A tall cupboard with split frosted glass doors in dark walnut and nova oak
- Chrome adjustable feet to avoid marking floors

| | Shelves | | Dimensions | | | KKP |
|-----------|---------|------|------------|------|-----|----------|
| | | W | D | Н | S | |
| TR1640GCP | 3 | 1005 | 404 | 1560 | 765 | £1168.00 |





ONE CABLE CANTILEVER WHITE



















600 RECTANGULAR DESK

OEP8060RECCBWH OEP1260RECCBWH OEP1460RECCBWH OEP1660RECCBWH OEP1860RECCBWH

| 800 RECTANGULAR DESK |
|----------------------|
|----------------------|

|) | | 1 | Dimensions | | |
|------|----------------|------|------------|-----|---------|
| | | W | D | Н | |
| 9.00 | OEP8080RECCBWH | 800 | 800 | 730 | £315.00 |
| 4.00 | OEP1280RECCBWH | 1200 | 800 | 730 | £361.00 |
| 6.00 | OEP1480RECCBWH | 1400 | 800 | 730 | £373.00 |
| 9.00 | OEP1680RECCBWH | 1600 | 800 | 730 | £394.00 |
| 9.00 | OEP1880RECCBWH | 1800 | 800 | 730 | £405.00 |
| | | | | | |

TOP FINISHES // FRAME FINISH

















WAVE DESK

| | | | Dimensions | | | RRP | |
|-------|------------|-----|------------|------|-----|----------------|---------|
| | | | W | D | Н | D ² | |
| OEP16 | 510WVLCBWH | L/H | 1600 | 1000 | 730 | 800 | £500.00 |
| OEP16 | 510WVRCBWH | R/H | 1600 | 1000 | 730 | 800 | £500.00 |

CRESCENT DESK

| | | Dimensions | | | | RRP |
|----------------|-----|------------|------|-----|----------------|---------|
| | | W | D | Н | D ² | |
| OEP1612CWSLCBW | L/H | 1600 | 1200 | 730 | 800 | £521.00 |
| OEP1612CWSRCBW | R/H | 1600 | 1200 | 730 | 800 | £521.00 |
| OEP1812CWSLCBW | L/H | 1800 | 1200 | 730 | 800 | £558.00 |
| OEP1812CWSRCBW | R/H | 1800 | 1200 | 730 | 800 | £558.00 |

- Cable management system including 2 integrated cable ports
- Modesty panel supplied as standard
- · Metal to metal fixings for strength
- Adjustable feet for levelling on uneven floors



ONE CABLE CANTILEVER SILVER















600 RECTANGULAR DESK

OEP8060RECCB

OEP1260RECCB

OEP1460RECCB OEP1660RECCB OEP1860RECCB

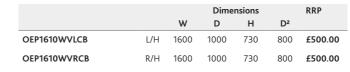




| - | |
|----------|----|
| The same | |
| | |
| | - |
| | |
| 4 | ,— |
| | |
| | |

| RRP | | Dimensions | | RRP | |
|---------|--------------|------------|-----|-----|---------|
| | | W | D | Н | |
| £309.00 | OEP8080RECCB | 800 | 800 | 730 | £315.00 |
| £354.00 | OEP1280RECCB | 1200 | 800 | 730 | £361.00 |
| £366.00 | OEP1480RECCB | 1400 | 800 | 730 | £373.00 |
| £389.00 | OEP1680RECCB | 1600 | 800 | 730 | £394.00 |
| £399.00 | OEP1880RECCB | 1800 | 800 | 730 | £405.00 |





CRESCENT DESK

| | | Dimensions | | | | RRP |
|---------------|-----|------------|------|-----|----------------|---------|
| | | W | D | Н | D ² | |
| OEP1612CWSLCB | L/H | 1600 | 1200 | 730 | 800 | £521.00 |
| OEP1612CWSRCB | R/H | 1600 | 1200 | 730 | 800 | £521.00 |
| OEP1812CWSLCB | L/H | 1800 | 1200 | 730 | 800 | £558.00 |
| OEP1812CWSRCB | R/H | 1800 | 1200 | 730 | 800 | £558.00 |
| | | | | | | |

- TOP FINISHES // FRAME FINISH









WH // SV

- Modesty panel supplied as standard
- · Metal to metal fixings for strength
- Adjustable feet for levelling on uneven floors

Cable management system including 2 integrated cable ports



ONE CANTILEVER PLUS SILVER



















600 RECTANGULAR DESK

| | Dimensions F | | RRP | | D | imensio | ns | RRP | |
|--------------|--------------|-----|-----|---------|--------------|---------|-----|-----|---------|
| | W | D | Н | | | W | D | Н | |
| OEV8060RECCB | 800 | 600 | 730 | £287.00 | OEV8080RECCB | 800 | 800 | 730 | £293.00 |
| OEV1260RECCB | 1200 | 600 | 730 | £324.00 | OEV1280RECCB | 1200 | 800 | 730 | £330.00 |
| OEV1460RECCB | 1400 | 600 | 730 | £334.00 | OEV1480RECCB | 1400 | 800 | 730 | £341.00 |
| OEV1660RECCB | 1600 | 600 | 730 | £345.00 | OEV1680RECCB | 1600 | 800 | 730 | £352.00 |
| OEV1860RECCB | 1800 | 600 | 730 | £365.00 | OEV1880RECCB | 1800 | 800 | 730 | £373.00 |
| | | | | | | | | | |

TOP FINISHES // FRAME FINISH











800 RECTANGULAR DESK






WAVE DESK

| | | | RRP | | | |
|--------------|-----|------|------|-----|----------------|---------|
| | | W | D | Н | D ² | |
| OEV1610WVLCL | L/H | 1600 | 1000 | 730 | 800 | £458.00 |
| OEV1610WVRCL | R/H | 1600 | 1000 | 730 | 800 | £458.00 |

CRESCENT DESK

| | | Dimensions | | | | RRP |
|---------------|-----|------------|------|-----|----------------|---------|
| | | W | D | Н | D ² | |
| OEV1612CWSLCB | L/H | 1600 | 1200 | 730 | 800 | £489.00 |
| OEV1612CWSRCB | R/H | 1600 | 1200 | 730 | 800 | £489.00 |
| OEV1812CWSLCB | L/H | 1800 | 1200 | 730 | 800 | £521.00 |
| OEV1812CWSRCB | R/H | 1800 | 1200 | 730 | 800 | £521.00 |
| | | | | | | |

- Modern workstations with square cable ports, colour-matched to the legs
- Modesty panel supplied as standard
- · Metal to metal fixings for strength
- Adjustable feet for levelling on uneven floors



ONE CANTILEVER PLUS WHITE



















600 RECTANGULAR DESK

| | C | imensio | ns | RRP | | С | Dimensions | | |
|----------------|------|---------|-----|---------|----------------|------|------------|-----|---------|
| | W | D | Н | | | W | D | Н | |
| OEV8060RECCBWH | 800 | 600 | 730 | £287.00 | OEV8080RECCBWH | 800 | 800 | 730 | £293.00 |
| OEV1260RECCBWH | 1200 | 600 | 730 | £324.00 | OEV1280RECCBWH | 1200 | 800 | 730 | £330.00 |
| OEV1460RECCBWH | 1400 | 600 | 730 | £334.00 | OEV1480RECCBWH | 1400 | 800 | 730 | £341.00 |
| OEV1660RECCBWH | 1600 | 600 | 730 | £345.00 | OEV1680RECCBWH | 1600 | 800 | 730 | £352.00 |
| OEV1860RECCBWH | 1800 | 600 | 730 | £365.00 | OEV1880RECCBWH | 1800 | 800 | 730 | £373.00 |

TOP FINISHES // FRAME FINISH











800 RECTANGULAR DESK













WAVE DESK

| | | | RRP | | | |
|----------------|-----|------|------|-----|----------------|---------|
| | | W | D | Н | D ² | |
| OEV1610WVLCLWH | L/H | 1600 | 1000 | 730 | 800 | £458.00 |
| OEV1610WVRCLWH | R/H | 1600 | 1000 | 730 | 800 | £458.00 |

CRESCENT DESK

| | | Dimensions | | | | RRP |
|----------------|-----|------------|------|-----|----------------|---------|
| | | W | D | Н | D ² | |
| OEV1612CWSLCBW | L/H | 1600 | 1200 | 730 | 800 | £489.00 |
| OEV1612CWSRCBW | R/H | 1600 | 1200 | 730 | 800 | £489.00 |
| OEV1812CWSLCBW | L/H | 1800 | 1200 | 730 | 800 | £521.00 |
| OEV1812CWSRCBW | R/H | 1800 | 1200 | 730 | 800 | £521.00 |

- Modern workstations with square cable ports, colour-matched to the legs
- Modesty panel supplied as standard
- · Metal to metal fixings for strength
- Adjustable feet for levelling on uneven floors



ONE CANTILEVER WHITE















1200



600 RECTANGULAR DESK

OSE8060RECCLWH

OSE1260RECCLWH

OSE1460RECCLWH

OSE1660RECCLWH

OSE1860RECCLWH

| ns | RRP | | | Dimensio | ons | RRP |
|-----|---------|----------------|------|----------|-----|------|
| Н | | | W | D | Н | |
| 730 | £178.00 | OSE8080RECCLWH | 800 | 800 | 730 | £189 |
| 730 | £241.00 | OSE1280RECCLWH | 1200 | 800 | 730 | £256 |
| 730 | £282.00 | OSE1480RECCLWH | 1400 | 800 | 730 | £299 |

800 RECTANGULAR DESK

| | | Dimensions | | |
|----------------|------|------------|-----|---------|
| | W | D | Н | |
| OSE8080RECCLWH | 800 | 800 | 730 | £189.00 |
| OSE1280RECCLWH | 1200 | 800 | 730 | £256.00 |
| OSE1480RECCLWH | 1400 | 800 | 730 | £299.00 |
| OSE1680RECCLWH | 1600 | 800 | 730 | £309.00 |
| OSE1880RECCLWH | 1800 | 800 | 730 | £341.00 |
| | | | | |

TOP FINISHES // FRAME FINISH

600 730 **£324.00**

730 **£293.00**


















WAVE DESK

| | | | RRP | | | |
|----------------|-----|------|------|-----|----------------|---------|
| | | W | D | Н | D ² | |
| OSE1610WVLCLWH | L/H | 1600 | 1000 | 730 | 800 | £373.00 |
| OSE1610WVRCLWH | R/H | 1600 | 1000 | 730 | 800 | £373.00 |

CRESCENT DESK

| | | | RRP | | | |
|----------------|-----|------|------|-----|----------------|---------|
| | | W | D | Н | D ² | |
| OSE1612CWSLCLW | L/H | 1600 | 1200 | 730 | 800 | £362.00 |
| OSE1612CWSRCLW | R/H | 1600 | 1200 | 730 | 800 | £362.00 |
| OSE1812CWSLCLW | L/H | 1800 | 1200 | 730 | 800 | £447.00 |
| OSE1812CWSRCLW | R/H | 1800 | 1200 | 730 | 800 | £447.00 |

- Modern cantilever leg desk with integrated cable ports
- Cable port colours match the legs
- Adjustable feet for levelling on uneven floors
- Modesty panels included



ONE CANTILEVER SILVER



























600 RECTANGULAR DESK

| | D | imensio | ns | RRP |
|--------------|------|---------|-----|---------|
| | W | D | Н | |
| OSE8060RECCL | 800 | 600 | 730 | £178.00 |
| OSE1260RECCL | 1200 | 600 | 730 | £241.00 |
| OSE1460RECCL | 1400 | 600 | 730 | £282.00 |
| OSE1660RECCL | 1600 | 600 | 730 | £293.00 |
| OSE1860RECCL | 1800 | 600 | 730 | £324.00 |

800 RECTANGULAR DESK

| | | Dimensions | | |
|--------------|------|------------|-----|---------|
| | W | D | Н | |
| OSE8080RECCL | 800 | 800 | 730 | £189.00 |
| OSE1280RECCL | 1200 | 800 | 730 | £256.00 |
| OSE1480RECCL | 1400 | 800 | 730 | £299.00 |
| OSE1680RECCL | 1600 | 800 | 730 | £309.00 |
| OSE1880RECCL | 1800 | 800 | 730 | £341.00 |
| | | | | |

WAVE DESK

| | | | RRP | | | |
|--------------|-----|------|------|-----|----------------|---------|
| | | W | D | Н | D ² | |
| OSE1610WVLCL | L/H | 1600 | 1000 | 730 | 800 | £373.00 |
| OSE1610WVRCL | R/H | 1600 | 1000 | 730 | 800 | £373.00 |

CRESCENT DESK

| | | | Dime | nsions | | RRP |
|---------------|-----|------|------|--------|----------------|---------|
| | | W | D | Н | D ² | |
| OSE1612CWSLCL | L/H | 1600 | 1200 | 730 | 800 | £362.00 |
| OSE1612CWSRCL | R/H | 1600 | 1200 | 730 | 800 | £362.00 |
| OSE1812CWSLCL | L/H | 1800 | 1200 | 730 | 800 | £447.00 |
| OSE1812CWSRCL | R/H | 1800 | 1200 | 730 | 800 | £447.00 |
| | | | | | | |

TOP FINISHES // FRAME FINISH













WH // SV

- Modern cantilever leg desk with integrated cable ports
- Cable port colours match the legs
- Adjustable feet for levelling on uneven floors
- Modesty panels included



ONE PANEL PLUS

























600 RECTANGULAR DESK

| | | Dimensio | ns | RRP | | D | imensio | ns | RRP |
|------------|------|----------|-----|---------|------------|------|---------|-----|---------|
| | W | D | Н | | | W | D | Н | |
| OPP8060PWH | 800 | 600 | 730 | £191.00 | OPP8080PWH | 800 | 800 | 730 | £199.00 |
| OPP1260PWH | 1200 | 600 | 730 | £241.00 | OPP1280PWH | 1200 | 800 | 730 | £256.00 |
| OPP1460PWH | 1400 | 600 | 730 | £282.00 | OPP1480PWH | 1400 | 800 | 730 | £299.00 |
| OPP1660PWH | 1600 | 600 | 730 | £293.00 | OPP1680PWH | 1600 | 800 | 730 | £309.00 |
| OPP1860PWH | 1800 | 600 | 730 | £324.00 | OPP1880PWH | 1800 | 800 | 730 | £341.00 |

WAVE DESK

| | | | Dime | nsions | | RRP |
|---------------|-----|------|------|--------|----------------|---------|
| | | W | D | Н | D ² | |
| OPP1610WVLPWH | L/H | 1600 | 1000 | 730 | 800 | £373.00 |
| OPP1610WVRPWH | R/H | 1600 | 1000 | 730 | 800 | £373.00 |

CRESCENT DESK

| 00 |
|----|
| 00 |
| 00 |
| 00 |
| |

TOP FINISHES // FRAME FINISH














800 RECTANGULAR DESK

- Contemporary panel desk with integrated cable ports
- · Metal to metal fixings for strength
- Adjustable feet for levelling on uneven floors
- Modesty panels included



ONE PANEL PLUS



DOOR FINISHES // FRAME FINISH











ONE PANEL PLUS PEDESTALS











2 DRAWER MOBILE PEDESTAL

| | | Dimensions | | RRP |
|--------|-----|------------|-----|---------|
| | W | D | Н | |
| TESMP2 | 404 | 500 | 595 | £190.00 |



3 DRAWER MOBILE PEDESTAL

| | L | imensio | 115 | KKP |
|--------|-----|---------|-----|---------|
| | W | D | Н | |
| TESMP3 | 404 | 500 | 595 | £190.00 |





| | | imensio | ns | RRP |
|---------|-----|---------|-----|---------|
| | W | D | Н | |
| TESUDP3 | 404 | 500 | 690 | £267.00 |



DESK HIGH PEDESTAL

| | D | imensio | ns | RRP |
|-------------|-----|---------|-----|---------|
| | W | D | Н | |
| TESDHP3 | 404 | 600 | 730 | £267.00 |
| TESDHP3/800 | 404 | 800 | 730 | £336.00 |









ONE PANEL

600 RECTANGULAR DESK

OPR8060P OPR1260P OPR1460P OPR1660P OPR1860P



















800 RECTANGULAR DESK

| ons | RRP | | | Dimensi | ons | RRP |
|-----|---------|----------|------|---------|-----|---------|
| Н | | | W | D | Н | |
| 730 | £191.00 | OPR8080P | 800 | 800 | 730 | £199.00 |
| 730 | £241.00 | OPR1280P | 1200 | 800 | 730 | £256.00 |
| 730 | £282.00 | OPR1480P | 1400 | 800 | 730 | £299.00 |
| 730 | £293.00 | OPR1680P | 1600 | 800 | 730 | £309.00 |
| 730 | £324.00 | OPR1880P | 1800 | 800 | 730 | £341.00 |
| | | | | | | |

WAVE DESK

| | | | Dime | nsions | | RRP |
|-------------|-----|------|------|--------|----------------|---------|
| | | W | D | Н | D ² | |
| OPR1610WVLP | L/H | 1600 | 1000 | 730 | 800 | £373.00 |
| OPR1610WVRP | R/H | 1600 | 1000 | 730 | 800 | £373.00 |

CRESCENT DESK

| | | | Dime | nsions | | RRP |
|--------------|-----|------|------|--------|----------------|---------|
| | | W | D | Н | D ² | |
| OPR1612CWSLP | L/H | 1600 | 1200 | 730 | 800 | £362.00 |
| OPR1612CWSRP | R/H | 1600 | 1200 | 730 | 800 | £362.00 |
| OPR1812CWSLP | L/R | 1800 | 1200 | 730 | 800 | £447.00 |
| OPR1812CWSRP | R/H | 1800 | 1200 | 730 | 800 | £447.00 |
| | | | | | | |

FINISHES











• Contemporary panel desk with integrated cable ports

- Metal to metal fixings for strength
- Adjustable feet for levelling on uneven floors
- Modesty panels included



START CANTILEVER























600 RECTANGULAR DESK

| | D | imensio | ns | RRP |
|--------------|------|---------|-----|---------|
| | W | D | Н | |
| OST8060RECCL | 800 | 600 | 730 | £171.00 |
| OST1260RECCL | 1200 | 600 | 730 | £209.00 |
| OST1460RECCL | 1400 | 600 | 730 | £241.00 |
| OST1660RECCL | 1600 | 600 | 730 | £251.00 |
| OST1860RECCL | 1800 | 600 | 730 | £277.00 |



| | | Dimensions | | |
|--------------|------|------------|-----|---------|
| | W | D | Н | |
| OST8080RECCL | 800 | 800 | 730 | £178.00 |
| OST1280RECCL | 1200 | 800 | 730 | £219.00 |
| OST1480RECCL | 1400 | 800 | 730 | £251.00 |
| OST1680RECCL | 1600 | 800 | 730 | £261.00 |
| OST1880RECCL | 1800 | 800 | 730 | £288.00 |
| | | | | |

WAVE DESK

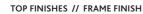
| | Dimensions | | | | RRP |
|--------------|------------|------|-----|-----|---------|
| | W | D | Н | D² | |
| OST1610WVLCL | 1600 | 1000 | 730 | 800 | £283.00 |
| OST1610WVRCL | 1600 | 1000 | 730 | 800 | £283.00 |



CRESCENT DESK

| | | Dimensions | | | |
|---------------|------|------------|-----|----------------|---------|
| | W | D | Н | D ² | |
| OST1612CWSLCL | 1600 | 1200 | 730 | 800 | £283.00 |
| OST1612CWSRCL | 1600 | 1200 | 730 | 800 | £283.00 |
| OST1812CWSLCL | 1800 | 1200 | 730 | 800 | £373.00 |
| OST1812CWSRCL | 1800 | 1200 | 730 | 800 | £373.00 |
| | | | | | |

- A cost-effective workstation range with white or silver cantilever legs and a range of wooden desktop finishes
 - Black cable ports supplied as standard
 - Adjustable feet for levelling on uneven floors
 - Modesty panels included



















START 18















SINGLE DESK + MODESTY PANELS

| SINGLE DESK | | | | |
|-------------|------|---------|-----|---------|
| | D | imensio | ns | RRP |
| | W | D | Н | |
| STB1274REC | 1228 | 746 | 725 | £140.00 |
| STB1574REC | 1532 | 746 | 725 | £150.00 |
| STB1774REC | 1786 | 746 | 725 | £171.00 |

| | Dimensions | | | RRP |
|--------------|------------|-----|-----|---------|
| | W | D | Н | |
| STB1274RECMD | 1228 | 746 | 725 | £203.00 |
| STB1574RECMD | 1532 | 746 | 725 | £214.00 |
| STB1774RECMD | 1786 | 746 | 725 | £235.00 |
| | | | | |





SINGLE DESK & 2 DRAWER PEDESTAL

| | Dimensions | | | RRP |
|--------------|------------|-----|-----|---------|
| | W | D | Н | |
| STB12RECDRW2 | 1228 | 746 | 725 | £256.00 |
| STB15RECDRW2 | 1532 | 746 | 725 | £309.00 |
| STB17RECDRW2 | 1786 | 746 | 725 | £309.00 |

| SINGLE DESK | & 3 DRAWER | PEDESTAL |
|-------------|------------|----------|

| | C | Dimensions | | | |
|--------------|------|------------|-----|---------|--|
| | W | D | Н | | |
| STB12RECDRW3 | 1228 | 746 | 725 | £256.00 | |
| STB15RECDRW3 | 1532 | 746 | 725 | £309.00 | |
| STB17RECDRW3 | 1786 | 746 | 725 | £309.00 | |





SINGLE DESK & 4 DRAWER PEDESTALS

| | Dimensions | | | RRP |
|--------------|------------|-----|-----|---------|
| | W | D | Н | |
| STB15RECDRW4 | 1532 | 746 | 725 | £405.00 |
| STB17RECDRW4 | 1786 | 746 | 725 | £426.00 |



| | Dimensions | | | RRP |
|--------------|------------|-----|-----|---------|
| | W | D | Н | |
| STB15RECDRW5 | 1532 | 746 | 725 | £405.00 |
| STB17RECDRW5 | 1786 | 746 | 725 | £426.00 |





SINGLE DESK & 6 DRAWER PEDESTALS

| | Dimensions | | | |
|--------------|------------|-----|-----|---------|
| | W | D | Н | |
| STB15RECDRW6 | 1532 | 746 | 725 | £405.00 |
| STB17RECDRW6 | 1786 | 746 | 725 | £426.00 |

CRESCENT DESK

| | | Dimensions | | | | RRP |
|-------------|-----|------------|------|-----|----------------|---------|
| | | W | D | Н | D ² | |
| STB1612CWSL | L/H | 1600 | 1200 | 725 | 800 | £251.00 |
| STB1612CWSR | R/H | 1600 | 1200 | 725 | 800 | £251.00 |





CRESCENT DESK + MODESTY PANELS

| | | Dimensions | | | | RRP |
|---------------|-----|------------|------|-----|----------------|---------|
| | | W | D | Н | D ² | |
| STB1612CWSLMD | L/H | 1600 | 1200 | 725 | 800 | £311.00 |
| STB1612CWSRMD | R/H | 1600 | 1200 | 725 | 800 | £311.00 |

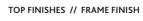
CRESCENT DESK & 2 DRAWER PEDESTAL

| | | Dimensions | | | RRP | |
|-----------------|-----|------------|------|-----|----------------|---------|
| | | W | D | Н | D ² | |
| STB1612CWSLDRW2 | L/H | 1600 | 1200 | 725 | 800 | £401.00 |
| STB1612CWSRDRW2 | R/H | 1600 | 1200 | 725 | 800 | £401.00 |



CRESCENT DESK & 3 DRAWER PEDESTAL

STB1612CWSLDRW3 STB1612CWSRDRW3











START 18 STORAGE









FINISHES







ble feet for levelling

e adjusted to your preference

| Shelves |
|---------|
| 1 |
| 2 |
| 3 |
| 4 |
| |
| |
| |



£123.00

£146.00

300 1236

300 1620 785 **£180.00** 756 300 2004 785 **£223.00**

CONTENTS

- Wooden Pedestals
- Wooden Filing
- Wooden Bookcases
- Wooden Cupboards

WOODEN PEDESTALS





















UNDER DESK PEDESTAL

| | Dimensions | | | RRP |
|---------|------------|-----|-----|---------|
| | W | D | Н | |
| TESUDP3 | 404 | 500 | 690 | £267.00 |



2 DRAWER MOBILE PEDESTAL

| | Dimensions | | | RRP |
|--------|------------|-----|-----|---------|
| | W | D | Н | |
| TESMP2 | 404 | 500 | 595 | £190.00 |



DESK HIGH PEDESTAL

| | Difficusions | | | KKF |
|-------------|--------------|-----|-----|---------|
| | W | D | Н | |
| TESDHP3 | 404 | 600 | 730 | £267.00 |
| TESDHP3/800 | 404 | 800 | 730 | £336.00 |



2 DRAWER FIXED PEDESTAL

| | Dimensions | | | RRP | |
|-------|------------|-----|-----|---------|--|
| | W | D | Н | | |
| TESH2 | 400 | 500 | 495 | £187.00 | |



3 DRAWER MOBILE PEDESTAL

| | Dimensions | | | RRP |
|--------|------------|-----|-----|---------|
| | W | D | Н | |
| TESMP3 | 404 | 500 | 595 | £190.00 |





3 DRAWER FIXED PEDESTAL

| | D | Dimensions | | | |
|-------|-----|------------|-----|---------|--|
| | W | D | Н | | |
| TESH3 | 400 | 500 | 495 | £187.00 | |

// NOTE: Does not support A4 or Foolscap filing















2 DRAWER FILING CABINET

| | 1 | Dimensions | | |
|--------|-----|------------|-----|---------|
| | W | D | Н | |
| TES2FC | 464 | 600 | 710 | £341.00 |



4 DRAWER FILING CABINET

| | Dimensions | | | RRP |
|--------|------------|-----|------|---------|
| | W | D | Н | |
| TES4FC | 464 | 600 | 1365 | £468.00 |



HEAVY DUTY SIDE FILER

| | | Dimensions | | |
|-----------|-----|------------|-----|---------|
| | W | D | Н | |
| TKDH800SF | 800 | 600 | 730 | £638.00 |









WOODEN BOOKCASES







FINISHES











- One piece MFC back panel
- Black adjustable feet for levelling

| The state of the s | Black adjustable ree | t for teveti | illig | | | | |
|--|----------------------|--------------|-------|-----|---------|-----|---------|
| | | | | | | | |
| THE RESIDENCE OF THE PARTY OF T | | Shelves | | | ensions | | RRP |
| THE RESIDENCE OF THE PERSON NAMED IN COLUMN TWO IS NOT THE PERSON NAMED IN COLUMN TWO IS NAMED IN COLUMN | | | W | D | Н | S | |
| | TES745 | 1 | 800 | 450 | 730 | 368 | £177.00 |
| | TES1045 | 2 | 800 | 450 | 100 | 638 | £250.00 |
| THE RESIDENCE OF THE PARTY OF T | TES1245 | 3 | 800 | 450 | 1200 | 628 | £283.00 |
| | TES1845 | 4 | 800 | 450 | 1800 | 920 | £341.00 |
| | TES2045 | 4 | 800 | 450 | 2000 | 976 | £430.00 |
| | | | | | | | |

WOODEN CUPBOARDS



FINISHES











• Lockable doors with silver handles





CONTENTS

Steel Filing

Steel Pedestals

Steel Cupboards

Steel Tambours

FILING CABINETS














STEEL PEDESTAL





| | | Dimensions | | | |
|---------|-----|------------|-----|---------|--|
| | W | D | Н | | |
| TKUSMP3 | 380 | 470 | 615 | £258.00 | |



SLIMLINE MOBILE PEDESTAL

| | | imensio | ns | RRP | | |
|----------|-----|---------|-----|---------|--|--|
| | W | D | Н | | | |
| TKUSSMP3 | 300 | 470 | 615 | £258.00 | | |

• Pen tray included with this model

FINISHES









FINISHES // TOP FINISHES











TCS2FC TCS3FC

TCS4FC





TCS-FIL-TOP - Wooden top. Sold individually





CUPBOARDS









TAMBOURS














FINISHES // TOP FINISHES

















- Square lockable handles
- Can incorporate a mix of flat shelves and suspension frames
- Not fireproof

| | | Not fireproof | | | |
|---|---|----------------------------------|----------------|---------|-----------|
| | | | Shelves | | Dimensio |
| | | | | W | D |
| | | TCSDDC1000 | 2 | 920 | 420 |
| | | TCSDDC1790 | 4 | 920 | 420 |
| | | TCSDDC1950 | 4 | 920 | 420 |
| | | TCS-SHELF-BK - Dual purpose cupl | board shelf. S | old ind | ividually |
| | | TCS-CUP-TOP - Wooden top. Sold | individually | | |
| | | | | | |
| D | | | | | |
| | 0 | | | | |
| | | | | | |
| | | | | | |
| | | 0 | TCS-SHI | ELF-BK | |
| | | | | | |
| | | | | | |
| | | | | | |
| | | | | | |



1000 **£258.00**

1790 **£356.00**

£26.00

£46.00

420 1950 **£418.00**



FINISHES // TOP FINISHES



















- Lockable side-opening shutter door
- Can incorporate a mix of flat shelves and suspension frames









CONTENTS

- **72** Divide Screens
- 74 Mobile Screens
- **76** Contempo Screens
- 77 Elco Screens
- **78** Toolrail Screens
- **79** Panel Screens
- 80 Screen Accessories
- 81 Screen Finish Guide
- **82** Magnum Screens



DIVIDE TYPE 1 SCREEN - SINGLE TOOLRAIL





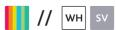


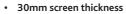


FABRIC FINISH // FRAME FINISH









- · Robust aluminium extruded frame
- Fully upholstered in fire retardant fabric
- Straight top screen profile
- Integral linking strip
- Superior build quality
- · Lightweight construction

| | Dime | nsions | RRP | | Dimensions | | RRP |
|-----------------|------|--------|---------|-----------------|------------|------|---------|
| | W | Н | | | W | Н | |
| TKFST1Z0810UNB1 | 800 | 1091 | £326.00 | TKFST1Z0815UNB1 | 800 | 1500 | £351.00 |
| TKFST1Z1010UNB1 | 1000 | 1091 | £376.00 | TKFST1Z1015UNB1 | 1000 | 1500 | £401.00 |
| TKFST1Z1210UNB1 | 1200 | 1091 | £376.00 | TKFST1Z1215UNB1 | 1200 | 1500 | £401.00 |
| TKFST1Z1410UNB1 | 1400 | 1091 | £401.00 | TKFST1Z1415UNB1 | 1400 | 1500 | £426.00 |
| TKFST1Z1610UNB1 | 1600 | 1091 | £401.00 | TKFST1Z1615UNB1 | 1600 | 1500 | £426.00 |
| TKFST1Z1810UNB1 | 1800 | 1091 | £426.00 | TKFST1Z1815UNB1 | 1800 | 1500 | £476.00 |
| TKFST1Z0812UNB1 | 800 | 1200 | £326.00 | TKFST1Z0818UNB1 | 800 | 1800 | £401.00 |
| TKFST1Z1012UNB1 | 1000 | 1200 | £376.00 | TKFST1Z1018UNB1 | 1000 | 1800 | £426.00 |
| TKFST1Z1212UNB1 | 1200 | 1200 | £376.00 | TKFST1Z1218UNB1 | 1200 | 1800 | £426.00 |
| TKFST1Z1412UNB1 | 1400 | 1200 | £401.00 | TKFST1Z1418UNB1 | 1400 | 1800 | £451.00 |
| TKFST1Z1612UNB1 | 1600 | 1200 | £401.00 | TKFST1Z1618UNB1 | 1600 | 1800 | £451.00 |
| TKFST1Z1812UNB1 | 1800 | 1200 | £451.00 | | | | |

TKFST2ZDFOOT - Delta foot (each) £31.00



FABRIC FINISH // FRAME FINISH



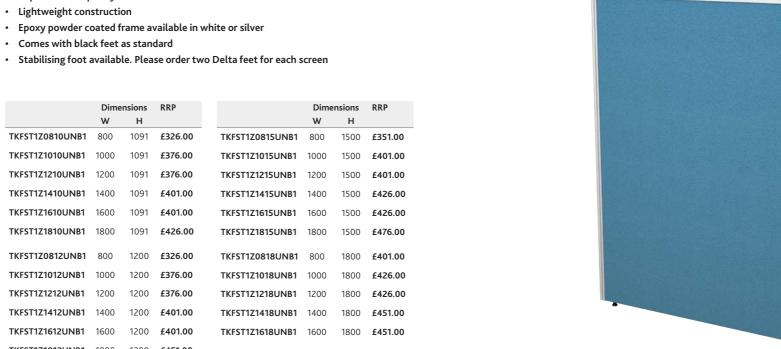






- · Robust aluminium extruded frame
- Fully upholstered in fire retardant fabric
- Straight top screen profile
- Integral linking strip
- Superior build quality
- · Lightweight construction
- Stabilising foot available. Please order two Delta feet for each screen
- Epoxy powder coated frame available in white or silver
- See page 78 for brackets

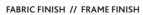
| | Dime | nsions | RRP |
|----------------------------------|------|--------|---------|
| | W | Н | |
| TKFST2Z0810UNB1 | 800 | 1091 | £341.00 |
| TKFST2Z1010UNB1 | 1000 | 1091 | £391.00 |
| TKFST2Z1210UNB1 | 1200 | 1091 | £391.00 |
| TKFST2Z1410UNB1 | 1400 | 1091 | £441.00 |
| TKFST2Z1610UNB1 | 1600 | 1091 | £441.00 |
| TKFST2Z1810UNB1 | 1800 | 1091 | £461.00 |
| | | | |
| TKFST2ZDFOOT - Delta foot (each) | | | £31.00 |
| | | | |
| | | | |



MOBILE SCREENS















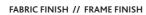
TYPE 1 - SINGLE TOOLRAIL

| | Dime | nsions | RRP |
|-----------------|------|--------|---------|
| | W | Н | |
| TKT1SKT0815UNB1 | 800 | 1500 | £526.00 |
| TKT1SKT1015UNB1 | 1000 | 1500 | £601.00 |
| TKT1SKT0818UNB1 | 800 | 1800 | £541.00 |
| TKT1SKT1018UNB1 | 1000 | 1800 | £626.00 |

TYPE 2 - TRIPLE TOOLRAIL

| | Dime | Dimensions | |
|-----------------|------|------------|---------|
| | W | Н | |
| TKT2SKT0815UNB1 | 800 | 1500 | £541.00 |
| TKT2SKT1015UNB1 | 1000 | 1500 | £601.00 |
| TKT2SKT0818UNB1 | 800 | 1800 | £556.00 |
| TKT2SKT1018UNB1 | 1000 | 1800 | £641.00 |
| | | | |













TYPE 3 - HALF GLAZED

| | Dimensions | | RRP |
|-----------------|------------|------|---------|
| | W | Н | |
| TKT3SKT0815UNB1 | 800 | 1500 | £601.00 |
| TKT3SKT1015UNB1 | 1000 | 1500 | £626.00 |
| TKT3SKT0818UNB1 | 800 | 1800 | £626.00 |
| TKT3SKT1018UNB1 | 1000 | 1800 | £651.00 |

TYPE 4 - FULLY GLAZED

| RRP | | Dim | ensions | RRP |
|--------|-----------------|------|---------|---------|
| | | W | Н | |
| 601.00 | TKT4SKT0815UNB1 | 800 | 1500 | £651.00 |
| 626.00 | TKT4SKT1015UNB1 | 1000 | 1500 | £676.00 |
| 626.00 | TKT4SKT0818UNB1 | 800 | 1800 | £676.00 |
| 651.00 | TKT4SKT1018UNB1 | 1000 | 1800 | £701.00 |
| | | | | |

CONTEMPO SCREENS

5YR COMPONENT GUARANTEE

ELCO SCREENS





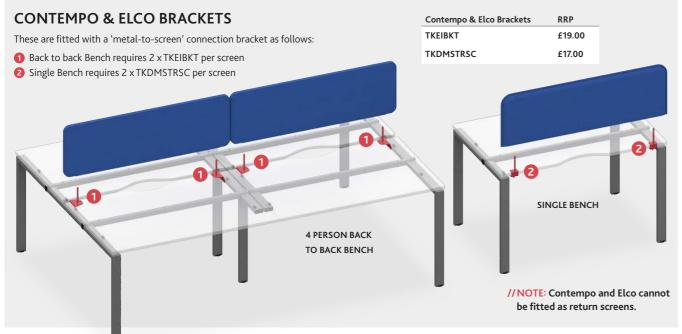


TYPE 1 TYPE 3

| | Dimensions | | RRP | | |
|----------------|------------|-----|---------|---|-----|
| | W | Н | | | |
| TKT1COSY12UNB3 | 1200 | 380 | £221.00 | 1 | ГКТ |
| TKT1COSY14UNB3 | 1400 | 380 | £241.00 | 1 | ГКТ |
| TKT1COSY16UNB3 | 1600 | 380 | £261.00 | 1 | ГКТ |

| | Dime | Dimensions | |
|----------------|------|------------|---------|
| | W | Н | |
| TKT3COSY12UNB3 | 1200 | 380 | £221.00 |
| TKT3COSY14UNB3 | 1400 | 380 | £241.00 |
| TKT3COSY16UNB3 | 1600 | 380 | £261.00 |







ARC



| | Dimensions | | RRP |
|----------------|------------|-----|---------|
| | W | Н | |
| TKDMSECA12UNB1 | 1200 | 380 | £141.00 |
| TKDMSECA14UNB1 | 1400 | 380 | £151.00 |
| TKDMSECA16UNB1 | 1600 | 380 | £171.00 |
| | | | |




- Defines the working zone on bench and desk systems
- Allows privacy; increasing productivity
- 25mm screen thickness
- Fully upholstered screen with matching fabric trim
- Fully upholstered in fire retardant fabric
- Accessory hanging facility available, see page 80
- Radiused on all four corners
- Superior build quality
- Grip is simple and fast to reposition no bracket needed // NOTE: Only fits 25mm desktops

GRIP

| | Dime | ensions | RRP |
|-----------------|------|---------|---------|
| | W | Н | |
| TKDMSECGR60UNB1 | 600 | 352 | £201.00 |








TOOLRAIL SCREENS



PANEL SCREENS







TYPE 2 TOOLBAR

| | Dimensions | | RRP |
|---------------|------------|-----|---------|
| | W | Н | |
| TKDMSTR12UNB1 | 1200 | 380 | £224.00 |
| TKDMSTR14UNB1 | 1400 | 380 | £235.00 |
| TKDMSTR16UNB1 | 1600 | 380 | £245.00 |
| | | | |

TYPE 2 RETURN TOOLBAR

| | Dillie | Difficitations | |
|----------------|--------|----------------|---------|
| | W | Н | |
| TKDMSTR80RUNB1 | 785 | 350 | £121.00 |





TYPE 3 HALF GLAZED

| | Dimensions | | RRP |
|---------------|------------|-----|---------|
| | W | Н | |
| TKDMSHG12UNB1 | 1200 | 380 | £201.00 |
| TKDMSHG14UNB1 | 1400 | 380 | £221.00 |
| TKDMSHG16UNB1 | 1600 | 380 | £241.00 |

TYPE 3 RETURN HALF GLAZED

| | Dimensions | | RRP | |
|----------------|------------|-----|---------|---|
| | W | Н | | |
| TKDMSHG80RUNB1 | 785 | 350 | £171.00 | _ |

TOOLRAIL & PANEL BRACKETS These are fitted with 'metal-to-metal' connection brackets as follows: 6 Mid run return screens requires 1 x TKDMSRETSCB, which includes 1 x TKDMSRETSC to clamp the leading edge of the screen and 3 Back to back Bench requires 2 x TCBFESB per starter 1 x TKSLINKKIT to join the return screen to the spine screens 4 Back to back Bench requires 1 x TCBFISB per extension 7 End of run return screens requires 1 x TKDMSRETEORSCB, which (i.e. 4 Position back to back requires 2 x TCBFESB & 1 x TCBFISB) includes 1 x TKDMSRETEORSC and 1 x TKSLINKKIT **5** Single Bench requires 2 x TKDMSTRSC per screen Toolrail & Panel can be fitted as return screens on Bench. Each return screen requires brackets as follows: SINGLE BENCH RRP £20.00 4 PERSON BACK TCBFISB £25.00 TKDMSTRSC £17.00 TKDMSRETSCB £31.00 TKDMSRETEORSCB £31.00




TYPE 5 WAVE

| | Dime | nsions | RRP |
|--------------|------|--------|---------|
| | W | Н | |
| TKDMSW12UNB1 | 1200 | 380 | £121.00 |
| TKDMSW14UNB1 | 1400 | 380 | £141.00 |
| TKDMSW16UNB1 | 1600 | 380 | £161.00 |

TYPE 5 RETURN WAVE

| Dimensions | | KKP | |
|------------|-----|---------|--|
| W | Н | | |
| 785 | 350 | £101.00 | |
| | W | W H | |





TYPE 6 ARC

| | Dimensions | | RRP |
|--------------|------------|-----|---------|
| | W | Н | |
| TKDMSA12UNB1 | 1200 | 380 | £121.00 |
| TKDMSA14UNB1 | 1400 | 380 | £141.00 |
| TKDMSA16UNB1 | 1600 | 380 | £161.00 |

TYPE 6 RETURN ARC

| | Dimensions | | RRP |
|---------------|------------|-----|---------|
| | W | Н | |
| TKDMSA80RUNB1 | 785 | 350 | £101.00 |





TYPE 7 STRAIGHT PVC TOP

| | Dime | Dimensions | |
|------------|------|------------|---------|
| | W | Н | |
| TKDMSP12B1 | 1200 | 380 | £139.00 |
| TKDMSP14B1 | 1400 | 380 | £139.00 |
| TKDMSP16B1 | 1600 | 380 | £150.00 |
| | | | |

TYPE 7 RETURN STRAIGHT PVC TOP

| | Dime | nsions | RRP |
|---------------|------|--------|---------|
| | W | Н | |
| TKDMSP80RUNB1 | 785 | 350 | £101.00 |

FABRIC FINISH // FRAME FINISH







SCREEN ACCESSORIES



ELCO ACCESSORY RAIL

| | Dim | RRP | |
|-------------|------------|---------------------|--------|
| | Rail Width | To Fit Screen Width | |
| TKDMSTR08AR | 600 | 800 | £24.00 |
| TKDMSTR10AR | 800 | 1000 | £26.00 |
| TKDMSTR12AR | 1000 | 1200 | £29.00 |
| TKDMSTR14AR | 1200 | 1400 | £31.00 |
| TKDMSTR16AR | 1400 | 1600 | £36.00 |

- Handy accessory rail simply slots over the top of the straight screen, allowing screen accessories to be utilised
- Available in 6 different widths to suit varying screen sizes
- Epoxy powder coated to match desk frames

// NOTE: Sizes are to suit screen size - actual lengths are 200mm shorter

FINISHES











ELCO & TOOLRAIL ACCESSORIES

| | Description | RRP | |
|-------------|----------------|--------|--|
| TKDMSTRPTA4 | A4 Letter Tray | £28.00 | |
| TKDMSTRPEN | Pencil Pot | £23.00 | |
| TKDMSTRTP | Trinket Pot | £23.00 | |
| TKDMSTRPH | Phone Holder | £23.00 | |

FINISHES WH SV

- A unique set of screen hung accessories to provide personal storage above the desk
- All accessories can be hung from the Elco accessory rail and toolrail screens
- The phone holder holds most smart phones
- The pencil and trinket pots help tidy worksurfaces by lifting personal effects off the desktop
- Available in white and silver finish

SCREEN FINISH GUIDE

Here you will find a fabric band and perspex guide, created to help you choose which screen fabrics or perspex you need. We've split this out by screen type to make it clear when selecting your finish.

Should you need any more information on screen finishes and their application, please give us a call.

TOOLRAIL / PANEL / DIVIDE / MOBILE SCREENS

| Screen Fabric Bands | | | | |
|---------------------|----------|----------------|---------------------------|--|
| Band 1 | Band 2 | Band 3 | Band 4 | |
| Cara | Lucia | Gravity | 24/7 Flax | |
| | L2 | Advantage | 24/7+ | |
| | Racer | Manhattan | Main Line Flax | |
| | Phoenix | Canopy | Hi-Tech | |
| | Era | Sprint | Synergy | |
| | Castillo | Xtreme | Hemp | |
| | Citadel | Chateau | Landscape Synergy | |
| | Sonus | X2 | Silk | |
| | Rivet | Velocity | Intervene Plain & Texture | |
| | Lucia CS | Nexus | Blazer | |
| | | Blazer Lite | Aquarius | |
| | | Urban | Track | |
| | | Synergy 170 | Oxygen | |
| | | Main Line Plus | Halcyon - Linden | |
| | | Aspect | Halcyon - Cedar | |
| | | Patina | Halcyon - Poplar | |

ELCO SCREENS

| Screen Fabric Bands | | | | | |
|---------------------|----------|-------------|--------|--|--|
| Band 1 | Band 2 | Band 3 | Band 4 | | |
| Cara | Lucia | Nexus | - | | |
| | L2 | Blazer Lite | | | |
| | Racer | Synergy 170 | | | |
| | Era | | | | |
| | Castillo | | | | |
| | Sonus | | | | |
| | Lucia CS | | | | |

CONTEMPO SCREENS

| Screen Fabric Bands | | | | | |
|---------------------|--------|-------------|--------|--|--|
| Band 1 | Band 2 | Band 3 | Band 4 | | |
| _ | _ | Blazer Lite | _ | | |

PERSPEX SELECTION

| Colour | Toolrail | Divide | Mobile |
|-----------------|----------|--------|--------|
| Aurora Violet | • | • | • |
| Perfect Plum | • | • | • |
| Acid Green | • | • | _ |
| Chilli Red | • | • | • |
| Mandarin Orange | • | • | • |
| Lime Zest | • | • | • |
| Glacier Green | • | • | • |
| Electric Blue | • | • | • |
| Polar White | • | • | • |
| Slate Grey | • | • | • |
| Opal (drywipe) | _ | _ | • |

//NOTE: For whiteboard use, please select the Opal perspex as this is the only dry wipe finish

MAGNUM SCREENS







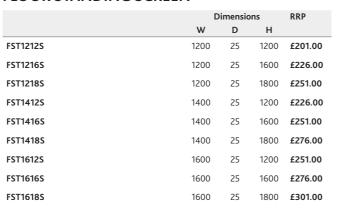






- Made from fire retardant materials
- Feet included










400 **£91.00** 400 **£106.00** 400 **£111.00** 400 **£121.00**

STRAIGHT SCREEN

| | Di | mensio | ns | RRP | | | Dimen | sions |
|----------|------|--------|-----|---------|----------|------|-------|---------|
| | W | D | Н | | | W | D | Н |
| DMS1200S | 1200 | 25 | 400 | £91.00 | DMS1200W | 1200 | 25 | 200 - 4 |
| DMS1400S | 1400 | 25 | 400 | £106.00 | DMS1400W | 1400 | 25 | 200 - 4 |
| DMS1600S | 1600 | 25 | 400 | £111.00 | DMS1600W | 1600 | 25 | 200 - 4 |
| DMS1800S | 1800 | 25 | 400 | £121.00 | DMS1800W | 1800 | 25 | 200 - 4 |
| | | | | | | | | |

WAVE SCREEN

- Strong and durable construction
- · Made from fire retardant materials
- · G-clamp brackets included





CONFERENCE CONFERENCE

CONTENTS

- 86 Plateau
- 88 Tilting Tables
- 90 Union Folding Tables
- 92 One Tables
- 93 Contract Tables
- 94 Start 18 Multipurpose Tables
- 96 Summit
- **97** Coffee Tables

PLATEAU







ROUND MEETING TABLE

| Dimensions | | | RRP |
|------------|-----------|-----|---|
| W | D | Н | |
| 1200 | 1200 | 740 | £705.00 |
| 1400 | 1400 | 740 | £750.00 |
| | W 1200 | W D | W D H 1200 1200 740 |



SQUARE MEETING TABLE

| | Dimensions | | | RRP |
|-----------|------------|------|-----|---------|
| | W | D | Н | |
| ZPLA1414S | 1400 | 1400 | 740 | £923.00 |
| ZPLA1616S | 1600 | 1600 | 740 | £981.00 |



RECTANGULAR MEETING TABLE

| | Dimensions | | | RRP |
|-----------|------------|------|-----|----------|
| | W | D | Н | |
| ZPLA1680R | 1600 | 800 | 740 | £854.00 |
| ZPLA1890R | 1800 | 900 | 740 | £893.00 |
| ZPLA2010R | 2000 | 1000 | 740 | £938.00 |
| ZPLA2210R | 2200 | 1000 | 740 | £957.00 |
| ZPLA2412R | 2400 | 1200 | 740 | £1055.00 |
| ZPLA2814R | 2800 | 1400 | 740 | £1509.00 |
| | | | | |



BARREL MEETING TABLE

| Dimensions | | | RRP |
|------------|---------------|---------------|---|
| W | D | Н | |
| 2000 | 1000 | 740 | £952.00 |
| 2400 | 1200 | 740 | £1069.00 |
| | W 2000 | W D 2000 1000 | W D H 2000 1000 740 |



LOW STOOL

| | | | Dimensions | | | |
|--------------|------------|-----|------------|-----|---------|--|
| | | W | D | Н | | |
| SPS-LSTL | Plain top | 375 | 375 | 500 | £390.00 | |
| SPS-LSTL-BTN | Button Top | 375 | 375 | 500 | £399.00 | |



BENCH

| | | Dimensions | | | RRP |
|------------|------------|------------|-----|-----|---------|
| | | W | D | Н | |
| SP-SPS-BEN | Plain top | 1180 | 375 | 500 | £663.00 |
| SP-BEN-BTN | Button top | 1180 | 375 | 500 | £699.00 |

TOP FINISHES // FRAME FINISH














FABRIC FINISH



TILTING TABLES









D-END

| | Dimensions | | | RRP |
|-------------|------------|-----|-----|---------|
| | W | D | Н | |
| OTT1470DEND | 1400 | 700 | 720 | £556.00 |
| OTT1680DEND | 1600 | 800 | 720 | £566.00 |

TRAPEZOIDAL

| | Dimensions | | | KKP |
|-------------|------------|-----|-----|---------|
| | W | D | Н | |
| OTT1470TRAP | 1400 | 600 | 720 | £556.00 |
| OTT1680TRAP | 1600 | 700 | 720 | £566.00 |



| | Dimensions | | | RRP |
|---------|------------|-----|-----|---------|
| | W | D | Н | |
| OTT1270 | 1200 | 700 | 720 | £546.00 |
| OTT1280 | 1200 | 800 | 720 | £548.00 |
| OTT1470 | 1400 | 700 | 720 | £556.00 |
| OTT1480 | 1400 | 800 | 720 | £558.00 |
| OTT1670 | 1600 | 700 | 720 | £566.00 |
| OTT1680 | 1600 | 800 | 720 | £569.00 |
| OTT1880 | 1800 | 800 | 720 | £580.00 |
| | | | | |

- A mobile table with a top that can be released and tilted $90\,$ degrees for easy storage
- Available with a white or silver frame
- · Can be stacked or nested
- Ideal for multi-functional rooms where space is a premium
- Lockable castors

STOCKED TOP FINISHES // FRAME FINISH















ECONOMY D-END

| | Dimensions | | | RRP |
|--------------|------------|-----|-----|---------|
| | W | D | Н | |
| OETT1470DEND | 1400 | 700 | 720 | £326.00 |
| OETT1680DEND | 1600 | 800 | 720 | £351.00 |



ECONOMY TRAPEZOIDAL

| | Dimensions | | | RRP |
|--------------|------------|-----|-----|---------|
| | W | D | Н | |
| OETT1680TRAP | 1600 | 800 | 720 | £351.00 |

• Only order with 800 depth Rectangular



ECONOMY RECTANGULAR

| | Dimensions | | | RRP |
|----------|------------|-----|-----|---------|
| | W | D | Н | |
| OETT1270 | 1200 | 700 | 720 | £301.00 |
| OETT1280 | 1200 | 800 | 720 | £301.00 |
| OETT1470 | 1400 | 700 | 720 | £326.00 |
| OETT1480 | 1400 | 800 | 720 | £326.00 |
| OETT1670 | 1600 | 700 | 720 | £351.00 |
| OETT1680 | 1600 | 800 | 720 | £351.00 |
| | | | | |

















UNION FOLDING TABLES












• Fold flat legs for easy storage

- Chrome and silver leg options
- Ideal for multifunctional rooms where space is a premium

| REC | ΓΑΝ | GU | LAR |
|-----|-----|----|-----|
|-----|-----|----|-----|

| | Dimensions | | | RRP |
|----------|------------|-----|-----|---------|
| | W | D | Н | |
| OUFT1270 | 1200 | 700 | 725 | £341.00 |
| OUFT1280 | 1200 | 800 | 725 | £341.00 |
| OUFT1470 | 1400 | 700 | 725 | £361.00 |
| OUFT1670 | 1600 | 700 | 725 | £371.00 |
| OUFT1680 | 1600 | 800 | 725 | £371.00 |



| | Dimensions | | | RRP |
|--------------|------------|-----|-----|---------|
| | W | D | Н | |
| OUFT1680TRAP | 1600 | 800 | 725 | £371.00 |

OUFT1680DEND 725 **£351.00** STOCKED TOP FINISHES // FRAME FINISH















MADE TO ORDER TOP FINISHES









ONE TABLE



RECTANGULAR

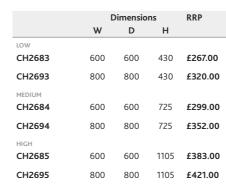
| | D | Dimensions | | |
|-----------|------|------------|-----|---------|
| | W | D | Н | |
| OFPMT1280 | 1200 | 800 | 730 | £209.80 |
| OFPMT1480 | 1400 | 800 | 730 | £236.00 |
| OFPMT1680 | 1600 | 800 | 730 | £262.00 |
| OFPMT1880 | 1800 | 800 | 730 | £277.00 |
| | | | | |



1200 1200 730 **£221.00**



CONTRACT TABLES







BOARDROOM TABLE 1800

| | Dimensions | | | KKP |
|-----------|------------|------|-----|---------|
| | W | D | Н | |
| OFPBD1800 | 1800 | 1200 | 730 | £251.00 |

STOCKED FINISHES // FRAME FINISH













| | 1 | Dimensions | | |
|-----------|------|------------|-----|---------|
| | W | D | Н | |
| OFPBD2400 | 2400 | 1200 | 730 | £326.00 |

MADE TO ORDER FINISHES





CIRCULAR

OFPCMT10D OFPCMT12D



ROUND MEETING TABLE

| | Dimensions | | | RRP |
|----------|------------|------|-----|---------|
| | W | D | Н | |
| TES1100D | 1100 | 1100 | 730 | £251.00 |



D-END MEETING TABLE

| | | RRP | | |
|----------|------|------|-----|---------|
| | W | D | Н | |
| TK1810DE | 1800 | 1000 | 730 | £532.00 |
| TK2412DE | 2400 | 1200 | 730 | £638.00 |

FINISHES













CONTRACT BLOCK SEMI

| | | Dimensions | | |
|--------|------|------------|-----|---------|
| | W | D | Н | |
| CH2697 | 1000 | 1000 | 725 | £336.00 |

CONTRACT BLOCK SQUARE

| | | | Dimensions | | | | |
|---|--------|------|------------|-----|---------|--|--|
| | | W | D | Н | | | |
| 0 | CH2696 | 1000 | 1000 | 725 | £309.00 | | |

STOCKED TOP FINISHES // FRAME FINISHES

MADE TO ORDER TOP FINISH



START 18 MULTIPURPOSE











- A range of tables in three different shapes to enable you to make the best use of your space
- Flatpack frame construction
- Ideal for constructing meeting or boardroom tables of different shapes

RECTANGULAR DESK

| | Dimensions | | | KKP |
|-------------|------------|-----|-----|---------|
| | W | D | Н | |
| OMPT1280REC | 1200 | 800 | 730 | £129.00 |
| OMPT1680REC | 1600 | 800 | 730 | £139.00 |
| OMPT1880REC | 1800 | 800 | 730 | £145.00 |
| | | | | |

TRAPEZOIDAL DESK

| | Dimensions | | | KKP |
|--------------|------------|-----|-----|---------|
| | W | D | Н | |
| OMPT1680TRAP | 1600 | 692 | 730 | £245.00 |

SEMI-CIRCULAR DESK

| | Dimensions | | | RRP |
|--------------|------------|-----|-----|---------|
| | W | D | Н | |
| OMPT1680SEMI | 1600 | 800 | 730 | £245.00 |

STOCKED TOP FINISHES // FRAME FINISH



















SUMMIT





COFFEE TABLES







RECTANGULAR DESK

| | Dimensions | | | RRP |
|-------------|------------|-----|-----|---------|
| | W | D | Н | |
| TSMT1680REC | 1600 | 800 | 730 | £305.24 |

SEMI-CIRCULAR DESK

| | | Dimensions | | |
|------------|------|------------|-----|---------|
| | W | D | Н | |
| TSMT80DSEM | 1600 | 800 | 730 | £332.01 |

STOCKED TOP FINISHES // FRAME FINISH













TRIPOD

| | D | Dimensions | | |
|--------|-----|------------|-----|---------|
| | W | D | Н | |
| CH2670 | 500 | 500 | 410 | £113.00 |
| CH2671 | 500 | 500 | 455 | £123.00 |
| CH2672 | 750 | 750 | 520 | £182.00 |

TOP FINISH





LOW ASTRAL

| | E | Dimensions | | |
|--------|-----|------------|-----|---------|
| | W | D | Н | |
| CH2677 | 600 | 600 | 420 | £198.00 |

TOP FINISHES // FRAME FINISH









• FR: Low

· Material: Wood veneer or high gloss lacquer





RECTANGULAR ICEBERG

| | D | Dimensions | | |
|--------|------|------------|-----|---------|
| | W | D | Н | |
| OF0302 | 1220 | 635 | 460 | £381.00 |

TOP FINISH // FRAME FINISH







SQUARE ICEBERG

| | | Dimensions | | | RRP | |
|--------|-----|------------|-----|---------|-----|--|
| | W | D | Н | | | |
| OF0303 | 635 | 635 | 460 | £261.00 | | |

TOP FINISH // FRAME FINISH











CONTENTS

102 Modular Reception

104 Reception



MODULAR RECEPTION











STRAIGHT DESK

| Dimensions | | | RRP |
|------------|-------------|----------------------------|--|
| W | D | Н | |
| 800 | 800 | 742 | £261.00 |
| 1200 | 800 | 742 | £321.00 |
| 1600 | 800 | 742 | £361.00 |
| | 800 1200 | W D 800 800 1200 800 | W D H 800 800 742 1200 800 742 |

CORNER DESK

| | Dimensions | | | RRP |
|-------|------------|-----|-----|---------|
| | W | D | Н | |
| RCMCB | 800 | 800 | 742 | £326.00 |
| | | | | |
| | | | | |

STRAIGHT TOP

| | Dimensions | | | RRP |
|------------|------------|-----|-----|---------|
| | W | D | Н | |
| RCM800SHU | 800 | 315 | 400 | £166.00 |
| RCM1200SHU | 1200 | 315 | 400 | £176.00 |
| RCM1600SHU | 1600 | 315 | 400 | £226.00 |

| CORNER TOP | CC | RN | IER | TOP |
|------------|----|----|-----|-----|
|------------|----|----|-----|-----|

| | Dimensio | | RRP |
|-----|----------|-----|---------|
| W | D | Н | |
| 800 | 800 | 400 | £231.00 |
| | | | |
| | | | |

- Combine base units and optional counter tops to create your ideal solution
- 25mm top thickness
- Reception units are offered in 6 wood finishes to compliment your office

FINISHE














RECEPTION









UNIT

| | Dimensions | | | RRP |
|---------|------------|-----|-----|---------|
| | W | D | Н | |
| RCA1400 | 1400 | 800 | 740 | £558.00 |
| RCA1600 | 1600 | 800 | 740 | £611.00 |

UNIT WITH EXTENSION

| | Dimensions | | | RRP |
|-----------|------------|-----|-----|---------|
| | W | D | Н | |
| RCA1400EX | 2400 | 800 | 740 | £723.00 |
| RCA1600EX | 2600 | 800 | 740 | £776.00 |



- A self-contained reception unit with a high shelf and private desk
- Extension unit available for extra space or to allow access for wheelchair users
- A light is also available to illuminate the back of the unit

LIGHTING PACK

| | RRP |
|----------|---------|
| RCALIGHT | £161.00 |

TOP & SIDE FINISHES // EXTENSION LEG FINISH





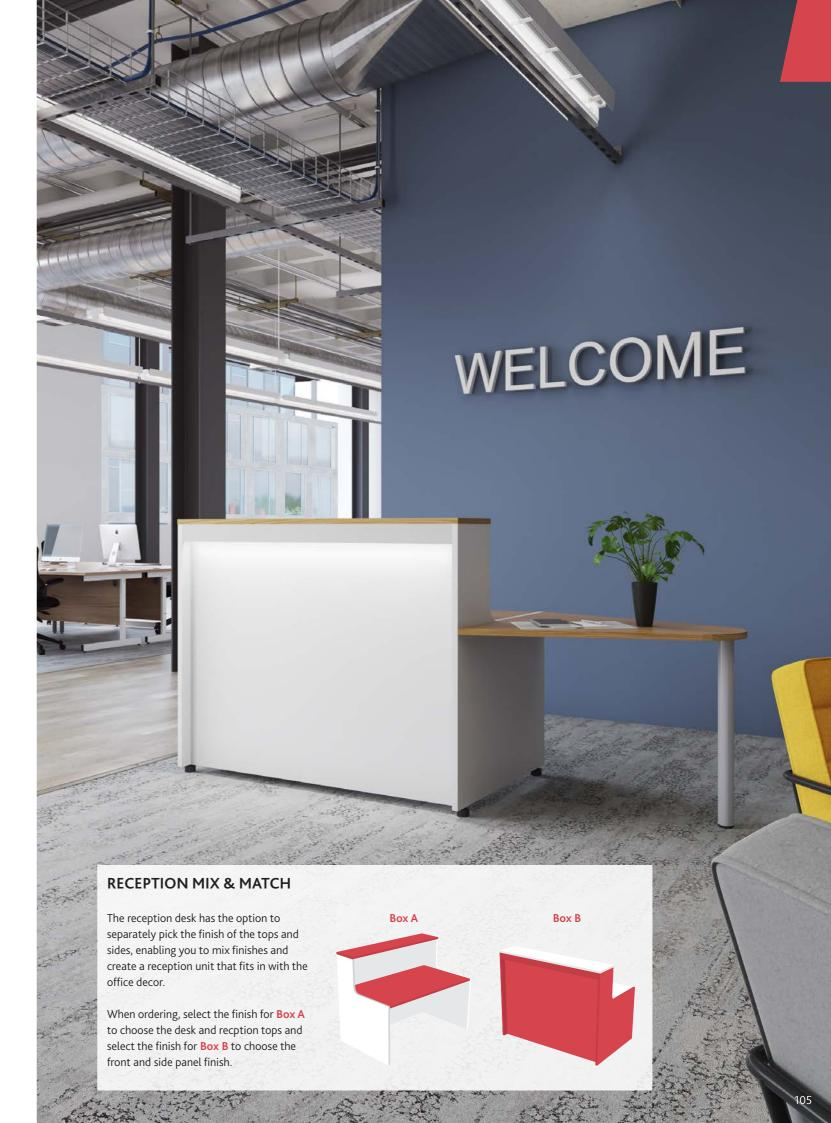












SEATING

CONTENTS

24HR & POSTURE

108 Things to Consider109 Mechanism Guide

110 Cheetah 111 Panther 112 Vista 113 Marathon 114 Call Centre 115 Caracal Call Centre 116 Grande 117 Chachi 118 Strata 119 Fonz 120 Maxi Ergo 121 Calypso Ergo 123 Pallas 123 Zeus

EXECUTIVE

| 124 | Cronos |
|-----|------------|
| 124 | Montana |
| 125 | Colorado |
| 125 | Whist |
| 126 | Keno |
| 127 | Grand Slam |
| 128 | Canasta II |
| 130 | Jack II |
| 131 | Pavia |
| 132 | Baresi |
| 133 | Puma |
| 133 | Lazio |
| 134 | Milan |

TASK

| 138 | Willow |
|-----|------------|
| 139 | Ash |
| 142 | Rome |
| 146 | Vogue |
| 148 | Denali |
| 150 | Maldini |
| 150 | Zico |
| 151 | Scuba |
| 152 | Kempes |
| 152 | Fonseca |
| 153 | Marlos |
| 153 | Carbon |
| 154 | Start Mesh |
| 154 | Task Mesh |

OPERATOR

| 56 | Concept |
|----|-----------------------------------|
| 58 | Calypso |
| 60 | Zoom |
| 62 | Lapis |
| 64 | Factory |
| 66 | Factory Fabric |
| 68 | Operator Chair Arms & Accessories |
| | |

CONFERENCE

| 170 | Florence |
|-----|------------------|
| 174 | Pavilion |
| 176 | Jupiter |
| 178 | Club |
| 180 | Club Accessories |
| 180 | Summit |
| | |

CAFÉ BISTRO

155 Start Visitor

| 182 | Rome Skid |
|-----|--------------------------|
| 183 | Tornado |
| 184 | Adapt |
| 186 | Twilight |
| 187 | Dusk |
| 187 | Trolleys |
| 188 | Chester |
| 190 | Ariel II |
| 192 | Picasso |
| 194 | Reef |
| 196 | Picasso Lite |
| 196 | Elipse |
| 198 | Stork |
| 198 | Astral |
| 200 | Picnic |
| 202 | Plaza |
| 204 | Morph |
| 206 | Folding Chairs & Trolley |
| | |

SOFT SEATING & RECEPTION

| 200 | DI |
|-----|--------------|
| 208 | Phonic High |
| 212 | Phonic Low |
| 213 | Power Module |
| 214 | Button |
| 216 | Tux |
| 217 | Tux Cushions |
| 218 | Iceberg |
| 219 | Moonstone |
| 220 | Tub |
| 222 | Tub Lux |
| 224 | Jade |
| 224 | Pearl |
| 225 | Ruby |
| 226 | Glacier |
| 225 | Rubic |
| 228 | Shapes |
| 230 | Juplo |
| 232 | Renoir |
| | |

THINGS TO CONSIDER

The correct office chair is a very important decision to make. The right chair promotes good posture and comfort, which enhances productivity and ensures a happy, competent workforce. The average office chair can be in use for 1900 hours over the course of a year. Our selection of office seating ranges from operator, through to executive and posture seating.

IMPORTANT THINGS TO CONSIDER:



MECHANISM USER GUIDE



FIXED BACK

- Seat moves up and down
- Back can be raised or lowed
- The backrest angle is fixed



PERMANENT CONTACT (PCB)

- Seat moves up and down
- Back can be raised or lowed
- Backrest angle can be fixed or set to free float - i.e. in 'permanent contact' with your back is fixed



ASYNCHRO / ASYNCHRO TORSION

- Seat moves up and down
- Back can be raised or lowered
- Backrest angle can be fixed or set to free float
- Seat angle can be fixed to desired angle
- Torsion control knob can be adjusted to match body weight



SYNCHRO

- Seat moves up and down
- Backrest and seat angle can be fixed or set to free float (2:1 ratio)
- Synchro chairs can be fixed in either 3, 4 or 5 positions
- Torsion control knob can be adjusted to match body weight



RATCHET BACK

SEAT SLIDE

functions

Back can be raised or lowered independently of chair functions

Seat depth can be increased or

decreased independently of chair



LOCK TILT

- Seat moves up and down
- Tilt of chair can be locked or set to
- Torsion control knob can be adjusted to match body weight



KNEE-TILT

- Seat moves up and down
- Backrest and seat angle can be fixed or set to free float (2:1 ratio)
- Knee tilt chairs can be fixed in either 3, 4 or 5 positions
- Torsion control knob can be adjusted to match body weight



LUMBAR SUPPORT

- Backrest provides support for the natural 'S' shape of the spine
- Prevents slumping and reduces stress on the spine and pelvis



STACKING CHAIR

- Designed to be safely stacked
- Recommended number of chairs per stack is stated in product details if relevant

Want to match your own décor? We offer an exciting unlimited fabrics service which allows you to choose your own fabric, and we'll do the rest. Look out for our unlimited fabrics icon on all products included in this service. Please see pages 274 - 281 for fabric options on seating.



108 109

CHEETAH

Neck high, sleek ratchet back which offers permanent thoracic contact, promoting good posture

24^H HOURS USAGE

152^{KG}
WEIGHT
TOLERANCE

PHYSIO

24^H HOURS USAGE

2D adjustable arms included as standard

> Thick, luxurious seat pad, for supreme comfort

Integral seat slide which accommodates the taller user

Integrated torsion control, allowing adjustment based on the user's body weight





PHYSIO APPROVED ERGONOMIC FEATURES TESTED AND APPROVED FOR OFFICE USE BY A QUALIFIED PHYSIOTHERAPIST

24 HOUR 24 STONE

SUITABLE FOR CONTINUOUS USE IN DEMANDING WORKING ENVIRONMENTS



| | Seat Dimensions | Back Dimensions | RRP |
|------------------------------|----------------------|------------------------|---------|
| CH1101 // LEATHER PANTHER | D510 W540 H490 - 590 | W645 H510 | £468.00 |
| CH1108 // FABRIC PANTHER | D510 W540 H490 - 590 | W645 H510 | £447.00 |

CH1101 FR: Low Fabric: Leather faced Mechanism: Asynchro / torsion / ratchet

Arms: 2D adjustable

CH1108 FR: Med Fabric: Wool mix Mechanism: Asynchro / torsion / ratchet Arms: 2D adjustable

LEATHER FINISH // FABRIC FINISHES







CH1110 FR: Low

110

CH1110 // LEATHER CHEETAH

CH1111 // FABRIC CHEETAH

Fabric: Leather faced Mechanism: Asynchro / torsion / ratchet back / seat slide Arms: 2D adjustable

FR: Med Fabric: Wool mix

Mechanism: Asynchro / torsion / ratchet back / seat slide Arms: 2D adjustable

Seat Dimensions

D490 W530 H490 - 590 W530 H735

D490 W530 H490 - 590 W530 H735

CH1111

Heavy duty mechanism,

24 stone / 24 hours,

built to last

LEATHER FINISH // FABRIC FINISHES



Back Dimensions RRP







£500.00

£479.00



VISTA

MARATHON

152^{KG}
WEIGHT
TOLERANCE

24^H
HOURS
USAGE



Inflatable lumbar support

means the user can adjust level of support throughout

> 2D adjustable arms included as standard

Integral torsion control to adjust torsion according to the user's weight

Heavy duty asynchro mechanism, allows the user to adjust independently as required

> Integral seat slide allowing adjustment based on the height of the user

| | Seat Dimensions | Back Dimensions | RRP |
|----------------------------------|----------------------|------------------------|---------|
| CH0903PU // VISTA HB BLACK PU | D510 W510 H485 - 585 | W490 H580 | £451.00 |
| CH0903 // VISTA HB FABRIC | D510 W510 H485 - 585 | W490 H580 | £383.00 |

| Unlimited Fabric Upcharge | | | | | | | |
|---------------------------|--------|--------|--------|--------|--------|--|--|
| Band 1 | Band 2 | Band 3 | Band 4 | Band 5 | Band 6 | | |
| £21.00 | £26.00 | £30.00 | £38.00 | £45.00 | £58.00 | | |

FR: Med Fabric: 100% Man-made Mechanism: Asynchro / torsion / seat slide / lumbar / ratchet back Arms: 2D adjustable

PU FINISH // FABRIC FINISHES











Classic five star base

PHYSIO APPROVED

ERGONOMIC FEATURES TESTED AND APPROVED FOR OFFICE USE BY A QUALIFIED PHYSIOTHERAPIST

24 HOUR 24 STONE

SUITABLE FOR CONTINUOUS USE IN DEMANDING WORKING ENVIRONMENTS



| | Seat Dimensions | Back Dimensions | RRP |
|-------------------------------|----------------------|------------------------|---------|
| CH1105 // LEATHER MARATHON | D540 W530 H470 - 560 | W490 H640 | £415.00 |
| CH1106 // FABRIC MARATHON | D540 W530 H470 - 560 | W490 H640 | £394.00 |

CH1105 FR: Low Fabric: Leather faced Mechanism: Asynchro / torsion / ratchet back Arms: 2D adjustable

CH1106 FR: Med Fabric: Wool mix Mechanism: Asynchro / torsion / ratchet back Arms: 2D adjustable

LEATHER FINISH // FABRIC FINISHES







CALL CENTRE

Ratchet back

Thick, moulded back which enhances user comfort

CARACAL

115^{KG}
WEIGHT
TOLERANCE

PHYSIO APPROVED

ERGONOMIC FEATURES TESTED AND APPROVED FOR OFFICE USE BY A QUALIFIED PHYSIOTHERAPIST

24 HOUR 24 STONE

SUITABLE FOR CONTINUOUS USE IN DEMANDING WORKING ENVIRONMENTS

2D adjustable arms included as standard, promoting good posture

Heavy duty mechanism, with asynchro movements, allowing this to adapt to all of its potential users' weights



| | Seat Dimensions | Back Dimensions | RRP |
|--------------------------|----------------------|------------------------|---------|
| CH0905 // CALL CENTRE | D460 W510 H480 - 570 | W495 H650 | £288.00 |

FR: Med Fabric: 100% Man-made Mechanism: Asynchro / torsion / ratchet back Arms: 2D adjustable

114











| | Seat Dimensions | Back Dimensions | RRP |
|-------------|----------------------|-----------------|---------|
| CH0906BK // | D510 W515 H480 - 560 | W500 H790 | £316.00 |

FR: Med Fabric: 100% Man-made Mechanism: Asynchro & seat slide / ratchet back / lumbar Arms: 1D adjustable

FABRIC FINISH





GRANDE

CHACHI



115^{KG} WEIGHT TOLERANCE

8^H

117





| | Seat Dimensions | Back Dimensions | RRP |
|-----------------------------|----------------------|------------------------|---------|
| C H1911 // GRANDE | D520 W505 H485 - 575 | W550 H770 | £521.00 |

FR: Low Fabric: Mesh Mechanism: Synchro / torsion / seat slide / ratchet back Arms: 2D Adjustable







| | Seat Dimensions | Back Dimensions | RRP |
|--------------------------------|----------------------|------------------------|---------|
| CH1910 // CHACHI | D510 W500 H450 - 540 | W515 H750 | £362.00 |
| | | | |
| | | | |
| | | | |
| FR: Low Fabric: Mesh | FA | BRIC FINISH | |
| Mechanism: Lock-tilt / torsion | E | вк | |

STRATA

in an environment where

Robust and strong 24 hour mechanism, with no less than 5 seat and back options ensuring

a durable and structurally stable chair

it is most needed

FONZ



152^{KG}
WEIGHT
TOLERANCE

24^H
HOURS
USAGE



PHYSIO APPROVED

ERGONOMIC FEATURES TESTED AND APPROVED FOR OFFICE USE BY A QUALIFIED PHYSIOTHERAPIST

24 HOUR 24 STONE

SUITABLE FOR CONTINUOUS USE IN DEMANDING WORKING ENVIRONMENTS

Height adjustable arms included as standard, encouraging the user to sit in the correct seating position where possible

> Cold moulded, extra thick foam seat, provides ultimate comfort that lasts for 24 hours and counting

| | Seat Dimensions | Back Dimensions | RRP |
|------------------------------------|----------------------|------------------------|---------|
| CH0735 // STRATA MESH HIGH BACK | D530 W520 H510 - 615 | W545 H660 | £638.00 |

FR: Low Fabric: Mesh / 100% Man-made Mechanism: Synchro 5 / seat slide Arms: 1D adjustable



FABRIC FINISH





| | Seat Dimensions | Back Dimensions | RRP |
|--------------------------|----------------------|-----------------|---------|
| CH0730 // FONZ | D400 W510 H480 - 570 | W495 H570 | £426.00 |

FR: Low Fabric: Mesh / 100% Man-made Mechanism: Synchro / torsion Arms: 2D adjustable







MAXI ERGO

Moulded back foam for advanced comfort

CALYPSO ERGO

115^{KG}
WEIGHT
TOLERANCE

PHYSIO APPROVED

ERGONOMIC FEATURES TESTED AND APPROVED FOR OFFICE USE BY A QUALIFIED PHYSIOTHERAPIST

// NOTE: This chair is only physio approved when used with the 1D arm

> STOCKED ADVANTAGE FABRIC



Integral seat slide to accommodate all users, no matter what their height

| | Seat Dimensions | Back Dimensions | RRP |
|--|----------------------|-----------------|---------|
| CH0808 + AC1040 // MAXI ERGO + 1D ARMS | D500 W500 H490 - 620 | W490 H600 | £341.00 |
| CH0808 + AC1034 // MAXI ERGO + CHROME ARMS | D500 W500 H490 - 620 | W490 H600 | £367.50 |
| CH0808 + AC1082 // MAXI ERGO + FOLDING ARMS | D500 W500 H490 - 620 | W490 H600 | £361.00 |

| Unlimited Fabric Upcharge | | | | | | |
|---------------------------|--------|--------|--------|--------|--------|--|
| Band 1 | Band 2 | Band 3 | Band 4 | Band 5 | Band 6 | |
| £20.00 | £25.00 | £29.00 | £37.00 | £44.00 | £57.00 | |

FR: Med Fabric: 100% Man-made Mechanism: Asynchro / torsion / seat slide / lumbar pump / ratchet back Arms: 1D adjustable

FABRIC FINISHES













PHYSIO APPROVED

ERGONOMIC FEATURES TESTED AND APPROVED FOR OFFICE USE BY A QUALIFIED PHYSIOTHERAPIST

nair is only ed when Î 1D arm

121

| | Curved back rest for permane contact and support | // NOTE: This chai physio approved used with the 1D |
|---|--|--|
| | | 1D arms available for specific adjustability |
| Inflatable lumbar to adjust your lower back support | | PCB (permanent contact back) mechanism which provides constant support wherever you move |
| | | |

| | Seat Dimensions | Back Dimensions | RRP |
|---|----------------------|------------------------|---------|
| CH2810 + AC1040 // CALYPSO ERGO + 1D ARMS | D450 W470 H460 - 590 | W450 H500 | £235.00 |
| CH2810 + AC1034 // CALYPSO ERGO + CHROME ARMS | D450 W470 H460 - 590 | W450 H500 | £258.50 |
| CH2810 + AC1082 // CALYPSO ERGO + FOLDING ARMS | D450 W470 H460 - 590 | W450 H500 | £251.00 |
| | | | |

| Unlimited Fal | oric Upcharge | | | | |
|---------------|---------------|--------|--------|--------|--------|
| Band 1 | Band 2 | Band 3 | Band 4 | Band 5 | Band 6 |
| £16.00 | £20.00 | £25.00 | £31.00 | £38.00 | £49.00 |

FR: Med Fabric: 100% Man-made Mechanism: PCB / lumbar pump Arms: 1D adjustable



























PALLAS





- Contemporary executive style chair in bonded leather
- Lock-tilt mechanism with torsion control which is lockable in the upright position

| | Seat Dimensions | Back Dimensions | RRP |
|-----------|----------------------|-----------------|---------|
| CH3201 // | | | |
| PALLAS | D520 W490 H440 - 520 | W490 H910 | £386.00 |

FR: Low Fabric: Bonded leather Mechanism: Lock tilt Arms: Fixed











ZEUS





• Contemporary executive chair

| | Seat Dimensions | Back Dimensions | RRP |
|-----------|----------------------|-----------------|---------|
| CH3200 // | | | |
| ZEUS | D580 W570 H515 - 590 | W620 H870 | £436.00 |

FR: Med Fabric: Leather look Mechanism: Lock tilt Arms: Fixed

FABRIC FINISH



CRONOS









COLORADO













- · Generously upholstered leather executive chair with silver detailing
- · Sturdy fixed arms with comfy padding
- · Available in a leather-faced finish

| | Seat Dimensions | Back Dimensions | RRP |
|---------------------|----------------------|-----------------|---------|
| CH3208 // CRONOS | D560 W530 H485 - 560 | W530 H780 | £320.00 |

FR: Low Fabric: Leather / PVC Mechanism: Lock-tilt / torsion Arms: Fixed

FINISH











MONTANA







- · Premium grade, leather faced, executive office chair
- Generously cushioned seat and back with a pronounced headrest &padded armrests
- · Knee-tilt mechanism can be fixed in 5 different positions

| | Seat Dimensions | Back Dimensions | RRP |
|----------------------|----------------------|-----------------|---------|
| CH0240 // MONTANA | D540 W550 H475 - 555 | W520 H820 | £436.00 |

Mechanism: Knee tilt 5 / torsion Arms: Fixed

FINISH





- · Premium grade, leather faced, executive boardroom chair
- · Sturdy chrome cantilever frame
- Stylish construction to complement a high-end office

| | Seat Dimensions | Back Dimensions | RRP |
|-----------------------|-----------------|-----------------|---------|
| CH0245 // COLORADO | D540 W560 H550 | W530 H700 | £309.00 |

FR: Low Fabric: Leather faced Arms: Fixed

FINISH вк









WHIST





- Modern, leather faced, executive office chair
- Generously cushioned seat and back with distinctive stitching detail
- Lock tilt mechanism which is lockable in the upright position

| | Seat Dimensions | Back Dimensions | RRP |
|----------------------------|----------------------|-----------------|---------|
| CH0206 // LEATHER WHIST | D570 W540 H450 - 570 | W570 H740 | £415.00 |
| CH3206 // FABRIC WHIST | D570 W540 H450 - 570 | W570 H740 | £288.00 |

CH0206 CH3206 FR: Med FR: Med Fabric: Leather faced Mechanism: Lock tilt /

torsion

Arms: Fixed

Fabric: 100% Man-made Mechanism: Lock tilt / torsion Arms: Fixed

LEATHER FINISH // FABRIC FINISHES









KENO LEATHER













- Generously upholstered executive style chair in a soft touch, leather material
- · Black nylon base with twin wheel hooded castors
- Lock tilt mechanism with torsion control which is lockable in the upright position

| | Seat Dimensions | Back Dimensions | RRP |
|---------------------------|----------------------|-----------------|---------|
| CH0237 // KENO LEATHER | D540 W535 H485 - 580 | W550 H770 | £245.00 |

FR: Med Fabric: Leather faced Mechanism: Lock tilt / torsion Arms: Fixed

LEATHER FINISH









KENO FABRIC





- Generously upholstered executive style chair in tough wearing fabric
- Black nylon base with twin wheel hooded castors
- Lock tilt mechanism which is lockable in the upright position

| | Seat Dimensions | Back Dimensions | RRP |
|--------------------------|----------------------|------------------------|---------|
| CH0137 // KENO FABRIC | D540 W535 H485 - 580 | W550 H770 | £203.00 |

FR: Med Fabric: 100% Man-made Mechanism: Lock tilt / torsion Arms: Fixed

FABRIC FINISHES





GRAND SLAM





* Small slam midback

- · Generously cushioned, leather faced, executive office chair
- · Black nylon base with twin wheel hooded castors
- Tension control knob which can be adjusted to match the user's body weight

// NOTE: Arms may appear different to product image

| Seat Dimensions | Back Dimensions | RRP |
|----------------------|--|--|
| D510 W490 H470 - 570 | W470 H680 | £150.00 |
| D510 W490 H470 - 570 | W470 H680 | £150.00 |
| D500 W490 H470 - 570 | W460 H470 | £145.00 |
| D500 W490 H470 - 570 | W460 H470 | £145.00 |
| | D510 W490 H470 - 570 D510 W490 H470 - 570 D500 W490 H470 - 570 | D510 W490 H470 - 570 W470 H680 D510 W490 H470 - 570 W470 H680 D500 W490 H470 - 570 W460 H470 |

FR: Med Fabric: Leather faced Mechanism: Lock tilt / torsion Arms: Fixed

LEATHER FINISH // FABRIC FINISHES









GRAND SLAM VISITOR





- · Generously cushioned, leather faced, visitor chair
- Robust, black, cantilever frame
- Sturdy black powder-coated cantilever base

// NOTE: Arms may appear different to product image

| | Seat Dimensions | Back Dimensions | RRP |
|------------------------------|-----------------|-----------------|---------|
| CH0202 // VISITOR LEATHER | D500 W490 H500 | W470 H590 | £145.00 |
| CH0102 // VISITOR FABRIC | D500 W490 H500 | W470 H590 | £145.00 |

Fabric: Leather faced Arms: Fixed

LEATHER FINISH // FABRIC FINISHES









127

CANASTA II HIGH BACK LEATHER









CANASTA II VISITOR LEATHER











- High back leather-look executive chair with a swivel base and fixed arms
- Tension control knob which can be adjusted to match the user's body weight

| | Seat Dimensions | Back Dimensions | RRP |
|---------------------------------|----------------------|------------------------|---------|
| CH0768 // CANASTA II LEATHER | D530 W525 H470 - 570 | W525 H720 | £161.00 |

FR: Med Fabric: Leather look Mechanism: Lock tilt / torsion Arms: Fixed

FINISH

ВК

CANASTA II FABRIC











- · High back fabric executive chair with a swivel base and fixed arms
- · Stylish stitching detail
- Tension control knob which can be adjusted to match the user's body weight

| | Seat Dimensions | Back Dimensions | RRP |
|-------------------|----------------------|-----------------|---------|
| CH0769 // | | | |
| CANASTA II FABRIC | D530 W525 H470 - 570 | W525 H720 | £161.00 |

Fabric: 100% Man-made Mechanism: Lock tilt / torsion Arms: Fixed

FABRIC FINISHES







- Great value leather-look visitor's chair with fixed arms
- Sturdy black powder-coated cantilever base
- Stylish stitching detail

| | Seat Dimensions | Back Dimensions | RRP |
|---|-----------------|-----------------|---------|
| CH0766 // CANASTA II VISITOR LEATHER | D525 W515 H490 | W515 H600 | £171.00 |

Fabric: Leather look Arms: Fixed

FABRIC FINISH









CANASTA II VISITOR FABRIC





- Great value fabric visitor's chair with fixed arms
- Sturdy black powder-coated cantilever base
- · Stylish stitching detail

| | Seat Dimensions | Back Dimensions | RRP |
|--|-----------------|-----------------|---------|
| CH0767 // CANASTA II VISITOR FABRIC | D525 W515 H490 | W515 H600 | £171.00 |

Fabric: 100% Man-made Arms: Fixed

FABRIC FINISHES





129

JACK II







PAVIA











- Professional-looking PU executive chair with a swivel base and fixed arms
- · Black nylon base with twin wheel hooded castors
- Lock tilt mechanism which is lockable in the upright position

| | Seat Dimensions | Back Dimensions | RRP |
|-----------------------------|----------------------|-----------------|---------|
| CH1765 // JACK II | D490 W480 H425 - 540 | W480 H620 | £139.00 |

FR: Med Fabric: Leather look Mechanism: Lock tilt Arms: Fixed

FINISH









JACK II FABRIC







- · Professional-looking fabric executive chair with a swivel base and fixed arms
- Black nylon base with twin wheel hooded castors
- Lock tilt mechanism which is lockable in the upright position

| | Seat Dimensions | Back Dimensions | RRP |
|----------------|----------------------|------------------------|---------|
| CH1765 // | D480 W490 H440 - 555 | W490 11630 | £139.00 |
| JACK II FABRIC | D480 W490 H440 - 555 | W480 H620 | £139.00 |

Fabric: 100% Man-made Mechanism: Lock tilt Arms: Fixed

FABRIC FINISHES









- Professional-looking visitor chairs, to suit any office space
- Stylish chrome cantilever base with skid feet
- Supplied in pairs, great value

// NOTE: Pavia is sold in pairs

| | Seat Dimensions | Back Dimensions | RRP |
|-----------|-----------------|-----------------|---------|
| CH2235 // | | | |
| PAVIA | D460 W480 H455 | W485 H470 | £187.00 |
| | | | |

FR: Med Fabric: Leather look Arms: Fixed

FINISH ВК









PAVIA FABRIC





- Professional-looking visitor chairs, to suit any office space
- Stylish chrome cantilever base with skid feet
- Supplied in pairs, great value

// NOTE: Pavia is sold in pairs

| | Seat Dimensions | Back Dimensions | RRP |
|--------------|-----------------|------------------------|---------|
| CH3235 // | | | |
| PAVIA FABRIC | D460 W480 H455 | W485 H470 | £187.00 |

Fabric: 100% Man-made Arms: Fixed

FABRIC FINISHES





131

BARESI

















- Soft-touch PU seat with chrome frame for style as well as comfort
- · Lock tilt mechanism which is lockable in the upright position
- Tension control knob which can be adjusted to match the user's body weight

| | Seat Dimensions | Back Dimensions | RRP |
|----------------------------|----------------------|-----------------|---------|
| CH0789 // BARESI | D450 W460 H450 - 540 | W450 H560 | £277.00 |

FR: Med Fabric: Leather look Mechanism: Lock tilt / torsion Arms: Fixed

FINISH

ВК







BARESI WHITE





- Soft-touch PU seat with chrome frame for style as well as comfort
- Lock tilt mechanism which is lockable in the upright position
- Tension control knob which can be adjusted to match the user's body weight

| | Seat Dimensions | Back Dimensions | RRP |
|-----------|----------------------|-----------------|---------|
| CH0789 // | | | |
| BARESI | D450 W460 H450 - 540 | W450 H560 | £277.00 |

Mechanism: Lock tilt / torsion Arms: Fixed

FINISH |wh|

PUMA





- Thickly-padded seat and back with a modern chrome base & height-adjustable arms
- Curved back to promote good posture and hug the user's back
- Asynchro mechanism enables complete customisation

| | Seat Dimensions | Back Dimensions | KKP |
|-----------|----------------------|-----------------|---------|
| CH1003 // | | | |
| PUMA | D470 W505 H490 - 610 | W470 H525 | £277.00 |

FR: Med Fabric: Leather look Mechanism: Asynchro Arms: 1D adjustable



LAZIO







115^{KG}





- · Generously cushioned meeting room chair
- Upholstered in soft touch, leather look, material
- Stackable up to 4 high for easy storage

| | Seat Dimensions | Back Dimensions | RRP |
|--------------------|-----------------|-----------------|---------|
| CH0234 // LAZIO | D480 W460 H490 | W450 H360 | £129.00 |

Fabric: Leather look Storage: Stack 4

ВК

133

MILAN SWIVEL















- Swivel chair on a chrome base with black castors
- · Available in a wide range of seat colours

// NOTE: Stocked in PU, unlimited in Mirage fabric

| | Seat Dimensions | Back Dimensions | RRP |
|---------------------------|----------------------|------------------------|---------|
| CH7005 // MILAN SWIVEL | D340 W450 H400 - 525 | W400 H370 | £383.00 |

Fabric: Leather look Mechanism: Lock tilt Arms: Fixed

PU FINISH // FABRIC FINISH









MILAN CONFERENCE







- Swivel chair on a chrome base
- Available in a wide range of seat colours


// NOTE: Stocked in PU, unlimited in Mirage fabric

| | Seat Dimensions | Back Dimensions | RRP |
|----------------------------------|-----------------|-----------------|---------|
| CH7008 // MILAN 4 STAR | D340 W450 H470 | W400 H370 | £401.00 |

FR: Med Fabric: Leather look







MILAN 4-LEG













- Chrome 4 leg frame
- · Available in a wide range of seat colours

// NOTE: Stocked in PU, unlimited in Mirage fabric

| | Seat Dimensions | Back Dimensions | RRP |
|--------------------------|-----------------|-----------------|---------|
| CH7007 // MILAN 4-LEG | D340 W450 H470 | W400 H370 | £320.00 |

FR: Med Fabric: Leather look















MILAN SKID BASE





- · Visitor chair frame with skid feet
- Available in a wide range of seat colours

// NOTE: Stocked in PU, unlimited in Mirage fabric

| | Seat Dimensions | Back Dimensions | RRP |
|------------------------------|-----------------|-----------------|---------|
| CH7006 // MILAN SKID BASE | D340 W450 H470 | W400 H370 | £283.00 |

FR: Med Fabric: Leather look



PU FINISH // FABRIC FINISH

MILAN BAR STOOL





- High bar stool with 4 leg frame and skid feet
- · Available in a wide range of seat colours

// NOTE: Stocked in PU, unlimited in Mirage fabric

| | Seat Dimensions | Back Dimensions | RRP |
|------------------------------|-----------------|-----------------|---------|
| CH7004 // MILAN BAR STOOL | D340 W400 H770 | W350 H180 | £288.00 |
| | | | |


PU FINISH // FABRIC FINISH







137



FR: Med

Fabric: Leather look

WILLOW











ASH







- Fully ergonomic and stylish design

| | Seat Dimensions | Back Dimensions | RRP |
|---------------------|----------------------|------------------------|---------|
| CH0736 // WILLOW | D510 W505 H470 - 585 | W540 H730 | £681.00 |

FR: Med Fabric: 100% Man-made Mechanism: 2 lever synchro / torsion / seat slide / height adjustable lumbar Arms: 2D adjustable

FABRIC FINISH









- Ratchet back height lumbar adjustment
- Weight balanced synchro mechanism with back angle adjustment
- Moulded foam back over mesh suspension

| | Seat Dimensions | Back Dimensions | RRP |
|-----------|----------------------|------------------------|---------|
| CH0737 // | | | |
| ASH | D515 W500 H425 - 530 | W450 H605 | £581.00 |

FR: Med Fabric: 100% Man-made Mechanism: Weight adjusted synchro / ratchet back Arms: 3D adjustable

FABRIC FINISH









ROME MESH HB













| | Seat Dimensions | Back Dimensions | RRP |
|---------------------------------|----------------------|-----------------|---------|
| CH7000 // ROME MESH HB | D490 W500 H450 - 580 | W460 H560 | £341.00 |
| AC7008 // 1D ADJUSTABLE ARMS | | | £55.00 |
| AC7009 // 3D ADJUSTABLE AMRS | | | £65.00 |
| AC7010 // FIXED AMRS | | | £65.00 |

FR: Med Fabric: 100% Man-made Mechanism: Synchro / torsion FABRIC FINISHES // FRAME FINISHES

















ROME MESH HB + HEADREST









| | Seat Dimensions | Back Dimensions | RRP |
|--------------------------------------|----------------------|-----------------|---------|
| CH7001 // ROME MESH HB + HEADREST | D490 W500 H450 - 580 | W460 H560 | £361.00 |
| AC7008 // 1D ADJUSTABLE ARMS | | | £55.00 |
| AC7009 // 3D ADJUSTABLE AMRS | | | £65.00 |
| AC7010 // FIXED AMRS | | | £65.00 |

Fabric: 100% Man-made Mechanism: Synchro / torsion FABRIC FINISHES // FRAME FINISHES













// NOTE: Model shown is CH7001 + AC7009

ROME HB + HEADREST













· Featuring a synchro mechanism to enable the user to adjust both height and tilt level

// NOTE: Only black frame is stocked with blue & black fabric

| Se | eat Dimensions | Back Dimensions | RRP |
|--|---------------------|----------------------|---------|
| CH7011 // ROME HB + HEADREST D4 | 490 W500 H450 - 580 | W460 H560 | £381.00 |
| AC7008 // 1D ADJUSTABLE ARMS | | | £55.00 |
| AC7009 // 3D ADJUSTABLE ARMS | | | £65.00 |
| AC7010 // FIXED ARMS | | | £65.00 |
| FR: Med Fabric: 100% Man-made Mechanism: Synchro / torsion / ratch | BL BK | HES // FRAME FINISHI | GR BK |

ROME HB

// NOTE: Model shown is CH7011 + AC7009



• Featuring a synchro mechanism to enable the user to adjust both height and tilt level

// NOTE: Only black frame is stocked with blue & black fabric

| | Seat Dimensions | Back Dimensions | RRP |
|--|----------------------|---------------------|---------|
| CH7010 // ROME HB | D490 W500 H450 - 580 | W460 H560 | £351.00 |
| AC7008 // 1D ADJUSTABLE ARMS | | | £55.00 |
| AC7009 // 3D ADJUSTABLE ARMS | | | £65.00 |
| AC7010 // FIXED ARMS | | | £65.00 |
| FR: Med | FABRIC FINIS | HES // FRAME FINISH | ES |
| Fabric: 100% Man-made Mechanism: Synchro / torsion / ra | BL BK | // WH | GR BK |

ROME MB





· Featuring a synchro mechanism to enable the user to adjust both height and tilt level

// NOTE: Only black frame is stocked with blue & black fabric

| | Seat Dimensions | Back Dimensions | RRP |
|---|----------------------|----------------------|---------|
| CH7012 // ROME MB | D490 W500 H450 - 580 | W440 H450 | £341.00 |
| AC7008 // 1D ADJUSTABLE ARMS | | | £55.00 |
| AC7009 // 3D ADJUSTABLE ARMS | | | £65.00 |
| AC7010 // FIXED ARMS | | | £65.00 |
| | FABRIC FINIS | SHES // FRAME FINISH | ES |
| FR: Med Fabric: 100% Man-made Mechanism: Synchro / torsion / ra | BL BK | // WH | GR BK |

ROME VISITOR

// NOTE: Model shown is CH7013 + AC7010



FR: Med

Fabric: 100% Man-made



• Supplied with a chrome cantilever base // NOTE: Only black frame is stocked with blue & black fabric

| | Seat Dimensions | Back Dimensions | RRP |
|---------------------------|-----------------|------------------------|---------|
| CH7013 // ROME VISITOR | D490 W500 H480 | W440 H450 | £341.00 |
| AC7010 // FIXED ARMS | | | £44.00 |

FABRIC FINISHES // FRAME FINISHES









VOGUE HB





- A black high back executive mesh chair with a built-in headrest
- Supplied with 2D adjustable arms
- · Synchro mechanism to adjust height and tilt

| | Seat Dimensions | Back Dimensions | RRP |
|----------------------------------|----------------------|-----------------|---------|
| CH2621 // VOGUE HB + HEADREST | D500 W500 H450 - 540 | W465 H555 | £362.00 |

FR: Low Fabric: Mesh / 100% Man-made Mechanism: Synchro 4 Arms: 2D adjustable

FABRIC FINISH



VOGUE MB















- A black mid back mesh office chair with a chrome base
- Supplied with 2D adjustable arms
- Synchro mechanism to adjust height and tilt

| | Seat Dimensions | Back Dimensions | RRP |
|-----------------------|----------------------|------------------------|---------|
| CH2622 // VOGUE MB | D500 W500 H450 - 540 | W465 H555 | £330.00 |

FR: Low Fabric: Mesh / 100% Man-made Mechanism: Synchro 4 Arms: 2D adjustable

FABRIC FINISH



VOGUE VISITOR





115^{KG}
WEIGHT
TOLERANCE









- A black mid back mesh visitor chair with cantilever base
- Supplied with fixed arms
- · Black cantilever base

| | Seat Dimensions | Back Dimensions | RRP |
|----------------------------|-----------------|-----------------|---------|
| CH2623 // VOGUE VISITOR | D500 W500 H435 | W465 H555 | £267.00 |

FR: Low Fabric: Mesh / 100% Man-made Arms: Fixed FABRIC FINISH

вк



DENALI HB









DENALI VISITOR













- A contemporary high back mesh chair with swivel base & built-in mesh headrest
- Supplied with height adjustable arms and in-built adjustable lumbar support

| | Seat Dimensions | Back Dimensions | RRP |
|-------------------------------------|----------------------|------------------------|---------|
| CH3300BK // DENALI HB + HEADREST | D500 W490 H450 - 525 | W475 H650 | £182.00 |

FR: Low Fabric: Mesh / 100% Man-made Mechanism: Lock tilt / lumbar support / torsion Arms: 1D adjustable arms

FABRIC FINISH











DENALI MB







- A contemporary mid back mesh chair with black swivel base
- Supplied with black fixed arms

| | Seat Dimensions | Back Dimensions | RRP |
|--------------------------|----------------------|-----------------|---------|
| CH3301BK // DENALI MB | D490 W470 H430 - 530 | W475 H575 | £150.00 |

Fabric: Mesh / 100% Man-made Mechanism: Lock tilt / torsion Arms: Fixed









- A contemporary mid back mesh chair with a chrome cantilever base
- · Supplied with black fixed arms
- Chrome cantilever base and skid feet

| | Seat Dimensions | Back Dimensions | RRP |
|-------------------------------|-----------------|-----------------|---------|
| CH3302BK // DENALI VISITOR | D490 W470 H450 | W475 H575 | £150.00 |

FR: Low Fabric: Mesh / 100% Man-made Arms: Fixed

FABRIC FINISH





MALDINI





- Supplied with white height adjustable arms
- · Padded foam seat with textured covering
- Height adjustable headrest
- Seat slide and adjustable lumbar support

| | Seat Dimensions | Back Dimensions | RRP |
|-------------------------------|----------------------|-----------------|---------|
| CH0782 // MALDINI BLACK | D500 W520 H460 - 555 | W480 H560 | £301.00 |
| CH0782WHBL // MALDINI BLUE | D500 W520 H460 - 555 | W480 H560 | £301.00 |
| | | | |

FR: Low Fabric: Mesh / 100% Man-made Mechanism: Synchro / seat slide / torsion / lumbar Arms: 1D adjustable

FABRIC FINISHES // FRAME FINISH









ZICO

150













- · Supplied with fixed arms to match the frame
- Discreet PCB mechanism with small levers, for a stylish and functional look

| | Seat Dimensions | Back Dimensions | RRP |
|-------------------|----------------------|-----------------|---------|
| CH0799 // ZICO | D480 W470 H460 - 560 | W440 H490 | £230.00 |

FR: Low Fabric: Mesh Mechanism: PCB Arms: Fixed







SCUBA











- · Supplied with fixed arms to match the frame
- Contemporary mesh chair with chrome base

| | Seat Dimensions | Back Dimensions | RRP |
|-------------|----------------------|-----------------|---------|
| CH0792GR // | | | |
| SCUBA | D500 W510 H420 - 520 | W465 H570 | £301.00 |

FR: Low Fabric: Mesh / 100% Man-made Mechanism: Lock-tilt / torsion

FABRIC FINISH // FRAME FINISH







KEMPES









MARLOS











- A modern, stylish black mesh-backed office chair with a built-in headrest
- Supplied with height adjustable arms
- · Padded foam seat with textured covering

| | Seat Dimensions | Back Dimensions | RRP |
|---------------------|----------------------|------------------------|---------|
| CH0780 // KEMPES | D500 W520 H410 - 510 | W480 H560 | £261.00 |

FR: Low Fabric: Mesh / 100% Man-made Mechanism: Synchro / torsion / ratchet back Arms: 1D adjustable

FABRIC FINISH











FONSECA





- · A high back executive chair with a plush padded headrest and sides to hug the body
- · Ample padding in seat to provide all-day comfort
- Supplied with black fixed arms

| | Seat Dimensions | Back Dimensions | RRP |
|-----------|----------------------|-----------------|---------|
| CH2403 // | | | |
| FONSECA | D540 W550 H470 - 570 | W510 H890 | £203.00 |

FR: Low Fabric: Mesh / Leather look Mechanism: Lock tilt / torsion Arms: Fixed

FABRIC FINISH









- Modern, stylish mesh-backed office chair
- Available in five colours

| | Seat Dimensions | Back Dimensions | KKP |
|---------------------|----------------------|-----------------|---------|
| CH0790 // MARLOS | D500 W520 H450 - 545 | W490 H580 | £178.00 |

FR: Low Fabric: Mesh / 100% Man-made Mechanism: Lock tilt / torsion Arms: Folding

FABRIC FINISHES







115^{KG}



CARBON







- A low back office chair with unique folding arms
- Mesh back keeps you cool all day
- Black and silver base as standard

| | Seat Dimensions | Back Dimensions | RRP |
|---------------------|----------------------|-----------------|---------|
| CH1730 // CARBON | D505 W490 H450 - 550 | W475 H500 | £224.00 |

FR: Low Fabric: Mesh / 100% Man-made Mechanism: Lock tilt / torsion Arms: Folding

FABRIC FINISH

153



START MESH









START VISITOR









- A mesh-backed office chair with a chrome base, ideal for home offices
- · Supplied with height adjustable arms
- · Padded foam seat with textured covering

| | Seat Dimensions | Back Dimensions | RRP |
|-------------------------|----------------------|-----------------|---------|
| CH1743 // START MESH | D480 W500 H435 - 530 | W480 H570 | £134.00 |

FR: Low Fabric: Mesh / 100% Man-made Mechanism: Lock tilt / torsion Arms: 1D adjustable



FABRIC FINISH



TASK MESH













- A popular office chair with a curved mesh back and folding loop arms
- Supplied with a black castor base
- Folding loop arms

| | Seat Dimensions | Back Dimensions | RRP |
|------------------------|----------------------|-----------------|---------|
| CH3731 // TASK MESH | D480 W480 H445 - 540 | W510 H570 | £118.00 |

Fabric: Mesh / 100% Man-made Mechanism: Lock tilt / torsion Arms: Folding

FABRIC FINISH







- A mesh-backed visitor chair that stacks 4 high for easy storage
- Black frame with plastic covered arms
- Comfy foam seat

| | Seat Dimensions | Back Dimensions | RRP |
|---------------|-----------------|-----------------|---------|
| CH1742 // | D460 W4F0 H460 | W460 H410 | C112.00 |
| START VISITOR | D460 W450 H460 | W460 H410 | £113.00 |

FR: Low Fabric: Mesh / 100% Man-made Storage: Stack 4 Arms: Fixed

FABRIC FINISH





CONCEPT MB









CONCEPT DELUXE













- Deep cushioned seat and back upholstered in a tough wearing fabric
- Permanent contact back (PCB) ensures user comfort for up to 8 hours
- Backrest angle can be fixed or set to free float with the user
- For arm options see page 168

| | | Seat Dimensi | Seat Dimensions | | RRP |
|--|--------------|------------------------------|-----------------|-----------|---------|
| CH0803 // CONCEPT MB | | D475 W470 H460 - 590 | | W420 H400 | £177.00 |
| Unlimited Fab | ric Upcharge | | | | |
| Band 1 | Band 2 | Band 3 | Band 4 | Band 5 | Band 6 |
| £17.00 | £22.00 | £26.00 | £32.00 | £39.00 | £50.00 |
| FR: Med Fabric: 100% Ma Mechanism: PCE | | FABRIC FINISHES RB CH CL BK | | | |





- Deep cushioned seat and back upholstered in a tough wearing fabric
- · Asynchro mechanism with torsion control allows each user to adapt the chair to their needs
- For arm options see page 168

Mechanism: Asynchro

| | | Seat Dime | Seat Dimensions | | RRP |
|-----------------------------|-----------------|-----------|-----------------|-----------------|---------|
| CH0801 // CONCEPT DELUXE | | D475 W47 | 0 H460 - 590 | W440 H510 | £192.00 |
| Unlimited | Fabric Upcharge | | | | |
| Band 1 | Band 2 | Band 3 | Band 4 | Band 5 | Band 6 |
| £17.00 | £22.00 | £26.00 | £32.00 | £39.00 | £50.00 |
| FR: Med | | | | FABRIC FINISHES | |
| Fabric: 100% | Man-made | | | RB CH CL | ВК |

CONCEPT HB









- Deep cushioned seat and back upholstered in a tough wearing fabric
- Permanent contact back (PCB) ensures user comfort for up to 8 hours
- Backrest angle can be fixed or set to free float with the user
- For arm options see page 168

Mechanism: PCB

| | | Seat Dimer | nsions | Back Dimensions | RRP |
|----------------------------------|-----------------|------------|--------------|-----------------|---------|
| CH0802 // CONCEPT I | НВ | D475 W47 | 0 H460 - 590 | W440 H510 | £182.00 |
| Unlimited | Fabric Upcharge | | | | |
| Band 1 | Band 2 | Band 3 | Band 4 | Band 5 | Band 6 |
| £17.00 | £22.00 | £26.00 | £32.00 | £39.00 | £50.00 |
| 50.14 | | | | FABRIC FINISHES | |
| FR: Med Fabric: 100% Man-made | | | | | |

CONCEPT MAXI











- · Largest of the Concept chairs
- Deep cushioned seat and back upholstered in a tough wearing fabric
- Asynchro mechanism with torsion control allows each user to adapt the chair to their needs
- For arm options see page 168

| | | | nsions | Back Dimensions | RRP |
|------------------------|----------------|----------|--------------|------------------------|---------|
| CH0805 // CONCEPT M | 1AXI | D500 W50 | 0 H460 - 590 | W490 H600 | £245.00 |
| Unlimited F | abric Upcharge | | | | |
| Band 1 | Band 2 | Band 3 | Band 4 | Band 5 | Band 6 |
| £17.00 | £22.00 | £26.00 | £32.00 | £39.00 | £50.00 |
| | | | | | |

Fabric: 100% Man-made Mechanism: Asynchro / torsion / ratchet back FABRIC FINISHES







157

E&EO. All items are subject to VAT, where applicable.

RB CH CL BK

CALYPSO SINGLE LEVER











CALYPSO HB DELUXE







- Deep cushioned seat and back upholstered in a tough wearing fabric
- Fixed back with solid steel support bar for maximum strength
- For arm options see page 168

| | | Seat Dimer | sions | Back Dimensions | RRP |
|---|------------------|------------|--------------|------------------------|---------|
| CH2804PU CALYPSO SI | // NGLE LEVER | D450 W470 | 0 H460 - 590 | W450 H500 | £118.00 |
| CH2804 // CALYPSO SI | NGLE LEVER | D450 W470 | 0 H460 - 590 | W450 H500 | £118.00 |
| Unlimited F | abric Upcharge | | | | |
| Band 1 | Band 2 | Band 3 | Band 4 | Band 5 | Band 6 |
| £17.00 | £21.00 | £25.00 | £32.00 | £38.00 | £50.00 |
| FR: Med Fabric: 100% Man-made Mechanism: Fixed PU FINISH // FABRIC FINISHES PU // RB CH CL BK GN RD | | | | | |

CALYPSO HB





• Deep cushioned seat and back upholstered in a tough wearing fabric

• Backrest angle can be fixed or set to free float with the user

Band 3

£23.00

CH2800PU // CALYPSO HB

CH2800 // CALYPSO HB

£15.00

Unlimited Fabric Upcharge

Fabric: 100% Man-made

Mechanism: PCB

Band 2

£19.00

• Permanent contact back (PCB) ensures user comfort for up to 8 hours

Seat Dimensions

D450 W470 H460 - 590 W450 H500

D450 W470 H460 - 590 W450 H500

Band 4

£30.00

PU FINISH // FABRIC FINISHES





Back Dimensions

Band 5

£36.00



RRP

£129.00

£129.00

Band 6

£48.00



- Asynchro mechanism allows independent adjustment of height, back and
- Backrest angle can be fixed or set to free float with the user

| | | Seat Dimer | nsions | Back Dimensions | RRP |
|---|----------------|------------|--------------|------------------------|---------|
| CH2801PU CALYPSO H | | D450 W47 | 0 H460 - 590 | W450 H500 | £150.00 |
| CH2801 // CALYPSO H | B DELUXE | D450 W470 | 0 H460 - 590 | W450 H500 | £150.00 |
| Unlimited F | abric Upcharge | | | | |
| Band 1 | Band 2 | Band 3 | Band 4 | Band 5 | Band 6 |
| £15.00 | £19.00 | £23.00 | £30.00 | £36.00 | £47.00 |
| FR: Med Fabric: 100% Man-made PU / RB CH CL BK GN RD | | | | | |

CALYPSO MESH



- High mesh back operator chair with a PCB mechanism and a range of arm options (see page 168 for arm options)
- Permanent contact back (PCB) ensures user comfort for up to 8 hours

| | | Seat Dimensi | ons | Back Dimensions | RRP |
|--------------------------|--------------|--------------|------------|------------------------|---------|
| CH2803 // CALYPSO MES | Н | D450 W470 | H460 - 590 | W450 H500 | £214.00 |
| Unlimited Fab | ric Upcharge | | | | |
| Band 1 | Band 2 | Band 3 | Band 4 | Band 5 | Band 6 |
| £15.00 | £19.00 | £23.00 | £30.00 | £36.00 | £47.00 |

Fabric: Mesh / 100% Man-made Mechanism: PCB

Mechanism: Asynchro

FABRIC FINISHES











159

ZOOM MB



















- Deep cushioned seat and back upholstered in a tough wearing fabric
- · Fixed back mechanism
- · Height adjustable seat
- For arm options see page 168

| | Seat Dimensions | Back Dimensions | RRP |
|-----------------------------|----------------------|-----------------|---------|
| CH0709 // ZOOM MB | D445 W460 H490 - 620 | W435 H410 | £118.00 |

Fabric: 100% Man-made

FABRIC FINISHES







ZOOM HB









- Deep cushioned seat and back upholstered in a tough wearing fabric
- · Fixed back mechanism
- · Height adjustable seat
- For arm options see page 168

| | Seat Dimensions | Back Dimensions | RRP |
|-----------------------------|----------------------|-----------------|---------|
| CH0707 // ZOOM HB | D445 W460 H490 - 620 | W435 H500 | £118.00 |

Fabric: 100% Man-made Mechanism: Fixed

FABRIC FINISHES





ZOOM ANTI TAMPER





- Deep cushioned seat and back upholstered in a tough wearing fabric
- Fixed back with solid steel support bar for maximum strength
- · Height adjustable seat
- For arm options see page 168

| | Seat Dimensions | Back Dimensions | RRP |
|------------------|----------------------|-----------------|---------|
| CH0702 // | | | |
| ZOOM ANTI TAMPER | D445 W460 H490 - 620 | W435 H410 | £137.00 |

Fabric: 100% Man-made Mechanism: Fixed









ZOOM VISITOR







- Sturdy powder coated black metal base
- Fixed back with solid steel support bar for maximum strength
- Plastic skids on base to avoid floor marking
- For arm options see page 168

| | Seat Dimensions | Back Dimensions | KKP |
|---------------------------|-----------------|-----------------|---------|
| CH0710 // COOM VISITOR | D440 W455 H490 | W435 H420 | £169.00 |

FR: Med Fabric: 100% Man-made FABRIC FINISHES







161

LAPIS











- Seat angle adjustment from sitting to perch
- D-kit footrest as standard
- Ideal for use with sit stand desking

| | Seat Dimensions | Back Dimensions | RRP |
|--------------------|----------------------|-----------------|---------|
| CH0510 // LAPIS | D340 W475 H580 - 780 | W410 H450 | £401.00 |

FR: Low Fabric: Polyurethane Mechanism: Fixed back

FINISHES









FACTORY





FACTORY HIGH











- Versatile chair designed for assembly lines, science labs, factories
- Hard wearing, wipe clean, polyurethane seat and back
- Height adjustable seat

| | Seat Dimensions | Back Dimensions | RRP |
|----------------------|----------------------|-----------------|---------|
| CH0504 // FACTORY | D435 W470 H500 - 630 | W415 H310 | £224.00 |

Fabric: Polyurethane









FACTORY II

164





- Versatile chair designed for assembly lines, science labs, factories and workshops
- Hard wearing, wipe clean, polyurethane seat and back
- · Height adjustable seat and backrest with PCB mechanism

| | Seat Dimensions | Back Dimensions | RRP |
|------------|----------------------|-----------------|---------|
| CH0505 // | | | |
| FACTORY II | D435 W470 H500 - 630 | W415 H310 | £245.00 |

Fabric: Polyurethane Mechanism: PCB







- Versatile chair designed for assembly lines, science labs, factories
- · Hard wearing, wipe clean, polyurethane seat and back
- Static or adjustable high rise draughtsman kit increases seat height to a maximum 830 mm

| | Seat Dimensions | Back Dimensions | RRP |
|---|----------------------|-----------------|---------|
| CH0504 + AC1014 // FACTORY HIGH STATIC | D435 W470 H700 - 830 | W415 H310 | £256.00 |
| CH0504 + AC1042 // FACTORY HIGH ADJUSTABLE | D435 W470 H590 - 850 | W415 H310 | £320.00 |

FR: Low Fabric: Polyurethane Mechanism: Fixed D-kit: Static / adjustable

FINISH



115^{KG}

FACTORY II HIGH

* Static D-kit shown







- Versatile chair designed for assembly lines, science labs, factories and workshops
- Hard wearing, wipe clean, polyurethane seat and back with PCB mechanism
- Static or adjustable high rise draughtsman kit increases seat height to a maximum 850 mm

| | Seat Dimensions | Back Dimensions | RRP |
|--|----------------------|-----------------|---------|
| CH0505 + AC1014 // FACTORY II HIGH STATIC | D435 W470 H700 - 830 | W415 H310 | £277.00 |
| CH0505 + AC1042 // FACTORY II HIGH ADJUSTABLE | D435 W470 H590 - 850 | W415 H310 | £341.00 |

FINISH

ВК

165

ZOOM MB FIXED D-KIT







- Static high rise draughtsman kit increases seat height to a maximum 870 mm
- Supplied with glides

| | Seat Dimensions | Back Dimensions | RRP |
|---|----------------------|-----------------|---------|
| CH0709 + AC1014 // ZOOM MB FIXED D-KIT | D445 W460 H730 - 870 | W435 H410 | £198.00 |

Fabric: 100% Man-made

FABRIC FINISHES







ZOOM MB ADJUSTABLE D-KIT





- Adjustable high rise draughtsman kit increases seat height to a maximum 865 mm
- Adjustable foot-ring
- · Supplied with glides

| | Seat Dimensions | Back Dimensions | RRP |
|--|----------------------|------------------------|---------|
| CH0709 + AC1042 // ZOOM MB ADJUSTABLE D-KIT | D445 W460 H610 - 865 | W435 H410 | £240.00 |
| | | | |
| | | | |
| | | FABRIC FINISHES | |

Fabric: 100% Man-made Mechanism: Fixed

RB CH CL

CONCEPT MB FIXED D-KIT





- Static high rise draughtsman kit increases seat height to a maximum 835 mm
- Supplied with glides

| | | Seat Dimer | nsions | Back Dimensions | RRP |
|---------------------------------------|-----------------------------|------------|--------------|------------------------|---------|
| CH0803 + | AC1014 // MB FIXED D-KIT | D475 W47 | 0 H705 - 835 | W420 H400 | £261.00 |
| Unlimited | Fabric Upcharge | | | | |
| Band 1 | Band 2 | Band 3 | Band 4 | Band 5 | Band 6 |
| £17.00 | £22.00 | £26.00 | £32.00 | £39.00 | £50.00 |
| FR: Med | | | | FABRIC FINISHES | |
| FR: Med Fabric: 100% Mechanism: | 7 | | | RB CH CL | . ВК |

CONCEPT MB ADJUSTABLE D-KIT





- Adjustable high rise draughtsman kit increases seat height to a maximum 830 mm
- Adjustable foot-ring
- · Supplied with glides

| | | Seat Dim | ensions | Back Dimension | s RRP |
|--------------------|------------------------------|---------------|---------------|-----------------|---------|
| CH0803 + CONCEPT N | AC1042 // MB ADJUSTABLE I | D-KIT D475 W4 | 70 H585 - 830 | W420 H400 | £304.00 |
| Unlimited I | Fabric Upcharge | | | | |
| Band 1 | Band 2 | Band 3 | Band 4 | Band 5 | Band 6 |
| £17.00 | £22.00 | £26.00 | £32.00 | £39.00 | £50.00 |
| | | | | | |
| | | | | FABRIC FINISHES | |
| FR: Med | | | | | |

Fabric: 100% Man-made Mechanism: PCB





115^{KG}



OPERATOR CHAIR ARMS







1D ADJUSTABLE ARMS

| |
|------|

AC1041





AC1046

Description

£49.00

5YR COMPONENT GUARANTEE

£70.00



5YR COMPONENT GUARANTEE

CALYPSO II & CONCEPT ARMS





| | Description | RRP |
|--------|------------------------|--------|
| AC1034 | CHROME ADJUSTABLE ARMS | £76.50 |









FOLDING ARMS

| | 7 | |
|--|---|--|
| | | |
| | | |

| | Description | RRP |
|--------|--------------------|--------|
| AC1040 | 1D ADJUSTABLE ARMS | £55.00 |

| 211 |
|-----|
| BK |
| |

AC1082

ACCESSORIES

5 STAR BASES





| | Description | RRP | | Description | RRP |
|--------|-------------|--------|--------|-------------------------|--------|
| AC1024 | CHROME BASE | £70.00 | AC1068 | POLISHED ALUMINIUM BASE | £86.00 |

RRP

£123.00

TECHNICAL



HI-RISE ADJUSTABLE KIT

| * | |
|-------------|--|
| Description | |

| 5 | L | |
|---|---|--|
| | T | |
| | • | |

RRP STATIC KIT AC1014 £81.00

// FACTORY CHAIRS

Your comfort and safety is our primary concern. We advise never to use the Factory range D-kits on any chair with a tilting seat, or to use anything other than the glides provided. Castors are not recommended with any draughtsman kit.

CASTO

AC1042







| | Description | RRP | | Description | RRP |
|--------|-------------------|--------|--------|------------------|--------|
| AC1030 | 11mm ONION GLIDES | £23.00 | AC1031 | 11mm FLAT GLIDES | £23.00 |



| | Description | RRP | | Description | RRP |
|--------|------------------|--------|--------|---------------------|--------|
| AC1031 | 11mm FLAT GLIDES | £23.00 | AC1050 | ANTI-STATIC CASTORS | £41.00 |







| | Description | RRP | | Description | RRP |
|--------|----------------------|--------|--------|------------------------|--------|
| AC1047 | BRAKE LOADED CASTORS | £55.00 | AC1048 | BRAKE UNLOADED CASTORS | £38.00 |

| | | Description | RRP |
|----|--------|----------------|--------|
| 00 | AC1058 | CHROME CASTORS | £49.00 |

169



| | Description | RRP |
|--------|-------------------|--------|
| AC1051 | SOFT TYRE CASTORS | £39.00 |

FLORENCE CHROME SIDE CHAIR















- Conference seating range available in a huge range of colours and fabrics
- Stylish chrome frames ensure these chairs look good through heavy usage
- · Plastic skid feet for stability and to avoid floor marking

| | | Seat Dime | nsions | Back Dimensions | RRP |
|------------------------------|-----------------|-----------|--------|-----------------|---------|
| CH3511 // CHROME S | IDE CHAIR | D490 W47 | 0 H490 | W450 H340 | £192.00 |
| Unlimited | Fabric Upcharge | | | | |
| Band 1 | Band 2 | Band 3 | Band 4 | Band 5 | Band 6 |
| £19.00 | £24.00 | £29.00 | £36.00 | £43.00 | £56.00 |
| FR: Med Fabric: 100% | or iair illace | | | FABRIC FINISHES | |
| Storage: Star Arms: Fixed | cks 4 | | | ВК | |

FLORENCE CHROME ARMCHAIR











- Conference seating range available in a huge range of colours and fabrics
- Stylish chrome frames ensure these chairs look good through heavy usage
- Plastic skid feet for stability and to avoid floor marking

| | | Seat Dimer | nsions | Back Dimensions | RRP |
|------------------------|----------------|------------|--------|------------------------|---------|
| CH3509 // CHROME AR | MCHAIR | D490 W47 | 0 H490 | W450 H340 | £214.00 |
| Unlimited Fa | abric Upcharge | | | | |
| Band 1 | Band 2 | Band 3 | Band 4 | Band 5 | Band 6 |
| £19.00 | £24.00 | £29.00 | £36.00 | £43.00 | £56.00 |
| | | | | | |
| FR: Med | Man-made | | | FABRIC FINISHES | |

Storage: Stacks 4 Arms: Fixed







FLORENCE SIDE CHAIR















- Conference seating range available in a huge range of colours and fabrics
- · Stylish black frames ensure these chairs look good through heavy usage
- · Plastic skid feet for stability and to avoid floor marking

| | | nsions | Back Dimensions | RRP |
|---------------|----------|--------------------------------|----------------------|--|
| | D490 W47 | 0 H490 | W450 H340 | £182.00 |
| bric Upcharge | | | | |
| Band 2 | Band 3 | Band 4 | Band 5 | Band 6 |
| £24.00 | £29.00 | £36.00 | £43.00 | £56.00 |
| | Band 2 | bric Upcharge Band 2 Band 3 | Band 2 Band 3 Band 4 | bric Upcharge Band 2 Band 3 Band 4 Band 5 |

Fabric: 100% Man-made Storage: Stacks 4





FLORENCE ARMCHAIR



Arms: Fixed



- Conference seating range available in a huge range of colours and fabrics
- Stylish black frames ensure these chairs look good through heavy usage
- · Plastic skid feet for stability and to avoid floor marking

| | | Seat Dime | nsions | Back Dimensions | RRP |
|-------------------------|-----------------|-----------|--------|------------------------|---------|
| CH3508 // ARMCHAIR | | D490 W47 | 0 H490 | W450 H340 | £203.00 |
| Unlimited F | Fabric Upcharge | | | | |
| Band 1 | Band 2 | Band 3 | Band 4 | Band 5 | Band 6 |
| £19.00 | £24.00 | £29.00 | £36.00 | £43.00 | £56.00 |
| FR: Med Fabric: 100% | Man made | | | FABRIC FINISHES | |
| Storage: Stac | | | | вк | |

FLORENCE PLASTIC SIDE CHAIR





- Conference seating range available in a huge range of colours and fabrics
- Stylish black or chrome frames ensure these chairs look good through
- Plastic skid feet for stability and to avoid floor marking

| | Seat Dimensions | Back Dimensions | RRP |
|--|-----------------|-----------------|---------|
| CH3514 // PLASTIC SIDE CHAIR | D470 W460 H490 | W440 H300 | £150.00 |
| CH3515 // CHROME PLASTIC SIDE CHAIR | D470 W460 H490 | W440 H300 | £161.00 |

Material: Polypropylene Storage: Stacks 4



FLORENCE PLASTIC ARMCHAIR





- Conference seating range available in a huge range of colours and fabrics
- Stylish black or chrome frames ensure these chairs look good through heavy usage
- · Plastic skid feet for stability and to avoid floor marking

| Seat Dimensions | Back Dimensions | RRP |
|-----------------|-----------------|--------------------------|
| D470 W460 H490 | W440 H300 | £171.00 |
| D470 W460 H490 | W440 H300 | £182.00 |
| | D470 W460 H490 | D470 W460 H490 W440 H300 |

Material: Polypropylene Storage: Stacks 4 Arms: Fixed

FINISH

173

PAVILION ARMCHAIR























- Sturdy chrome frame
- · Plastic skid feet for stability and to avoid floor marking

| CH0529 // PU ARMCHAIR D485 W490 H500 W475 H410 | £240.00 |
|--|---------|

FR: Med Fabric: Leather look Storage: Stacks 3

FINISH вк







PAVILION SIDE CHAIR





- Sturdy chrome frame
- · Plastic skid feet for stability and to avoid floor marking

| | Seat Dimensions | Back Dimensions | RRP |
|----------------------------|-----------------|-----------------|---------|
| CH0528 // PU SIDE CHAIR | D485 W490 H500 | W475 H410 | £187.00 |
| | | | |

Fabric: Leather look Storage: Stacks 3



PAVILION FABRIC SIDE CHAIR





- · Sturdy chrome frame
- · Plastic skid feet for stability and to avoid floor marking

| | Seat Dimensions | Back Dimensions | RRP |
|--------------------------------|-----------------|-----------------|---------|
| CH0527 // FABRIC SIDE CHAIR | D485 W490 H500 | W475 H410 | £187.00 |

Fabric: 100% Man-made Storage: Stacks 3

FABRIC FINISHES







JUPITER CHROME SIDE CHAIR









JUPITER SIDE CHAIR











- · A stylish family of mesh-backed conference seating
- · Plastic skid feet for stability and to avoid floor marking

| | Seat Dimensions | Back Dimensions | RRP |
|--------------------------------|-----------------|-----------------|--------|
| CH0785 // CHROME SIDE CHAIR | D460 W465 H485 | W450 H300 | £97.00 |

Fabric: Mesh / 100% Man-made Storage: Stacks 4

FABRIC FINISH

115^{KG}





- · Plastic skid feet for stability and to avoid floor marking

| | Seat Dimensions | Back Dimensions | RRP |
|-------------------------|-----------------|-----------------|--------|
| CH0787 // SIDE CHAIR | D460 W465 H485 | W450 H300 | £86.00 |

Fabric: Mesh / 100% Man-made Storage: Stacks 4



вк

JUPITER CHROME ARMCHAIR





- · A stylish family of mesh-backed conference seating
- Curved mesh back for comfort
- · Plastic skid feet for stability and to avoid floor marking

| | Seat Dimensions | Back Dimensions | RRP |
|------------------------------|-----------------|-----------------|---------|
| CH0784 // CHROME ARMCHAIR | D460 W465 H485 | W450 H300 | £108.00 |

Fabric: Mesh / 100% Man-made Storage: Stacks 4 Arms: Fixed

FABRIC FINISH



JUPITER ARMCHAIR





- · A stylish family of mesh-backed conference seating
- Curved mesh back for comfort
- Plastic skid feet for stability and to avoid floor marking

| | Seat Dimensions | Back Dimensions | RRP |
|-----------------------|-----------------|-----------------|--------|
| CH0786 // ARMCHAIR | D460 W465 H485 | W450 H300 | £97.00 |

FR: Low Fabric: Mesh / 100% Man-made Storage: Stacks 4 Arms: Fixed

FABRIC FINISH

177



CLUB









CLUB WOOD









- · Cushioned seat and back for added comfort
- Robust black frame
- Available in 8 stocked finishes & unlimited fabrics

| | | Seat Dimer | sions | Back Dimensions | RRP |
|-------------------------------------|--------|----------------|--------------|------------------------|--------|
| CH0500 // CLUB | | D415 W475 | 5 H485 | W475 H310 | £68.00 |
| CH0500PU // CLUB PU | , | D415 W475 | 5 H485 | W475 H310 | £74.00 |
| Unlimited Fal | | | | | |
| Band 1 | Band 2 | Band 3 | Band 4 | Band 5 | Band 6 |
| £15.00 | £19.00 | £22.00 | £28.00 | £34.00 | £43.00 |
| FR: Med Fabric: 100% Man-made | PU F | INISHES // FAE | RIC FINISHES | CL RK GN | N RD |



- · Light wooden back and seat
- · Robust chrome frame
- · Plastic skid feet for stability and to avoid floor marking

| | Seat Dimensions | Back Dimensions | RRP |
|------------------------|-----------------|-----------------|--------|
| CH1505 // CLUB WOOD | D420 W465 H445 | W465 H340 | £92.00 |
| | | | |

FR: Low Material: Wood veneer Storage: Stacks 8

FINISH

CLUB CHROME







- · Robust chrome frame
- Available in 8 stocked finishes & unlimited fabrics

| | | Seat Dimer | sions | Back Dimensions | RRP |
|-------------------------------------|----------------------|----------------|--------------|-----------------|--------|
| CH0503 // CLUB CHROM | 1E | D415 W475 | 5 H485 | W475 H310 | £70.00 |
| CH0503PU / | | D415 W475 | 5 H485 | W475 H310 | £76.00 |
| Unlimited Fa | bric Upcharge Band 2 | Band 3 | Band 4 | Band 5 | Band 6 |
| £15.00 | £19.00 | £22.00 | £28.00 | £34.00 | £43.00 |
| FR: Med Fabric: 100% Man-made | | INISHES // FAE | RIC FINISHES | CL BK G | N RD |

CLUB CANTEEN





- Wipe clean, polypropylene seat and back
- Robust, powder coated, black frame

| Seat Dimensions Back Dimens | sions KKP |
|--|-----------|
| CH0506 // CLUB CANTEEN D390 W460 H450 W470 H320 | £68.00 |

Material: Polypropylene Storage: Stacks 8

FINISHES



E&EO. All items are subject to VAT, where applicable.

179



AC1054

CLUB ACCESSORIES



SUMMIT SIENNA









| Description | RRP |
|-------------|--------|
| CLUB ARMS | £49.00 |



| | Description | RRP |
|--------|--------------|-------|
| AC1013 | PLASTIC LINK | £9.00 |





| | Dimensions | RRP |
|-------------------------------------|-----------------|--------|
| AC1043 // PLASTIC WRITING TABLET | D195 - 262 W348 | £74.00 |



| | Dimensions | RRP |
|-------------------------------|------------|--------|
| AC1055 // UNIVERSAL TABLET | D195 W325 | £76.00 |











SUMMIT MEETING



- · Cushioned seat and back for added comfort
- Chrome cantilever frame

| | Seat Dimensions | Back Dimensions | RRP |
|-----------------------------|-----------------|-----------------|---------|
| CH0501 // SUMMIT MEETING | D470 W490 H510 | W480 H260 | £150.00 |

Fabric: 100% Man-made Storage: Stacks 4

RB CH

FABRIC FINISHES







- Robust folding chairs ideal for schools, private and public sectors
- Upholstered back and seat

FR: Med

Fabric: 100% Man-made

• Sturdy black metal frame with easy carrying handle

| | Seat Dimensions | Back Dimensions | KKP |
|----------------------------|-----------------|-----------------|---------|
| CH1519 // SUMMIT SIENNA | D420 W420 H480 | W420 H230 | £113.00 |

FABRIC FINISHES







SUMMIT BANQUET



- High fabric back with handle to aid easy setup and movement
- · Powder-coated black metal frame

| | Seat Dimensions | Back Dimensions | RRP |
|-----------------------------|-----------------|-----------------|--------|
| CH0519 // SUMMIT BANQUET | D390 W420 H470 | W350 H330 | £81.00 |

Fabric: 100% Man-made Storage: Stacks 4

FABRIC FINISHES







181

ROME SKID ARMCHAIR













- An armchair with clean angular styling and built-in arms
- Hard-wearing PP seat and back with a chrome skid frame
- · Clear plastic feet to avoid floor marking

| | Seat Dimensions | Back Dimensions | RRP |
|---------------------------------|-----------------|-----------------|---------|
| CH7002 // ROME SKID ARMCHAIR | D460 W460 H450 | W460 H360 | £118.00 |

FR: Low Material: Polypropylene Arms: Fixed Storage: Stacks 5

FINISHES















ROME SKID SIDE CHAIR







- A side chair with clean angular styling and a skid base
- Hard-wearing PP seat and back with a chrome skid frame
- · Clear plastic feet to avoid floor marking

| | Seat Dimensions | Back Dimensions | RRP |
|-----------------------------------|-----------------|-----------------|---------|
| CH7003 // ROME SKID SIDE CHAIR | D460 W460 H450 | W460 H360 | £108.00 |

Material: Polypropylene Storage: Stacks 5







TORNADO





- · Fully welded chrome frame
- · Plastic skid feet aid stability and prevent floor marking

| | Seat Dimensions | Back Dimensions | RRP |
|----------------------|-----------------|-----------------|--------|
| CH5300 // TORNADO | D430 W450 H450 | W450 H400 | £92.00 |

Material: Polypropylene Storage: Stacks 6

FINISHES







183

ADAPT SIDE CHAIR





ADAPT HIGH CHAIR









- A colourful, modern chair with a chrome 4 leg base
- Easy clean, durable plastic seat
- Stacks 4 high

| | Seat Dimensions | Back Dimensions | RRP |
|-------------------------------|-----------------|------------------------|---------|
| CH2101 // ADAPT SIDE CHAIR | D400 W415 H470 | W385 H370 | £129.00 |

FR: Low Material: Polypropylene Storage: Stacks 4

FINISHES









ADAPT SKID











- A colourful, modern chair with a skid base
- Easy clean, durable plastic seat
- Stacks 4 high

| | Seat Dimensions | Back Dimensions | RRP |
|-------------------------|-----------------|-----------------|---------|
| CH2102 // ADAPT SKID | D400 W415 H470 | W385 H370 | £129.00 |

Material: Polypropylene Storage: Stacks 4









- A colourful, modern high chair with chrome legs
- Easy clean, durable plastic seat
- Stacks 3 high

| | Seat Dimensions | Back Dimensions | RRP |
|------------------|-----------------|-----------------|---------|
| CH2103 // | | | |
| ADAPT HIGH CHAIR | D400 W415 H775 | W385 H370 | £182.00 |

FR: Low Material: Polypropylene Storage: Stacks 3










185



TWILIGHT





DUSK











- Wipe clean, polypropylene seat and back
- · Supplied with integrated linking feet as standard
- Stackable up to 4 high or 25 high on a trolley

| | Seat Dimensions | Back Dimensions | RRP |
|-----------------------|-----------------|-----------------|---------|
| CH0507 // TWILIGHT | D440 W425 H440 | W460 H245 | £118.00 |

Materials: Polypropylene Storage: Stacks 25

FINISH



115^{KG}

TWILIGHT + WRITING TABLET





- Wipe clean, polypropylene seat and back
- Linking feet
- Folding, adjustable arm tablet

| | Dimensions | RRP |
|---|------------|---------|
| CH0507 + AC0507 // TWILIGHT + WRITING TABLET | D250 W290 | £199.00 |
| | | |
| | | |

FR: Low Materials: Polypropylene





- Wipe clean, polypropylene seat and back
- Supplied with integrated linking feet as standard

| | Seat Dimensions | Back Dimensions | RRP |
|-------------------|----------------------|-----------------|---------|
| CH2580 // DUSK | D530 W490 H500 - 600 | W500 H690 | £101.00 |

FR: Low Materials: Polypropylene Storage: Stacks 5

FINISHES







TROLLEYS



| | Capacity | RRP |
|-------------------------------|-----------|---------|
| AC0508 // TWILIGHT TROLLEY | 25 chairs | £293.00 |
| AC2580 // DUSK TROLLEY | 30 chairs | £351.00 |
| | | |

FINISH



187

CHESTER WOODEN LEG











- Easy clean seat
- Round wooden 4 leg base

| | Seat Dimensions | Back Dimensions | RRP |
|-------------------------|-----------------|------------------------|--------|
| CH2511 // WOODEN LEG | D520 W520 H420 | W430 H380 | £91.00 |

FR: Low Material: Polypropylene

FINISHES





115^{KG}





CHESTER WIRE BASE





- 4 leg wire base

| | Seat Dimensions | Back Dimensions | RRP |
|-------------------------------|-----------------|-----------------|---------|
| CH2512 // WIRE BASE CH2512 | D520 W520 H420 | W430 H380 | £101.00 |
| | | | |

FR: Low Material: Polypropylene







E&EO. All items are subject to VAT, where applicable.



WH

CHESTER SPIDER BASE





- Easy clean seat
- Chrome spider base with castors

| | Seat Dimensions | Back Dimensions | RRP |
|--------------------------|----------------------|-----------------|---------|
| CH2513 // SPIDER BASE | D520 W520 H450 - 510 | W430 H380 | £101.00 |

FR: Low Material: Polypropylene Mechanism: Fixed

FINISHES









ARIEL II CHROME LEG















- Easy clean seat and chrome 4 leg base
- · Revised seat shell to aid posture and comfort
- Stacks 4 high

| | Seat Dimensions | Back Dimensions | RRP |
|---------------------------|-----------------|------------------------|---------|
| CH2507 // CHROME 4-LEG | D370 W380 H440 | W430 H470 | £145.00 |

Material: Polypropylene Storage: Stacks 4

FINISHES











ARIEL II WOODEN LEG



- Easy clean seat and round wooden 4 leg base
- Revised seat shell to aid posture and comfort

| | Seat Dimensions | Back Dimensions | RRP |
|-------------------------|-----------------|-----------------|---------|
| CH2508 // WOODEN LEG | D370 W380 H440 | W430 H470 | £155.00 |

FR: Low Material: Polypropylene



FINISHES





ARIEL II SPIDER BASE





- Easy clean seat and white spider base with castors
- Revised seat shell to aid posture and comfort

| | Seat Dimensions | Back Dimensions | RRP |
|--|----------------------|--------------------|--------|
| CH2509 // SPIDER BASE | D370 W380 H410 - 475 | W430 H470 | £155.0 |
| FR: Low Material: Polypropylene Mechanism: Fixed | | FINISHES GR WH RD | BU |

ARIEL II WIRE BASE





- Easy clean seat and round wooden 4 leg base with black wire detailing
- Revised seat shell to aid posture and comfort

| | Seat Dimensions | Back Dimensions | RRP |
|------------------------|-----------------|-----------------|---------|
| CH2510 // WIRE BASE | D370 W380 H440 | W430 H470 | £155.00 |

FINISHES







191

E&EO. All items are subject to VAT, where applicable.

FR: Low

Material: Polypropylene

PICASSO CONTRACT















- · Chrome frame with plastic feet
- Stackable up to 4 high
- Welded frame
- Suitable for cafe and canteens

| | Seat Dimensions | Back Dimensions | RRP |
|----------------------|-----------------|-----------------|---------|
| CH0672BE // BEECH | D420 W440 H480 | W435 H420 | £118.00 |

Material: Wood veneer Storage: Stacks 4









PICASSO CONTRACT





- Chrome frame with plastic feet
- Stackable up to 4 high
- Welded frame
- · Suitable for cafe and canteens

| | Seat Dimensions | Back Dimensions | RRP |
|-----------------------|-----------------|------------------------|---------|
| CH0672WA // WALNUT | D420 W440 H480 | W435 H420 | £118.00 |
| | | | |
| | | | |
| | | | |

Material: Wood veneer Storage: Stacks 4



E&EO. All items are subject to VAT, where applicable.

PICASSO CONTRACT





- Chrome frame with plastic feet
- Stackable up to 4 high
- Welded frame
- Suitable for cafe and canteens

| | Seat Dimensions | Back Dimensions | RRP |
|----------------------|-----------------|-----------------|---------|
| CH0672WH // WHITE | D420 W440 H480 | W435 H420 | £118.00 |
| | | | |

Material: High gloss lacquer Storage: Stacks 4

FINISH





REEF BEECH















- Fully welded steel frame and waterfall seat
- Matt or gloss lacquer-coated plywood seat for durability

| | Seat Dimensions | Back Dimensions | RRP |
|-------------|-----------------|------------------------|---------|
| CH0671BE // | D400 W200 H46F | W27E 11100 | 6130.00 |
| BEECH | D400 W390 H465 | W375 H190 | £129.00 |

FR: Low Material: Wood veneer Storage: Stacks 4

FINISH



REEF COLOUR





- Fully welded steel frame and waterfall seat
- Matt or gloss lacquer-coated plywood seat for durability

| | Seat Dimensions | Back Dimensions | RRP |
|---------------------|-----------------|-----------------|---------|
| CH0671 // COLOUR | D400 W390 H465 | W375 H190 | £129.00 |

FR: Low Material: Plywood coated matt lacquer / white in high gloss lacquer Storage: Stacks 4









REEF WALNUT







- Fully welded steel frame and waterfall seat
- Matt or gloss lacquer-coated plywood seat for durability

| | Seat Dimensions | Back Dimensions | RRP |
|-----------------------|-----------------|-----------------|---------|
| CH0671WA // WALNUT | D400 W390 H465 | W375 H190 | £129.00 |

Material: Wood veneer Storage: Stacks 4

FINISH





PICASSO LITE







ELLIPSE TRUMPET









- Distinctive stacking chair with a contemporary look
- Polished beech veneer seat and back
- Chrome frame with plastic feet

| | Seat Dimensions | Back Dimensions | RRP |
|------------------------------------|-----------------|------------------------|--------|
| CH0514BE // PICASSO LITE BEECH | D380 W440 H480 | W435 H400 | £86.00 |
| CH0514WA // PICASSO LITE WALNUT | D380 W440 H480 | W435 H400 | £92.00 |
| | | | |

FR: Low Material: Wood veneer Storage: Stacks 4

FINISHES



20^{MM}
TOP
THICKNESS





| | Dimensions | RRP |
|----------------------|----------------|---------|
| CH0676 // TRUMPET | D800 W800 H740 | £277.00 |

FINISHES

Material: Wood veneer / white in high gloss lacquer













- Plastic capped feet for stability
- Durable and easy-clean top
- Chrome legs

| | Dimensions | RRP |
|---------------------------|----------------|---------|
| CH0675 // I-LEG | D800 W800 H740 | £267.00 |

FINISHES

Material: Wood veneer / white in high gloss lacquer





STORK













- Sculpted seat and back with polished beech veneer finish
- Height adjustable seat
- Chrome trumpet base

| | Seat Dimensions | Back Dimensions | RRP |
|-------------------------|----------------------|-----------------|----------|
| CH0670 // HIGH CHAIR | D390 W405 H580 - 805 | W405 H245 | £235 .00 |

FR: Low Material: Wood veneer / white is high gloss lacquer Mechanism: Fixed

FINISHES





ASTRAL HIGH TABLE







- · Heavy flared base for stability
- Durable and easy-clean top
- Chrome trumpet base

|) |
|------|
| 7.00 |
| |

FR: Low Material: Wood veneer / white in high gloss lacquer







PICNIC

PCTL1680

PCTL1880 PCTL2000









HIGH TABLE

751 **£574.00**

| | Dimensions | | | RRP |
|----------|------------|-----|------|---------|
| | W | D | Н | |
| PCTH1680 | 1600 | 800 | 1111 | £627.00 |
| PCTH1880 | 1800 | 800 | 1111 | £638.00 |
| PCTH2000 | 2000 | 800 | 1111 | £712.00 |



36mm top thicknessHeavy duty frame

- 2 height options available



| | Dimensions | | RRP | |
|---------------------------|------------|-----|-----|---------|
| | W | D | Н | |
| PCB1435 (FITS 1600 TABLE) | 1400 | 350 | 421 | £415.00 |
| PCB1635 (FITS 1800 TABLE) | 1600 | 350 | 421 | £436.0 |
| PCB1835 (FITS 2000 TABLE) | 1800 | 350 | 421 | £447.00 |

STOCKED TOP FINISHES // FRAME FINISHES

















PLAZA WICKER





PLAZA TABLE

203



- Stylish open construction for comfort on sunny days
- Polished aluminium frame with wicker seat
- Sturdy and durable, for indoor or outdoor use

// NOTE: Not suitable for outdoor storage

| | Seat Dimensions | Back Dimensions | RRP |
|---------------------------|-----------------|-----------------|--------|
| CH0660 // PLAZA WICKER | D410 W435 H430 | W340 H390 | £91.00 |

FR: Low Material: Polypropylene / aluminium Storage: Stacks 8 Arms: Fixed

FINISHES







PLAZA ARMCHAIR











- · Polished aluminium frame
- Sturdy and durable, for indoor or outdoor use

// NOTE: Not suitable for outdoor storage

| | Seat Dimensions | | RRP |
|-----------------------|-----------------|-----------|--------|
| CH0653 // ARMCHAIR | D400 W435 H440 | W340 H390 | £74.00 |

FR: Low Material: Aluminium Storage: Stacks 8 Arms: Fixed




- Stylish round aluminium table to complement our range of chairs
- Polished aluminium top and base
- Sturdy and durable, for indoor or outdoor use

// NOTE: Not suitable for outdoor storage

| | Dimensions | RRP |
|-----------|----------------|---------|
| CH0651 // | | |
| TABLE | D600 W600 H700 | £118.00 |

FR: Low Material: Aluminium



MORPH FOLDING CHAIR





MORPH CIRCULAR FOLDING TABLE



£139.00

205



- Durable off-white folding chair with moulded handle and plastic feet
- · Sturdy dark grey metal legs and frame
- Wipe-clean surfaces and hinged folding mechanism

| | Seat Dimensions | Back Dimensions | RRP | |
|------------------------------|-----------------|-----------------|--------|--|
| OF0410WH // FOLDING CHAIR | D380 W480 H465 | W430 H310 | £60.00 | |

Material: Polypropylene Storage: Folding

FINISH



· Circular folding table with an off-white plastic top

- · Sturdy dark grey metal legs and frame
- · Wipe-clean top with rounded edges

FR: Low Material: Polypropylene Storage: Folding

OF0404WH // CIRCULAR FOLDING

FINISH

D1200 W1200 H750



MORPH RECTANGULAR FOLDING TABLE



| | Dimensions | RRP |
|----------------------------------|-----------------|---------|
| OF0403WH // 1200 TABLE | D600 W1200 H750 | £118.00 |
| OF0402WH // 1500 TABLE | D760 W1500 H750 | £139.00 |
| OF0401WH // 1830 TABLE | D760 W1830 H750 | £161.00 |

- Rectangular folding table with an off-white plastic top
- · Sturdy dark grey metal legs and frame
- Wipe-clean top with rounded edges

Material: Polypropylene Storage: Folding

FINISH



FOLDING CHAIR













- Folds flat neat and easy storage
- Comfortable contoured seat and back

| | Seat Dimensions | Back Dimensions | RRP |
|------------------------------|-----------------|-----------------|--------|
| TCFAFCLK // FOLDING CHAIR | D395 W395 H440 | W440 H460 | £41.00 |

FR: Low Material: Polypropylene FINISHES



FOLDING CHAIR TROLLEY







- East to control withn two swivel and two fixed castors
- Easy to assemble

| | Dimensions | RRP |
|-----------------------------------|------------------|---------|
| TC40T // 40 CAPACITY TROLLEY | D540 W1120 H1000 | £270.00 |
| TC70T // 70 CAPACITY TROLLEY | D1750 W790 H1100 | £450.00 |
| TC140T // 140 CAPACITY TROLLEY | D1750 W790 H2250 | £775.00 |











PHONIC HIGH ARMCHAIR



- An armchair with solid high arms and back to provide privacy and noise reduction while working
- · Optional power module ensures you can keep working
- · Stylish chrome feet

| | Seat Dimensions | Back Dimensions | RRP | Unlimi |
|-----------|-----------------|-----------------|-----------|--------|
| OF3901 // | | | | Band 1 |
| ARMCHAIR | D550 W550 H490 | W550 H850 | £1,274.00 | £1,274 |

| | Unlimited Fabric Upcharge | | | | | | |
|--|---------------------------|-----------|-----------|-----------|-----------|--------|--|
| | Band 1 | Band 2 | Band 3 | Band 4 | Band 5 | Band 6 | |
| | £1 274 00 | f1 382 00 | £1 594 00 | £1 700 00 | £1 806 00 | _ | |

FABRIC FINISH

 230^{KG}



FR: Subject to fabric selected Material: 100% Man-made

FR: Subject to fabric selected Material: 100% Man-made

PHONIC HIGH 2 SEATER



• A 2 seater sofa with solid high arms and back to provide

- privacy and noise reduction while working · Optional power module ensures you can keep working
- · Stylish chrome feet

| | Seat Dimensions | Back Dimensions | RRP |
|-----------|-----------------|-----------------|-----------|
| OF3902 // | | | |
| 2 SEATER | D550 W1100 H490 | W1100 H850 | £1,325.00 |

| Unlimited Fabric Upcharge | | | | | | |
|---------------------------|-----------|---------------|-----------|-----------|--------|--|
| Band 1 | Band 2 | Band 3 Band 4 | | Band 5 | Band 6 | |
| £1,274.00 | £1,488.00 | £1,700.00 | £1,912.00 | £2,124.00 | - | |

FABRIC FINISH



PHONIC HIGH 3 SEATER



- · A 3 seater sofa with solid high arms and back to provide privacy and noise reduction while working
- · Optional power module ensures you can keep working
- Stylish chrome feet

| | Seat Dimensions | Back Dimensions | RRP | Unlimited Fabric Upcharge | | | | | |
|-----------|-----------------|------------------------|-----------|---------------------------|-----------|-----------|-----------|-----------|--------|
| OF3903 // | | | | Band 1 | Band 2 | Band 3 | Band 4 | Band 5 | Band 6 |
| 3 SEATER | D550 W1650 H490 | W1650 H850 | £1,488.00 | £1,488.00 | £1,700.00 | £1,912.00 | £2,124.00 | £2,336.00 | - |

FR: Subject to fabric selected Material: 100% Man-made









- · A single leg table for use with the Phonic infill panel
- Supplied with all fittings needed

| | Dimensions | RRP | Unlimited I | Fabric Upcharge | e | | | |
|-----------------------------|------------------------|---------|-------------------|--------------------------|-------------------|-------------------|-------------------|--------|
| OF3903IW // INFILL PANEL | W1000 H1275 | £532.00 | Band 1 £532.00 | Band 2 £585.00 | Band 3 £691.00 | Band 4 £744.00 | Band 5 £797.00 | Band 6 |
| OF0903TAB // TABLE | D910 - 400 W1400 H1275 | £288.00 | | | | | | |

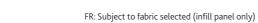


TABLE FINISHES **FABRIC FINISH**













PHONIC LOW ARMCHAIR







PHONIC LOW 3 SEATER







- · An armchair with solid arms and back to provide privacy
- · Optional power module ensures you can keep working
- Stylish chrome feet

| | Seat Dimensions | Back Dimensions | RRP | Unlimited Fabric Upcharge | | | | | | |
|-----------|-----------------|------------------------|-----------|---------------------------|-----------|-----------|-----------|-----------|--------|--|
| OF3900 // | | | | Band 1 | Band 2 | Band 3 | Band 4 | Band 5 | Band 6 | |
| ARMCHAIR | D550 W550 H450 | W550 H490 | £1,062.00 | £1.062.00 | £1,168.00 | £1,274.00 | £1,382.00 | £1,594.00 | - | |

FABRIC FINISH



FR: Subject to fabric selected Material: 100% Man-made

PHONIC LOW 2 SEATER



- privacy and noise reduction while working · Optional power module ensures you can keep working

· A 2 seater sofa with solid arms and back to provide

· Stylish chrome feet

| | Seat Dimensions | Back Dimensions | RRP | Unlimited Fabric Upcharge | | | | | | |
|-----------|-----------------|------------------------|------------|---------------------------|-----------|-----------|-----------|-----------|--------|--|
| OF3904 // | | | | Band 1 | Band 2 | Band 3 | Band 4 | Band 5 | Band 6 | |
| 2 SEATER | D550 W1040 H450 | W1040 H490 | £ 1,168.00 | £ 1,168.00 | £1,274.00 | £1,488.00 | £1,700.00 | £1,912.00 | - | |

- and noise reduction while working



- A 3 seater sofa with solid arms and back to provide privacy and noise reduction while working
- · Optional power module ensures you can keep working
- Stylish chrome feet

| | Seat Dimensions | Back Dimensions | RRP | Unlimited F | abric Upcharge | | | | |
|-----------|-----------------|------------------------|-----------|-------------|----------------|-----------|-----------|-----------|--------|
| OF3905 // | | | | Band 1 | Band 2 | Band 3 | Band 4 | Band 5 | Band 6 |
| 3 SEATER | D550 W1650 H450 | W1650 H490 | £1.382.00 | £1.382.00 | £1.488.00 | £1.700.00 | £1.912.00 | £2.124.00 | - |

FABRIC FINISH



FR: Subject to fabric selected Material: 100% Man-made

POWER MODULE



| | RRP |
|-----------------------------|---------|
| PM2BK // POWER MODULE | £177.00 |
| PMCB3M // 3M POWER CABLE | £25.00 |

- Circular power port to fit the Phonic range of acoustic meeting pods
- Featuring one UK plug socket and two USB sockets
- · Power module enables flexible working anywhere
- Supplied with all fixings needed

FABRIC FINISH



Power module cable: 1 x UK socket, 2 x smart charge, 500mm lead, 3m length

FINISH ВК

Material: 100% Man-made

FR: Subject to fabric selected

BUTTON ARMCHAIR



BUTTON 3 SEATER



- A chunky armchair with optional built-in power modules
- Coloured button upholstery detailing and silver feet complete the look
- Pair with a low table to complete your reception area

| | Seat Dimensions | Back Dimensions | RRP | Unlimited Fabric Upcharge | | | | |
|-----------|-----------------|------------------------|---------|---------------------------|---------|-----------|-----------|-----------|
| OF1701 // | | | | Band 1 | Band 2 | Band 3 | Band 4 | Band 5 |
| ARMCHAIR | D530 W600 H410 | W600 H340 | £824.00 | £824.00 | £903.00 | £1,009.00 | £1,115.00 | £1,327.00 |

FABRIC FINISH









BUTTON 2 SEATER

FR: Subject to fabric selected

Material: 100% Man-made



- A chunky 2 seater sofa with optional built-in power modules
- · Coloured button upholstery detailing and silver feet complete the look
- Pair with a low table to complete your reception area

| | Seat Dimensions | Back Dimensions | RRP | Unlimited Fabric Upcharge | | | | | | |
|-----------|-----------------|------------------------|-----------|---------------------------|-----------|-----------|-----------|-----------|--------|--|
| OF1702 // | | | | Band 1 | Band 2 | Band 3 | Band 4 | Band 5 | Band 6 | |
| 2 SEATER | D530 W1200 H410 | W1200 H340 | £1,062.00 | £1,062.00 | £1,168.00 | £1,382.00 | £1,488.00 | £1,594.00 | - | |

FABRIC FINISH



• A chunky 3 seater sofa with optional built-in power modules Coloured button upholstery detailing and silver feet complete the look · Pair with a low table to complete your reception area

| | Seat Dimensions | Back Dimensions | RRP | Unlimited Fabric Upcharge | | | | | |
|-----------|-----------------|------------------------|-----------|---------------------------|-----------|-----------|-----------|-----------|--------|
| OF1703 // | | | | Band 1 | Band 2 | Band 3 | Band 4 | Band 5 | Band 6 |
| 3 SEATER | D530 W1800 H410 | W1800 H340 | £1,274.00 | £1,274.00 | £1,488.00 | £1,700.00 | £1,912.00 | £2,124.00 | - |

FR: Subject to fabric selected Material: 100% Man-made







FR: Subject to fabric selected Material: 100% Man-made

TUX ARMCHAIR









| | Seat Dimensions | Back Dimensions | RRP |
|-----------------------|-----------------|-----------------|---------|
| OF0706 // ARMCHAIR | D530 W530 H450 | W530 H410 | £532.00 |

• Comfortable and plush armchair with chrome feet

- Deep foam seat and back
- Optional cushions available in 4 colours

FABRIC FINISHES











| | Seat Dimensions | Back Dimensions | RRP |
|-----------|-----------------|------------------------|---------|
| OF0707 // | | | |
| 3 SEATER | D530 W1600 H450 | W1600 H410 | £659.00 |

Deep foam seat and back

• Optional cushions available in 4 colours

FABRIC FINISHES





CUSHIONS



| | Dimensions | RRP | |
|-----------|---------------|--------|--|
| OF0708 // | | | |
| CUSHIONS | D34 W340 T120 | £17.00 | |

FR: Low Material: 100% Man-made FABRIC FINISHES









217

TUX 3 SEATER

FR: Low

FR: Low

Material: 100% Man-made

Material: 100% Man-made







ICEBERG ARMCHAIR



MOONSTONE ARMCHAIR





Seat Dimensions Back Dimensions RRP

£452.00

D530 W580 H450 W580 H360

· A modern leather-faced armchair with silver metal feet

· Deep cushions and arms



• A modern leather-faced armchair with silver metal feet

· Deep cushions and arms

| | Seat Dimensions | Back Dimensions | RRP |
|---------------|-----------------|------------------------|---------|
| MS1/BL/BLK // | D570 W530 H440 | W530 H380 | £672.00 |

FR: Low Fabric: Leather faced

OF0300BK //



вк

FINISH

| ₽ YR | |
|-------------|--|
| 5 | |
| COMPONENT | |
| GUARANTEE | |
| GUARANTEE | |





FR: Low Fabric: Leather faced





ICEBERG SOFA



· A modern leather-faced 2 seater sofa with silver metal feet

• Deep cushions and arms

MOONSTONE SOFA



Back Dimensions RRP

D570 W1100 H440 W1100 H380

· A modern leather-faced 2 seater sofa with silver metal feet

FINISH

вк

• Deep cushions and arms

Seat Dimensions Back Dimensions RRP OF0301BK // D530 W1090 H450 W1090 H360

FINISH



FR: Low Fabric: Leather faced

MS2/DBL/BLK //

TUB ARMCHAIR









TUB LEATHER LOOK ARMCHAIR







| | | - | I tu |
|--|--|---|------|
| | | | |
| | | | |
| | | | |

| A stylish and | comfortable ar | mchair unh | olstered ir | ı fabric |
|-------------------|-----------------|------------|-------------|----------|
| , toty tion and t | common table an | menan apm | | |

· Plush cushioned back with stylish stitching detail

| • | A s | tylish | and | comf | orta | ble | armc | hai | r up | hol | stered | in | fabi | ric |
|---|-----|--------|-----|------|------|-----|------|-----|------|-----|--------|----|------|-----|
| | | | | | | | | | | | | | | |

| | Seat Dimensions | Back Dimensions | RRP |
|-----------------------|-----------------|-----------------|---------|
| OF0201 // ARMCHAIR | D480 W460 H430 | W460 H345 | £293.00 |

- · A stylish and comfortable armchair upholstered in
- Plush cushioned back with stylish stitching detail

FABRIC FINISHES







FR: Med Fabric: Leather look

FINISH

вк

TUB SOFA

Fabric: 100% Man-made

OF0101 //

FR: Med



Back Dimensions

£293.00

D480 W460 H430 W460 H345

| | Seat Dimensions | Back Dimensions | RRP |
|--------------------------|-----------------|------------------------|---------|
| OF0100 // SOFA | D530 W950 H430 | W950 H345 | £532.00 |

waiting area or break room

· A comfortable and durable 2 seater sofa, ideal for any

· Plush cushioned back with stylish stitching detail



TUB LEATHER LOOK SOFA



| | Seat Dimensions | Back Dimensions | RRP |
|-----------|-----------------|-----------------|---------|
| OF0200 // | D530 W950 H430 | W950 H345 | £532.00 |









- · A comfortable and durable 2 seater PU sofa, ideal for
- · Plush cushioned back with stylish stitching detail

any waiting area or break room

FABRIC FINISHES







FR: Med Fabric: Leather look **FINISH**



Fabric: 100% Man-made

221

TUB LUX ARMCHAIR METAL



TUB LUX ARMCHAIR WOOD









D520 W500 H400 W410 H380

- Stylish tub armchair, available in 11 exciting colours
- Deep cushioned seat and back upholstered in PU





















Fabric: Leather look

OF2200ML // SOFA

Fabric: Leather faced

OF2201ML //

FR: Med

TUB LUX SOFA METAL



Back Dimensions RRP

£320.00

D520 W1070 H400 W1070 H380

Back Dimensions RRP

- · Stylish tub armchair, available in 11 exciting colours
- Deep cushioned seat and back upholstered in PU















• Stylish tub armchair, available in 11 exciting colours

• Deep cushioned seat and back upholstered in PU

| | Seat Dimensions | Back Dimensions | RRP |
|-------------|-----------------|-----------------|---------|
| OF2201WL // | | | |
| ARMCHAIR | D520 W500 H400 | W410 H380 | £320.00 |

FR: Med Fabric: Leather look

FINISHES



















TUB LUX SOFA WOOD



- · Stylish tub armchair, available in 11 exciting colours
- Deep cushioned seat and back upholstered in PU

| | Seat Dimensions | Back Dimensions | RRP |
|-------------|-----------------|-----------------|---------|
| OF2200WL // | D520 W1070 H400 | W1070 H380 | £550.00 |

Fabric: Leather faced










223



JADE







RUBY



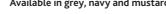




D540 W600 H390 W600 H440



Available in grey, navy and mustard



FABRIC FINISHES







OF0704 // ARMCHAIR

FR: Med

FR: Med

Fabric: 100% Man-made



| U | | | U |
|---|--|--|---|
| | | | |

| | Seat Dimensions | Back Dimensions | RRP |
|-----------------------|-----------------|-----------------|---------|
| OF0705 // ARMCHAIR | D490 W490 H400 | W570 H560 | £226.00 |









· Available in grey, navy and mustard

FABRIC FINISHES









· Available in grey, navy, mustard and red

FR: Med Fabric: 100% Man-made

OF0709 // ARMCHAIR

Seat Dimensions

D460 W500 H400 W410 H360

Back Dimensions RRP

£176.00

FABRIC FINISHES











Fabric: 100% Man-made



£236.00



GLACIER



OF0601//

FR: Med

Fabric: 100% Man-made

Seat Dimensions

D470 W610 H410 W610 H420

GLACIER TABLE



RRP

£134.00



Back Dimensions RRP

£214.00

£76.00

- · Fully-upholstered modular reception chair
- Generously upholstered seat and back, black plastic feet

FABRIC FINISHES

















GLACIER ARM



D650 W100 H600

- Single arm for the Glacier range of modular reception seating
- Fully upholstered and generously padded
- · Can be used as a left or right arm

// NOTE: Sold as singles

FABRIC FINISHES







FR: Med Fabric: 100% Man-made

- Square low table with light beech top and upholstered sides
- Ideal for use with Glacier chairs
- · Black plastic feet for stability

FABRIC FINISHES









RUBIC

Fabric: 100% Man-made

OF0603 // TABLE

FR: Med



D620 W620 H370

- · A comfortable and durable waiting room chair
- Deep foam seat and back with black metal legs

FABRIC FINISHES







Fabric: 100% Man-made

CHUNK

MADE TO COMPONENT GUARANTEE GUARANTEE GUARANTEE HOUR USAG



A cube-shaped foam seat for use in any flexible working environment

| | Dimensions | RRP | Unlimited | Fabric Upcharge | e | | | |
|-----------|----------------|---------|-----------|-----------------|---------|---------|---------|--------|
| OF1207 // | | | Band 1 | Band 2 | Band 3 | Band 4 | Band 5 | Band 6 |
| CHUNK | D510 W510 H515 | £320.00 | £320.00 | £346.00 | £399.00 | £452.00 | £479.00 | - |

FABRIC FINISH

FR: Subject to fabric selected

FR: Subject to fabric selected



BOW



An hourglass-shaped foam seat for use in any flexible working environment

| | Dimensions | RRP | Unlimited Fab | oric Upcharge | | | | |
|-----------|----------------|---------|---------------|---------------|---------|---------|---------|--------|
| OF1213 // | | | Band 1 | Band 2 | Band 3 | Band 4 | Band 5 | Band 6 |
| BOW | D510 W510 H515 | £320.00 | £320.00 | £346.00 | £399.00 | £452.00 | £479.00 | - |

ORB



A cylindrical foam seat for use in any flexible working environment

| | Dimensions | RRP | Unlimited |
|-----------|----------------|---------|-----------|
| OF1208 // | | | Band 1 |
| ORB | D510 W510 H515 | £320.00 | £320.00 |

 Unlimited Fabric Upcharge

 Band 1
 Band 2
 Band 3
 Band 4
 Band 5
 Band 6

 £320.00
 £346.00
 £399.00
 £452.00
 £479.00

FABRIC FINISH

115^{KG}
WEIGHT
TOLERANCE

FR: Subject to fabric selected

MOON



 A crescent moon-shaped foam seat for use in any flexible working environment

| | Dimensions | RRP |
|--------------------------|----------------|---------|
| OF1214 // MOON | D510 W510 H515 | £320.00 |

| Unlimited F | abric Upcharge | 2 | | | | |
|-------------|----------------|---------|---------|---------|--------|--|
| Band 1 | Band 2 | Band 3 | Band 4 | Band 5 | Band 6 | |
| £320.00 | £346.00 | £399.00 | £452.00 | £479.00 | - | |

FABRIC FINISH

FR: Subject to fabric selected

E&EO. All items are subject to VAT, where applicable.

229

JUPLO SIDE CHAIR



Seat Dimensions Back Dimensions RRP

£320.00

D520 W540 H420 W540 H520

- · A sturdy wood-framed reception chair
- · Generously upholstered seat and back
- · Polished wood frame

FABRIC FINISHES









FR: Med Fabric: 100% Man-made

OF0309 // SIDE CHAIR

JUPLO ARMCHAIR



| | Seat Dimensions | Back Dimensions | RRP |
|-----------------------|-----------------|-----------------|---------|
| OF0310 // ARMCHAIR | D520 W540 H420 | W540 H520 | £341.00 |

- A sturdy wood-framed reception armchair
- Generously upholstered seat and back
- Polished wood frame

FABRIC FINISHES





JUPLO SOFA



Back Dimensions RRP

£376.00

| A sturdy wood-framed reception so |
|---|
|---|

- · Generously upholstered seat and back
- · Polished wood frame

FR: Med

OF0313 //

Arms: Fixed

Fabric: 100% Man-made

Seat Dimensions

D520 W1080 H420 W1080 H520

FABRIC FINISHES







231







Fabric: 100% Man-made Arms: Fixed

RENOIR SIDE CHAIR









Seat Dimensions

D500 W420 H480 W410 H300

Back Dimensions RRP

£134.00

• Stylish wood framed chair suitable for conference rooms, reception areas and waiting rooms

- Generously upholstered seat and back
- · Polished wood frame
- Stackable up to 4 high

| Unlimited Fabric Uncharg |
|--------------------------|

| Unlimited Fabric Upcharge | | | | | | | | | |
|---------------------------|--------|--------|--------|--------|--------|--|--|--|--|
| Band 1 | Band 2 | Band 3 | Band 4 | Band 5 | Band 6 | | | | |
| £24.00 | £29.00 | £34.00 | £41.00 | £49.00 | £62.00 | | | | |

FR: Med Fabric: 100% Man-made Storage: Stacks 4

CH0705 // SIDE CHAIR

FABRIC FINISHES











RENOIR ARMCHAIR



| | Seat Dimensions | Back Dimensions | RRP |
|-----------|-----------------|------------------------|---------|
| CH0706 // | | | |
| ARMCHAIR | D510 W460 H480 | W410 H300 | £134.00 |









- Stylish wood framed armchair suitable for conference rooms, reception areas and waiting rooms
- Generously upholstered seat and back
- · Polished wood frame
- Stackable up to 4 high

| Unlimited Fabric Upcharge | | | | | | | | | |
|---------------------------|--------|--------|--------|--------|--------|--|--|--|--|
| Band 1 | Band 2 | Band 3 | Band 4 | Band 5 | Band 6 | | | | |
| £24.00 | £29.00 | £34.00 | £41.00 | £49.00 | £62.00 | | | | |

FABRIC FINISHES













CONTENTS

- 237 Nurture
- **239** Uni
- **241** Study
- **242** Titan
- 242 One Piece
- **245** 4-Leg
- **247** Skid
- 249 Teach & Move
- 251 High Chair
- 253 Stool
- **255** Swivel
- **257** T Bag
- 258 Link
- 260 Tables
- 263 Exam Desks & Trolley
- 265 IT Classroom Chairs
- 267 Lab Chairs
- **269** Teacher Furniture
- 270 Staffroom
- 271 Dining Hall Tables
- **273** Accessories



NURTURE



SWIVEL Overall Dimensions **Seat Dimensions**

D470 W470 H470

T-NUR-SWIVEL D560 W515 H875 D470 W470 H435 - 525

TOP FINISHES // FRAME FINISHES

Weight capacity: 115kg Storage: Stacks 4

4-LEG

T-NUR-4LEG



D560 W515 H875





Weight capacity: 115kg Mechanism: Fixed

TOP FINISHES // FRAME FINISHES









ABOUT NURTURE

Nurture is a wooden range of contemporary classroom, stacking, canteen and conference chairs that aim to improve educational and public spaces through a connection with nature. This connection is proven to increase rates of learning, concentration and attendance by 25%. The range is crafted in the UK from layers of premium hardwood veneer, faced with hard wearing laminate and finished with Danish oil. It is also FSC tree tick approved which ensures the process of making this chair is environmentally appropriate.

UNI















SKID

Overall Dimensions Seat Dimensions T-UNI-SKID D525 W550 H860 D460 W465 H430

SEAT FINISHES // FRAME FINISHES

Weight capacity: 115kg Storage: Stacks 5

4-LEG

T-UNI-4LEG



Overall Dimensions

D620 W545 H840





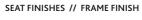




Seat Dimensions

D460 W465 H440



















4 LEG WITH ARM

Weight capacity: 115kg Storage: Stacks 5

Overall Dimensions Seat Dimensions T-UNI-4LEGARM D620 W545 H855 D460 W465 H445



Overall Dimensions Seat Dimensions T-UNI-HIGH D595 W510 H1115 D460 W465 H705

SEAT FINISHES // FRAME FINISHES























SWIVEL

Overall Dimensions Seat Dimensions T-UNI-SWIVEL D620 W545 H860 D460 W465 H470 - 590

Weight capacity: 115kg



SWIVEL + D-KIT

Overall Dimensions Seat Dimensions **T-UNI-SWIVEL+AC1080** D620 W545 H920 D460 W465 H530 - 830

SEAT FINISHES // FRAME FINISHES























Weight capacity: 115kg Storage: Stacks 5

T-STUDYBK

ВК

D525 W450 H460

Weight capacity: 115kg Storage: Stacks 5 D550 W500 H815

T-STUDY



D525 W450 H460

ABOUT STUDY

Study is a practical heavy-duty chair that is perfect for halls, canteens, meeting rooms and cafeterias. It has a breathable back, a tensile steel frame and a curved polypropylene shell. This chair is ideal when space is a priority as it stacks 5 high. Available in a variety of colours this is a stylish take on a regular multipurpose chair.

D550 W500 H815



TITAN ONE PIECE







SIZE 1 // AGES 3 - 4

Seat Dimensions D279 W275 H260 D320 W360 H513

SIZE 2 // AGES 4 - 6

Overall Dimensions Seat Dimensions D343 W363 H563 D279 W275 H310

Weight capacity: 97kg Storage: Stacks 15









Weight capacity: 97kg Storage: Stacks 15









SIZE 3 // AGES 6 - 8

Weight capacity: 107kg Storage: Stacks 15

Overall Dimensions Seat Dimensions D384 W435 H600 D331 W340 H350









SIZE 4 // AGES 8 - 11

Overall Dimensions Seat Dimensions D408 W435 H690 D331 W340 H380













SIZE 5 // AGES 11 - 14

Weight capacity: 115kg Storage: Stacks 15

Overall Dimensions Seat Dimensions D414 W370 H430









SIZE 6 // AGES 14+

Weight capacity: 158kg Storage: Stacks 15

Weight capacity: 107kg Storage: Stacks 15


Overall Dimensions Seat Dimensions D510 W482 H829











TITAN 4-LEG

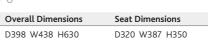






Weight capacity: 95kg





















Weight capacity: 95kg



SIZE 4 // AGES 8 - 11















SIZE 5 // AGES 11 - 14

Weight capacity: 140kg



















SIZE 6 // AGES 14+

| | Overall Dim | Seat [| Dimensi | ions | | | |
|------------------------|----------------|--------|---------|------|------|------|---|
| T16 | D495 W497 H820 | | | D406 | W423 | H460 | |
| | | | | | | | |
| | GN | В | P | R | 0 | | L |
| | | | | | | | |
| Weight capacity: 140kg | СВ | С | ВК | GR | BU | | |



TITAN SKID







SIZE 3

| IZE 3 // AGES | 5 - 8 | | SIZE 4 // AGES | 8 - 11 |
|----------------------|--------------------|-----------------|-----------------------|---------|
| | Overall Dimensions | Seat Dimensions | | Overall |
| 23 | D368 W507 H660 | D320 W387 H350 | T24 | D386 W |
| | GN B P | R O Y L | | G |
| eight capacity: 95kg | СВ С | | Weight capacity: 95kg | C |



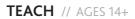
SIZE 5 // AGES 11 - 14

| SIZE 5 // AGES 1 | 1 - 14 | | SIZE 6 // AGES 1 | 14+ | |
|------------------------|--------------------|-----------------|------------------------|--------------------|-----------------|
| | Overall Dimensions | Seat Dimensions | | Overall Dimensions | Seat Dimensions |
| T25 | D456 W540 H806 | D406 W423 H430 | T26 | D477 W540 H836 | D406 W423 H460 |
| | GN B P | R O Y L | | GN B P | R O Y L |
| Weight capacity: 140kg | СВ С ВК | GR BU | Weight capacity: 140kg | CB C BK | GR BU |









| | Overall D | mensi | ons | Seat | Dimens | sions | | | Overal | ll Dimen |
|--|-----------|-------|-----|------|--------|-------|---|---|--------|----------|
| T300 | D900 W5 | 48 H8 | 45 | D406 | 5 W423 | H470 | | T301 | D460 | W475 H |
| Back dimensions: D403 H400 Tablet dimensions: D290/350 | GN | В | Р | R | 0 | Υ | L | | | GN |
| W548 H745 Storage dimensions: D330 W4 Weight capacity: 130kg | 90 CB | C | ВК | GR | BU | | | Back dimensions: W403 Weight capacity: 130kg | H400 | СВ |





MOVE // AGES 14+

| | Overal | ll Dim | ension | 5 | Seat I | Dimensi | ions | |
|---|----------------|--------|--------|------|--------|---------|------|--|
| T301 | D460 W475 H845 | | | D406 | W423 | H470 | | |
| | | GN | В | Р | R | 0 | Υ | |
| Back dimensions: W403 H40 Weight capacity: 130kg | 00 | СВ | С | ВК | GR | BU | | |



TITAN HIGH CHAIR















SIZE 3 // AGES 6 - 8



| SIZE 2 // AGES | 4 - 6 | | SIZE 3 // AGES | 6 - 8 | |
|-----------------------|--------------------|-----------------|-----------------------|--------------------|-----------------|
| | Overall Dimensions | Seat Dimensions | | Overall Dimensions | Seat Dimensions |
| T59 | D530 W550 H770 | D406 W423 H395 | T60 | D530 W550 H820 | D406 W423 H445 |
| | GN B P | R O Y L | | GN B P | R O Y L |
| Weight capacity: 95kg | CB C BK | GR BU | Weight capacity: 95kg | CB C BK | GR BU |





SIZE 4 // AGES 8 - 11

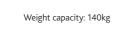
Seat Dimensions D530 W550 H920 D406 W423 H560

| Р | R | 0 | Υ | |
|---|---|---|---|--|



| Overall Dimensions | Seat Dimensions |
|--------------------|-----------------|
| D530 W550 H970 | D406 W423 H610 |
| | |











SIZE 6 // AGES 14+

| | Overall Din | nension | S | Seat I | Dimensi | ions | |
|------------------------|--------------------------------|---------|----|--------|---------|------|---|
| T63 | D530 W550 H1020 D406 W423 H685 | | | H685 | | | |
| | | | | | _ | _ | |
| | GN | В | Р | R | 0 | | L |
| | | | | | | | |
| Weight capacity: 140kg | СВ | С | ВК | GR | BU | ш | |



TITAN STOOL













SIZE 2 // AGES 4 - 6

Weight capacity: 97kg





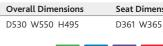






















SIZE 4 // AGES 8 - 11

Weight capacity: 97kg







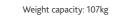






SIZE 5 // AGES 11 - 14

| | Overall Dimensions | Seat Dimensions |
|-----|--------------------|-----------------|
| T92 | D530 W550 H650 | D361 W365 H610 |
| | GN B | P R O L |











SIZE 6 // AGES 14+

| | Overall Dimen | sions | | Seat I | Seat Dimensions D361 W365 H685 P R O | | |
|------------------------|---------------|-------|---|----------------|--------------------------------------|---|--|
| T93 | D530 W550 H | 725 | | D361 W365 H685 | | | |
| | O | GN | В | Р | R | О | |
| Weight canacity: 107kg | • | СВ | С | ВК | GR | | |



TITAN SWIVEL



JUNIOR SWIVEL // AGES 6 - 11

| • | | | | | | |
|---|----------------------|----------------------|--|--|--|--|
| | Overall Dimensions | Seat Dimensions | | | | |
| T30 | D600 W600 H765 - 820 | D320 W387 H365 - 435 | | | | |
| | GN B P | R O Y L | | | | |
| Base diameter: 600 Weight capacity: 97kg | СВ С | | | | | |



SENIOR SWIVEL // AGES 11+

| | | Overall Dim | ension | s | Seat I | Dimens | ions | |
|-----|--|-------------|--------|-------|--------|--------|--------|-----|
| 435 | T35 | D600 W600 | H845 | - 930 | D406 | W423 | H435 - | 525 |
| | | | | | | | | |
| L | | GN | В | Р | R | 0 | | L |
| | | | | | _ | | | |
| | Base diameter: 600 Weight capacity: 107kg | СВ | С | ВК | GR | BU | | |



JUNIOR SWIVEL // AGES 6 - 11

| | Overall Dimensions | Seat Dimensions | | Overall Dime |
|---|----------------------|----------------------|---|--------------|
| T32 | D600 W600 H445 - 500 | D390 W420 H405 - 475 | T33 | D600 W600 |
| | GN B | P R O L | | |
| Base diameter: 600 Weight capacity: 97kg | СВС | BK GR | Base diameter: 600 Weight capacity: 97kg | |



SENIOR SWIVEL // AGES 11+

| | Overall Dimensions | | Seat I | Dimens | ions | |
|---|--------------------|-------|--------|--------|--------|-----|
| T33 | D600 W600 H505 | - 605 | D414 | W420 | H465 - | 555 |
| | GN | В | Р | R | 0 | L |
| Base diameter: 600 Weight capacity: 97kg | СВ | С | ВК | GR | | |





T-BAG-GOLIATH

Wipe clean coverNo liner15 cuft polybead filling



Overall Dimensions

D2000 W1320 H200



MEDIUM

Overall Dimensions T-BAG-MEDIUM D750 W750 H650

Easily removed wipe clean or dry clean cover3.5 cuft polybead filling





Overall Dimensions T-BAG-FLOOR W680 H680

Easily removed machine washable cover1.5 cuft polybead filling











LINK







Overall Dimensions

D600 W1200 H760

RRP

£226.00





| | Overall Dimensions | RRP |
|-------------|--------------------|---------|
| T-LINK-8060 | D800 W800 H760 | £170.00 |

Number of wheels: 2



Solid core 12mm laminate

Create collaborative learning spaces

Mobile

CORNER LINK

| | Overall Dimensions | RRP |
|--------------|--------------------|---------|
| T-LINK-11172 | D800 W1100 H760 | £188.00 |

Number of wheels: 1

TOP FINISH // FRAME FINISH







T-LINK-1260

Number of wheels: 2

258

TABLES













760 RECTANGULAR TABLE

| | Overall Dimensions | RRP |
|--------------|--------------------|---------|
| T-TABLE-1276 | D600 W1200 H760 | £103.00 |

760 SQUARE TABLE

| | Overall Difficusions | NNP |
|--------------|----------------------|--------|
| T-TABLE-6076 | D600 W600 H760 | £78.00 |

710 RECTANGULAR TABLE

| | Overall Dimensions | RRP | |
|--------------|--------------------|---------|-----------|
| T-TABLE-1271 | D600 W1200 H710 | £102.00 | T-TABLE-6 |

710 SQUARE TABLE

| | Overall Dimensions | KKP |
|--------------|--------------------|--------|
| T-TABLE-6071 | D600 W600 H710 | £77.00 |

TOP FINISHES // FRAME FINISH









- KD design
- Metal to metal fixings for strength
- PU moulded edge





TITAN EXAM DESKS



EXAM DESK

 Overall Dimensions

 T10
 D600 W600 H710

Graffiti proof wipe clean injection moulded polypropylene top with pen groove with ultra-strong 22mm diameter Black EPC folding frame



18mm thick Beech laminate MDF with pen groove, 22mm diameter Black EPC frame with integral safety bar to assist safer folding and storage

MDF EXAM DESK

TC66ED-PREM-720

.



 Overall Dimensions

 TCEDT-20T
 D1225 W660 H1150



Overall Dimensions

D600 W600 H720

EASY CLEAN

Overall Dimensions

T10-T D1267 W600 H473

Capacity: 20 exam desks

Capacity: 40 exam desks



IT CLASSROOM CHAIRS





MID BACK

| | Seat Dimensions | Back Dimensions |
|--------|----------------------|------------------------|
| CH0709 | D445 W460 H490 - 620 | D435 H410 |

| | CK |
|--|----|
| | |

| | Seat Dimensions | Back Dimensions |
|--------|----------------------|-----------------|
| CH0707 | D445 W460 H490 - 620 | D435 H500 |

FR: Med Fabric: 100% Man-made Mechanism: Fixed back





FR: Med Fabric: 100% Man-made Mechanism: Fixed back









| Seat Dimensions | Seat Dimensions | Back Dimensions |
|-----------------|----------------------|------------------------|
| CH0702 | D445 W460 H490 - 620 | D435 H410 |



VISITOR

| | Seat Dimensions | Back Dimensions | |
|--------|-----------------|-----------------|--|
| CH0710 | D440 W455 H490 | D435 H420 | |

FR: Med Fabric: 100% Man-made Mechanism: Fixed back











LAB CHAIRS



| | Seat Dimensions | Back Dimensions |
|-----------------|----------------------|-----------------|
| CH0709 + AC1014 | D445 W460 H720 - 840 | D435 H410 |

FR: Med Fabric: 100% Man-made Mechanism: Fixed back Guarantee: 2yr

Weight capacity: 110kg Usage: 5hr



FR: Med Fabric: 100% Man-made Mechanism: Fixed back Guarantee: 2yr

CH0709 + AC1042

Weight capacity: 110kg Usage: 5hr

Seat Dimensions

D445 W460 H720 - 840 D435 H410



Back Dimensions







CONCEPT MB ADJUSTABLE D-KIT

CONCEPT MB FIXED D-KIT

| | Seat Dimensions | Back Dimensions | |
|-----------------|---------------------|-----------------|--|
| CU0903 - AC1014 | D47F W470 11700 910 | D430 11400 | |

CH0803 + AC1042

Seat Dimensions Back Dimensions D475 W470 H580 - 830 D420 H400

Fabric: 100% Man-made Mechanism: PCB Guarantee: 5yr

Weight capacity: 115kg



Fabric: 100% Man-made Mechanism: PCB

Weight capacity: 115kg











ZOOM MB FIXED D-KIT

| | Seat Dimensions | Back Dimensions |
|-----------------|----------------------|-----------------|
| CH0709 + AC1014 | D445 W460 H720 - 840 | D435 H410 |








ZOOM MB ADJUSTABLE D-KIT









TEACHER FURNITURE





SINGLE LEVER

| | Seat Dimensions | Back Dimensions | |
|--------|----------------------|-----------------|--|
| CH2804 | D450 W470 H460 - 590 | D450 H500 | |

| | _ | | _ | | _ | |
|---|---|---|----|----------|---|---|
| | G | | п | Α. | | _ |
| _ | | _ | В. | Δ | | ĸ |
| | | | | | | |

| | Seat Dimensions | Back Dimensions | |
|--------|----------------------|-----------------|--|
| CH2800 | D450 W470 H460 - 590 | D450 H500 | |

Fabric: 100% Man-made Mechanism: Fixed







FR: Med Fabric: 100% Man-made Mechanism: PCB











| | D | imensio | ns | RRP |
|------------------------------|------|---------|-----|---------|
| | W | D | Н | |
| SINGLE DESK | | | | |
| STB1274REC | 1228 | 746 | 725 | £140.00 |
| STB1574REC | 1532 | 746 | 725 | £150.00 |
| STB1774REC | 1786 | 746 | 725 | £171.00 |
| SINGLE DESK + MODESTY PANELS | | | | |
| STB1274RECMD | 1228 | 746 | 725 | £203.00 |
| STB1574RECMD | 1532 | 746 | 725 | £214.00 |
| STB1774RECMD | 1786 | 746 | 725 | £235.00 |
| | | | | |



| | D | imensio | ns | RRP |
|--------------|------|---------|-----|---------|
| | W | D | Н | |
| 2 DRAWER | | | | |
| STB12RECDRW2 | 1228 | 746 | 725 | £256.00 |
| STB15RECDRW2 | 1532 | 746 | 725 | £309.00 |
| STB17RECDRW2 | 1786 | 746 | 725 | £309.00 |
| 3 DRAWER | | | | |
| STB12RECDRW3 | 1228 | 746 | 725 | £256.00 |
| STB15RECDRW3 | 1532 | 746 | 725 | £309.00 |
| STB17RECDRW3 | 1786 | 746 | 725 | £309.00 |















DINING HALL TABLES





271





Seat Dimensions

D470 W610 H410



| GI | ΔC | IFR | ARN | 1 |
|----|------------|-----|-----|---|

OF0602 (sold as singles) D650 W100 H600

FR: Med Fabric: 100% Man-made

GLACIER

OF0601



Back Dimensions

W610 H420





FR: Med Fabric: 100% Man-made













D620 W620 H370



| | Seat Dimensions | Back Dimensions |
|--------|-----------------|-----------------|
| OF0307 | D550 W530 H430 | W530 H390 |

FR: Med Fabric: 100% Man-made

OF0603









RUBIC

Fabric: 100% Man-made











| | D | D H | | RRP |
|--------------|------|-----|-----|---------|
| | W | D | Н | |
| OMPT1680TRAP | 1600 | 692 | 730 | £245.00 |

















SEATPAD EXPLANATION:

The Titan padded seat pad is the perfect addition to Titan chairs ranging from size three to size five. Available in unlimited fabric, these seat pads are upholstered in the UK to a colour and texture of your choosing to make learning a little bit more comfortable.



FABRIC SEAT PAD

| | Overall Dimensions |
|----|--------------------|
| Т8 | D345 W365 |
| | |

Upholstered in Camira Phoenix fabric Minimum order quantity of 5



CAMIRA PHEONIX OPTIONS





TROLLEY

Overall Dimensions D480 W650 H1158

Capacity: 15 chairs



Capacity: 20 exam desks

EXAM DESK TROLLEY

Overall Dimensions

D1225 W660 H1150



EXAM DESK TROLLEY

Overall Dimensions D1267 W600 H473

Capacity: 40 exam desks



FABRIC BAND GUIDE



Where you see the adjacent icon, the product is available upholstered to your exact specification.

Choose multiple on-trend finishes to match your market place or corporate colour scheme, or simply something different to brighten up your business environment.

| MANUFACTURER | MATERIAL NAME | 1 | 2 | 3 | 4 | 5 | 6 | LEATHER | WOOL CONTENT %AGE | CRIB FIRE RATING | APPLICATION |
|--------------|-------------------|---|---|---|---|---|---|---------|----------------------|---------------------|-------------|
| | | | | | | | | | | | |
| Chieftain | Trimcell Classic | | • | | | | | | 0 | LOW HAZARD | TASK & SS |
| Chieftain | Trimcell Legend | | | • | | | | | 0 | LOW HAZARD | TASK & SS |
| Chieftain | Carino | | | • | | | | | 0 | CRIB 5 | TASK & SS |
| Chieftain | Just Colour | | | • | | | | | 0 | CRIB 7 | TASK & SS |
| Chieftain | Just Patterns | | | • | | | | | 0 | CRIB 5 | TASK & SS |
| Chieftain | Lionella | | | | • | | | | 0 | CRIB 5 | TASK & SS |
| Chieftain | Casco | | | | • | | | | 0 | CRIB 5 | TASK & SS |
| Chieftain | Cube | | | | • | | | | 0 | CRIB 5 | TASK & SS |
| Chieftain | Marquis | | | | • | | | | 0 | CRIB 5 | TASK & SS |
| Chieftain | Riviera | | | | • | | | | 0 | CRIB 5 | TASK & SS |
| Chieftain | Self Colour | | | | • | | | | 0 | CRIB 5 | TASK & SS |
| Chieftain | Traditional | | | | • | | | | 0 | CRIB 5 | TASK & SS |
| Chieftain | Universal | | | | • | | | | 0 | CRIB 5 | TASK & SS |
| Chieftain | Multistretch | | | | | • | | | 0 | CRIB 5 | TASK & SS |
| Agua | Libra | | • | | | | | | 0 | CRIB 5 | TASK & SS |
| Agua | Paint Pot | | • | | | | | | 0 | CRIB 5 | TASK & SS |
| Agua | Taurus collection | | | | • | | | | 0 | CRIB 5 | TASK & SS |
| Agua | Parody | | | | • | | | | 0 | CRIB 5 | TASK & SS |
| Agua | Nova | | | | • | | | | 0 | CRIB 5 | TASK & SS |
| Agua | Cashmir | | | | • | | | | 0 | CRIB 5 | TASK & SS |
| Agua | Funisoft PU | | | | • | | | | 0 | CRIB 5 | TASK & SS |
| Camira | Cara | • | | | | | | | 0 | LOW HAZARD | SCREENS |
| Camira | Fiji | | | | | | | | 0 | LOW HAZARD | SCREENS |
| Camira | Phoenix | | | | | | | | 0 | LOW HAZARD | TASK |
| Camira | Citadel | • | | | | | | | 0 | LOW HAZARD | TASK |
| Camira | Rivet | | | | | | | | 0 | LOW HAZARD | TASK & SS |
| Camira | Era | | | | | | | | 0 | LOW HAZARD | TASK & SS |
| Camira | Advantage | • | | | | | | | 30 | LOW HAZARD | TASK |
| Camira | Gravity | | • | | | | | | 0 | CRIB 5 | TASK & SS |
| Camira | Lucia | | | | | | | | 0 | LOW HAZARD | SCREENS |
| | Sonus | | • | | | | | | 0 | BS 476 PT.7 C.1 | SCREENS |
| Camira | Manhattan | | | | | | | | 0 | LOW HAZARD | TASK |
| Camira | Racer | | | | | | | | 0 | BS 476 PT.7 C.1 | SCREENS |
| Camira | L2 | | | | | | | | | | |
| | | | • | | | | | | 0 | BS 476 PT.7 C.1 | SCREENS |
| Camira | Xtreme | | | • | | | | | 0 | CRIB 5 | TASK |
| Camira | Canopy | | | • | | | | | 0 | LOW HAZARD | TASK & SS |
| Camira | Sprint | | | • | | | | | 0 | LOW HAZARD | TASK & SS |
| Camira | Chateau | | | • | | | | | 0 | LOW HAZARD | TASK |
| Camira | Velocity | | | • | | | | | 0 | LOW HAZARD | TASK & SS |
| Camira | Vita | | | • | | | | | 0 | CRIB 5 | TASK & SS |
| Camira | Urban | | | • | | | | | 0 | CRIB 5 | TASK |
| Camira | X2 | | | • | | | | | 0 | CRIB 5 | TASK & SS |
| Camira | Main Line Plus | | | | • | | | | 67 | CRIB 5 | TASK & SS |
| Camira | Aspect | | | | • | | | | 0 | CRIB 5 | TASK & SS |
| Camira | Main Line Flax | | | | • | | | | 70 | CRIB 5 | TASK & SS |
| Camira | Halcyon - Linden | | | | • | | | | 0 | CRIB 5 | TASK & SS |
| Camira | Honeycomb | | | | • | | | | 0 | CRIB 5 | TASK & SS |
| Camira | Nexus | | | | • | | | | 0 | LOW HAZARD | SCREENS |
| Camira | Blazer Lite | | | | • | | | | 100 | BS 476 PT.7 C.1 | SCREENS |
| Camira | Halcyon - Cedar | | | | | • | | | 0 | CRIB 5 | TASK & SS |
| Camira | Halcyon - Poplar | | | | | • | | | 0 | CRIB 5 | TASK & SS |
| Camira | Halcyon - Aspen | | | | | • | | | 0 | CRIB 5 | TASK & SS |
| Camira | Halcyon - Blossom | | | | | • | | | 0 | CRIB 5 | TASK & SS |
| Camira | Hi-Tech | | | | | | | | 29 | LOW HAZARD | TASK & SS |
| | 1 | | | | | | | l . | | * WHEN TREATED | |

Featured swatches in following fabric brand pages

* WHEN TREATED

PLEASE NOTE:
FABRIC BANDINGS - Should your fabric of choice not be listed please contact our sales teams who will be happy to assist. The above is FABRIC SMATCHES - We recommend that your final fabric selection is made based on a physical swatch only. Please ensure you check the suitability of your selected fabric for its application prior to ordering.

LEATHER - All leather fabrics are priced on application.

FABRIC SWATCHES - We recommend that your final fabric selection is made based on a physical swatch only. Please note colour accuracy of printed fabric swatches is not guaranteed and is intended as a guide only.

| MANUFACTURER | MATERIAL NAME | 1 | 2 | 3 | 4 | 5 | 6 | LEATHER | WOOL CONTENT %AGE | CRIB FIRE RATING | APPLICATION |
|--------------|--------------------------------|---|---|---|---|---|---|---------|----------------------|------------------|-------------|
| Camira | Synergy | | | | | • | | | 95 | CRIB 5* | TASK & SS |
| Camira | Hemp | | | | | • | | | 60 | CRIB 5 | TASK & SS |
| Camira | 24/7 + | | | | | • | | | 33 | CRIB 5 | TASK & SS |
| Camira | 24/7 Flax | | | | | • | | | 30 | CRIB 5 | TASK |
| Camira | Landscape Balance/Contact | | | | | • | | | 95 | CRIB 5* | TASK & SS |
| Camira | Intervene Plain/Texture | | | | | • | | | 0 | CRIB 5 | TASK & SS |
| Camira | Blazer | | | | | | • | | 100 | CRIB 5* | TASK & SS |
| Camira | Marvel | | | | | | • | | 0 | CRIB 5 | TASK & SS |
| Camira | Aquarius | | | | | | • | | 100 | CRIB 5* | TASK & SS |
| Camira | Oxygen | | | | | | • | | 90 | CRIB 5* | TASK |
| Camira | Silk | | | | | | • | | 67 | CRIB 5 | TASK & SS |
| Camira | Track | | | | | | • | | 0 | CRIB 5 | TASK & SS |
| Camira | Synergy 170 | | | | | | • | | 95 | LOW HAZARD | SCREEN |
| Camira | Hebden | | | | | | • | | 60 | CRIB 5 | TASK & SS |
| Camira | Main Line Flax Stripe | | | | | | • | | 70 | CRIB 5 | TASK & SS |
| Camira | Trail | | | | | | • | | 0 | CRIB 5 | TASK & SS |
| Camira | Acrobat (Net) Trapeze | | | | | | • | | 0 | LOW HAZARD | TASK & SS |
| Camira | Individuo | | | | | | • | | 95 | CRIB 5* | TASK & SS |
| Camira | Stripes | | | | | | • | | 95 | CRIB 5 | TASK & SS |
| Camira | Craggan | | | | | | • | | 100 | CRIB 5 | TASK & SS |
| Camira | Code | | | | | | • | | 85 | CRIB 5* | TASK & SS |
| Camira | Century | | | | | | • | | 77 | CRIB 5 | TASK & SS |
| Camira | Nettle Collection | | | | | | • | | 75 | CRIB 5 | TASK & SS |
| Camira | Blazer Quilt Channel/Hourglass | | | | | | • | | 100 | LOW HAZARD | TASK & SS |
| Camira | Zig Zag | | | | | | • | | 95 | CRIB 5* | TASK & SS |
| Camira | Corrosion | | | | | | • | | 95 | CRIB 5* | TASK & SS |
| Camira | Vintage | | | | | | | • | 0 | CRIB 5 | TASK & SS |
| CrestJTM | Contempo | | | | | | | • | 0 | CRIB 5 | TASK & SS |
| CrestJTM | Shelly | | | | | | | • | 0 | CRIB 5 | TASK & SS |
| CrestJTM | Vele | | | | | | | • | 0 | CRIB 5 | TASK & SS |
| CrestJTM | Cambridge | | | | | | | • | 0 | CRIB 5 | TASK & SS |
| CrestJTM | Colorado | | | | | | | • | 0 | CRIB 5 | TASK & SS |
| Yarwood | Dollaro (vinyl) | | | | | | | | 0 | CRIB 5 | TASK & SS |
| Yarwood | Aneurin (vinyl) | | | | | | | | 0 | CRIB 5 | TASK & SS |
| Yarwood | Ascot (vinyl) | | | | • | | | | 0 | CRIB 5 | TASK & SS |
| Yarwood | Churchill (vinyl) | | | | | | | | 0 | CRIB 5 | TASK & SS |
| Yarwood | Camden | | | | | | | • | 0 | CRIB 5 | TASK & SS |
| Yarwood | Style | | | | | | | | 0 | CRIB 5 | TASK & SS |
| Yarwood | Hammersmith | | | | | | | • | 0 | CRIB 5 | TASK & SS |
| Yarwood | Capri | | | | | | | | 0 | CRIB 5 | TASK & SS |
| Yarwood | Mustang | | | | | | | • | 0 | CRIB 5 | TASK & SS |

Featured swatches in following

* WHEN TREATED

fabric brand pages

PLEASE NOTE:
FABRIC BANDINGS - Should your fabric of choice not be listed please contact our sales teams who will be happy to assist. The above is FABRIC BANDINUS - Should your rabne of cnoice not be listed please contact our sales teams who will be happy to assist. The abrintended as a guide only. Please ensure you check the suitability of your selected fabric for its application prior to ordering.

LEATHER - All leather fabrics are priced on application.

FABRIC SWATCHES - We recommend that your final fabric selection is made based on a physical swatch only. Please note colour accuracy of printed fabric swatches is not guaranteed and is intended as a guide only.



Chieftain Fabrics are experts in vinyl upholstery. It is their only focus and they believe that for this reason, they are the best at what they do. Chieftain specialise in the design and production of high quality performance fabric and contract upholstery, and have done for over 60 years. With their unique mix of specialist expertise, innovative R&D and advanced materials, they produce an inherently better fabric.

Chieftain are constantly striving to keep up with ever changing technologies and have the only fabric that has passed both the Tropical test and Crib 7.



FABRIC BAND 3















Application

High traffic areas, stadia seating, restaurant, hotel, healthcare, prisons, high security environments etc.

Characteristics

Surface : Phthalate free PVC Backing: Cotton/PES Weight: 705 g/m2 Thickness: 1.10mm Bursting Strength: 1,200+kPa Abrasion: 500,000+ Martindale Rubs

Flame Retardancy

В2

BS5852 Ignition Source 7 - Crib 7 as standard BS7176 Medium Hazard S.I. 1988 No.1324 Schedule 4 and 5 BS EN1021-1 and 2 CS-25 FMVSS 302 IMO A 652 (16) M2

Jungle / Tropical Test

ISO 1419: 1995 Accelerated Aging Test

Antimicrobial

ISO 22196 G21

Independent testing has verified that Just Colour is effective at reducing the spread of MRSA, E.Coli, and other similar bacteria.

See Chieftainfabrics.com for further details and cleaning instructions.























FABRIC BAND 4

IMO A 652 (16)

















Application

High traffic areas, stadia seating, restaurant, hotel, healthcare etc

Characteristics

Citrus Green

Surface: Phthalate free PVC 85%: 15% PU Backing: 100% Organic Cotton Weight: 800g/m2

Thickness: 1.25mm Bursting Strength: 1,000+kPa Abrasion : 500,000+ Martindale Rubs

Flame Retardancy

BS5852 Ignition Source 5 - Crib 5 as standard BS7176 Medium Hazard S.I. 1988 No.1324 Schedule 4 and 5 BS EN1021-1 and 2 CS-25 FMVSS 302

Antimicrobial

ISO 22196

Independent testing has verified that Lionella is effective at reducing the spread of MRSA, E.Coli, and other similar bacteria.













Blood Orange







FABRIC BAND 3

Application

Domestic application only - not suitable for contract use.

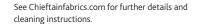
Characteristics

Surface : PVC Backing : PES or Cotton PES Weight: 608g/m2 Thickness: 1.00mm Bursting Strength: 1,000+kPa Abrasion : 40,000+ Martindale Rubs


Flame Retardancy BS7176 Low Hazard


S.I. 1988 No.1324 Schedule 4 and 5 BS EN1021-1 and 2

CS-25 FMVSS 302 IMO A 652 (16)

















FABRIC BAND 3















Antimicrobial ISO 22196

Independent testing has verified that Carino is effective at reducing the spread of MRSA, E.Coli, and other similar bacteria.















Application

High traffic areas, stadia seating, restaurant, hotel, healthcare etc

Characteristics

Surface : Phthalate free PVC Backing : Cotton/PES Weight: 705 g/m2 Thickness: 1.10mm Bursting Strength: 1,200+kPa

Abrasion : 500,000+ Martindale Rubs





Flame Retardancy

BS7176 Medium Hazard

BS EN1021-1 and 2

CS-25

FMVSS 302

IMO A 652 (16)

S.I. 1988 No.1324 Schedule 4 and 5

BS5852 Ignition Source 5 - Crib 5 as standard

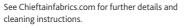









277







276



Agua Fabrics are leading suppliers of specialist upholstery fabrics, vinyls and faux leathers to the contract sector. All collections are fire retardant to Crib 5, impervious, stain resistant and anti-microbial making them ideally suited for specification in healthcare, education, hospitality and commercial environments. All 4 collections are suitable for soft seating.

PAINT POT - FABRIC BAND 2

Application

High traffic areas, commercial, healthcare, hotel, restaurant, bar, café, marine etc.

Characteristics

Surface: Phthalate Free PVC / PU
Backing: Cotton / PES
Weight: 600gm/m2
Thickness 1.2mm
Bursting Strength: Grade A
Abrasion: 400,000+ Martindale Rubs



Flame Retardancy

BS5852 Crib 5 – Medium Hazzard BS EN 1021-1 :2006 (Smouldering Cigarette) BS EN 1021-2 :2006 (Match Flame Equivalent) IMO Annexe 1 Part 8

Anti-microbial

Bleach Cleanable

REACH Compliant

See aguafabrics.com for further details and cleaning instructions.

See aguafabrics.com for further details and









Purple Silver




PARODY LINEN VINYL - FABRIC BAND 4

Application

High traffic areas, commercial, healthcare, hotel, restaurant, bar, café, marine etc.

Characteristics

Surface: Phthalate Free PVC / PU Backing: Cotton / PES Weight: 650gm/m2 Thickness 1.2mm Bursting Strength: Grade A Abrasion: 100,000+ Martindale Rubs



Flame Retardancy

BS5852 Crib 5 – Medium Hazzard BS EN 1021-1 :2006 (Smouldering Cigarette) BS EN 1021-2 :2006 (Match Flame Equivalent) IMO Annexe 1 Part 8

Antimicrobial

Bleach Cleanable

REACH Compliant



LIBRA - FABRIC BAND 2

Application

Soft seating, commercial, healthcare, hotel, restaurant, bar, café, marine etc.

Characteristics

Composition: Treated Polyester Abrasion: 100,000+ Martindale Rubs

Flame Retardancy

BS5852 Crib 5 – Medium Hazzard BS EN 1021-1 :2006 (Smouldering Cigarette) BS EN 1021-2 :2006 (Match Flame Equivalent) IMO Annexe 1 Part 8

Anti-Microbial

Bleach Cleanable


REACH Compliant

See aguafabrics.com for further details and cleaning instructions.













Royal

CASHMIR TONES - FABRIC BAND 4

Application

Soft seating, commercial, healthcare, hotel, restaurant, bar, café, marine etc.

Characteristics

Composition: Treated Polyester Abrasion: 100,000+ Martindale Rubs

Flame Retardancy


BS5852 Crib 5 – Medium Hazzard BS EN 1021-1 :2006 (Smouldering Cigarette) BS EN 1021-2 :2006 (Match Flame Equivalent) IMO Annexe 1 Part 8

Anti-Microbial

Bleach Cleanable

REACH Compliant



















E&EO. All items are subject to VAT, where applicable.

camira

Camira have been weaving the fabric of the world for decades. They produce fabrics for spaces and places, from offices to schools, trains to buses, and shops to hospitals. Camira manufacture over 8 million metres of fabric a year so you're sure to have touched upon their fabrics either at work, at play or on the move. From their manufacturing plant, registered to ISO 9001 and 14001 standards, they make 8 million metres of fabric a year meeting international flammability regulations, celebrating colour, design, technical and environmental innovation.

CAMIRA MAIN LINE FLAX - FABRIC BAND 4

Composition

70% Virgin Wool, 30% Flax

Enviromental

Rapidly renewable and compostable.

Abrasion Resistance

Heavy duty / 10 year guarantee Independently certified to ≥50,000 Martindale cycles



Flammability EN 1021 - 1 (cigarette)

EN 1021 - 2 (match) BS 7176 Low Hazard BS 5852 Ignition Source 5 BS 7176 Medium Hazard BS 5867-2 Type B Curtains & Drapes UNI 9175 Classe 1 IM ÖNORM B 3825 & A 3800-1

Note: Flammability performance is dependent on components used. \\

5 (ISO 105 - B02)

Light Fastness

Fastness to Rubbing

Wet: 3, Dry: 4 (ISO 105 - x12)

See Camirafabrics.com for further details and cleaning instructions



Light Fastness

6 (ISO 105 - B02)

Fastness to Rubbing

cleaning instructions

Wet: 4, Dry: 4 (ISO 105 - X12)

See Camirafabrics.com for further details and











CAMIRA RIVET - FABRIC BAND 1

Composition

100% Repreve Recycled Polyester. REPREVE® Unifi. Inc.

Environmental

Made from 100% post-consumer recycled polyester.

Weight

280

280g/m2 ±5% (390g/lin.m +/-5%)



Abrasion Resistance

Heavy duty / 10 year guarantee Independently certified to ≥80,000 Martindale cycles

Flammability

EN 1021 - 1 (cigarette) EN 1021 - 2 (match) BS 7176 Low Hazard

Note: Flammability performance is dependent on components used.











CAMIRA SYNERGY - FABRIC BAND 5

Composition

95% Virgin Wool, 5% Polyamide. Non metallic dyestuffs

Weight

400g/m2 ±5% (560g/lin.m ±5%)

Abrasion Resistance

Heavy duty / 10 year guarantee Independently certified to ≥100,000 Martindale cycles



Flammability

EN 1021 - 1 (cigarette) EN 1021 - 2 (match) BS 7176 Low Hazard UNI 9175 Classe 1 IM NF D 60-013 ÖNORM B 3825 & A 3800-1

Optional: Please specify when ordering: BS 5852 Ignition Source 5 when FR treated BS 7176 Medium Hazard when FR

Note: Flammability performance is dependent on components used

Light Fastness

5 (ISO 105 - B02)

Fastness to Rubbing Wet:4 Dry:4 (ISO 105 - X12)

Cleaning

Vacuum regularly. Professionally dry clean or wipe clean with a damp cloth.

See Camirafabrics.com for further details and cleaning instructions



CAMIRA XTREME - FABRIC BAND 3

Composition

100% Recycled Flame Retardant Polyester Non metallic dyestuffs

Environmental

Made from 100% recycled polyester Certified to the EU Ecolabel

Weight

310g/m2 ±5% (435g/lin.m ±5%)

Abrasion Resistance

Heavy duty / 10 year guarantee Independently certified to ≥100,00 Martindale cycles

Flammability

EN 1021 - 1 (cigarette) EN 1021 - 2 (match) BS 7176 Low Hazard BS 5852 Ignition Source 5 BS 7176 Medium Hazard DIN 4102 B1

UNI 8456 & UNI 9174 Classe 1 NF D 60-013

Note: Flammability performance is dependent on components used.

Light Fastness

6 (ISO 105 - B02)

Fastness to Rubbing Wet:4, Dry:4 (ISO 105 - x12)

See Camirafabrics.com for further details and cleaning instructions.































TERMS AND CONDITIONS

- Construction of Contract In these Conditions the following expressions shall have the following meanings: "The Seller" shall mean WW(UK) Ltd (a company registered in England and Wales under number 2861426). "The Buyer" shall mean the person, firm or company whose order for the Goods is accepted by the Seller. "The Goods" shall mean the Goods which the Seller has or is to supply in accordance with these conditions and shall include where appropriate any installation of the Goods and other work carried
- out by the Seller in connection with the Goods.
 "The Contract" shall mean the contract for the sale of the Goods by the Seller to the Buyer The terms of the Contract shall consist of these Conditions of Sale.
- No other terms (whether contained in any document issued by the Buyer or in any written or oral communication between the parties) shall apply to the Contract nor shall these Conditions be modified without the Seller's written agreement. The Seller shall be entitled to amend technical specifications of
- Formation of Contract
- Unless accepted before lapse or withdrawal, quotations may be withdrawn at any time and shall lapse automatically after the date specified in the quotation.
- 2.2 The Contract shall be formed by the express or implied acceptance by the Buyer of the terms and conditions herein set out. Acceptance shall be implied by acceptance by the Buyer of the Goods. Telephone orders by the Buyer, which are accepted by the Seller, shall be subject to these conditions.
- Any such acceptance shall be subject to the Buyer's credit being to the satisfaction of the Seller and the Seller shall be entitled to cancel the Contract without liability should the Buyer's credit subsequently become inadequate for whatever reason.
- Although the Seller will endeavour to deliver and if so agreed install the Goods within any delivery or installation time specified (if any) in any quotation (in writing or otherwise) that time is an estimate and not a term of the Contract. In no event whatsoever will the Seller be liable for damages of any kind
- including special indirect or consequent damages caused by any delay in delivery or installation.

 Any time specified shall be extended by any period or periods during which the delivery of the Goods or the work by the Seller in connection with the Contract is delayed due to a circumstance mentioned in
- f any such delivery or installation time is extended by more than 6 weeks then the Buyer shall be entitled to give written notice to the Seller requiring the Goods to be delivered within 28 days of the date of such notice failing which the Buyer will have the right to give further written notice terminating the
- The Seller shall be entitled to deliver the Goods by instalments
- The delivery by the Seller of a greater or lesser quantity of the Goods than the quantity provided for in the Contract, or the delivery of goods only some of which are defective, shall not entitle the Buyer to reject all of the Goods delivered.
- Delivery will take place at the Seller's premises or at such other delivery address as specified in the Contract provided always that there shall only be one delivery address in relation to each Contract and that address must be located on the UK mainland. Where the delivery address is the Seller's premises. collection of the Goods shall be made by the Buyer or his agent collecting the Goods at the Seller's premises at any time after the Seller has notified the Buyer that the Goods are ready for collection Where the delivery address is not the Seller's premises, delivery of the Goods shall be made by the Seller or its agent delivering the Goods to that place.

 If the Buyer refuses or fails to take delivery of the Goods or fails to provide adequate labour and facilities
- for the safe unloading of the Goods or to give the Seller adequate delivery instructions at the time stated for delivery (otherwise than by reason of the Seller's fault) then, without prejudice to any other rights or remedies available to the Seller, the Seller may:
- 3.7.1 store the Goods until actual delivery and charge the Buyer for the reasonable costs (including insurance)
- 3.7.2 or sell the Goods at the best price readily obtainable and (after deducting all reasonable storage and selling expenses) account to the Buyer for the excess over the price under the Contract or charge the Buyer for any shortfall below the price under Contract.
- 3.8 Where the Goods are to be delivered by instalments, each delivery shall constitute a separate contract and failure by the Seller to deliver any one or more of the instalments in accordance with these Conditions or any claim by the Buyer in respect of any one or more instalments shall not entitle the Buyer to treat the Contract as a whole as repudiated.
- Where the delivery address is not at the Seller's premises, in order that the Seller can comply with its carrier's conditions, any claim in respect or error in the quantity of packages of Goods delivered or in respect of damage to the Goods in transit must be endorsed by the Buyer on the carrier's delivery documentation immediately upon receipt of the Goods. Furthermore a claim shall be made in writing by the Buyer to the Seller within 7 days of the date of delivery of the Goods.
- 3.10 Any claim in respect of an error in the type of Goods, or quantity and/or condition of Goods within packages delivered must be made in writing by the Buyer to the Seller within 7 days of the date of the
- 311 Failure to make such a claim in accordance with Clauses 3.9 and 3.10 shall constitute unqualified Tailule to make sour a claim in accordance with clauses 3 and 3 no sinar constitute uniqualities acceptance of the Goods and waiver by the Buyer of all claims relating to error in quantity or type of Goods delivered or relating to the condition of Goods delivered. Similarly, if in such circumstances any Goods invoiced by the Seller are not delivered, in order that the Seller can claim against its carriers when appropriate, the Buyer must notify the Seller within 5 days of the date of invoice, failing which the Buyer will be liable to pay for the Goods in full.
- The Goods are at the risk of the Buyer from the time of delivery in accordance with clause 3.
- Ownership of the Goods shall not pass to the Buyer until the Seller has received payment in full (in cash or cleared funds) all sums due to it in respect of:
- 4.2.1 the Goods: and
- 4.2.2 all other sums which are or which become due to the Seller from the Buyer on any account Until ownership of the Goods has passed to the Buyer, the Buyer shall:
- 4.3.1 hold the Goods on a fiduciary basis as the Seller's bailee;
 4.3.2 store the Goods (at no cost to the Seller) separately from all other goods of the Buyer or any third party in such a way that they remain readily identifiable as the Seller's property;
- 4.3.3 not destroy, deface or obscure any identifying mark or packaging on or relating to the Goods;4.3.4 and maintain the Goods in satisfactory condition and keep them insured on the Seller's behalf for their full
- price against all risks to the reasonable satisfaction of the Seller. On request the Buyer shall produce the oolicy of insurance to the Seller
- The Buyer may resell the Goods before ownership has passed to it but only on the follow 4.4.1 any sale shall be effected in the ordinary course of the Buyer's business at full market value.
- 4.4.2 and any such sale shall be a sale of the Seller's property on the Buyer's own behalf and the Buyer shall deal as principal when making such a sale.
- The Buver's rights to possession of the Goods shall terminate immediately if the Buver
- 4.5.1 becomes bankrupt or makes an arrangement or composition with his creditors or (being a body corporate) enters into liquidation or has a receiver and/or manager, administrator or administrative receiver
- appointed over its undertaking or any part thereof;
 4.5.2 or suffers or allows any execution, whether legal or equitable, to be levied on his/its property or obtained against him/it, or fails to observe or perform any of his/its obligations under the Contract or any other contract between the Seller and the Buyer, or is insolvent or ceases to trade:
- 4.5.3 or encumbers or in any way charges any of the Goods or proposes to do so.
 4.6 The Seller shall be entitled to recover payment for the Goods notwithstanding that ownership of any of
- Where the Seller is unable to determine whether any Goods are the goods in respect of which the Buyer's right to possession has terminated, the Buyer shall be deemed to have sold all goods of the kind sold by the Seller to the Buyer in the order in which they were invoiced to the Buyer.

 On termination of the Contract, howsoever caused, the Seller's rights in Clause 4 (but not those of the
- Buyer) shall remain in effect.

282

5.1 The price of the Goods shall be based upon the prices listed in the Seller's published price list current

- at the date of delivery of the Goods. Prices detailed in any published price list or in any quotation (in writing or otherwise) are subject to Clause 7, be inclusive of delivery charges to one address in the United Kingdom mainland and provisional only and are subject to adjustment to take account of increases in the Seller's costs and overhead expenses and any exchange fluctuation which causes the Seller's costs to
- increase in relation to the price quoted.

 All price lists and, where appropriate any installation charges or other charges for work done in relation to the Goods are listed exclusive of VAT and where payable any export duty, foreign import duty and any additional installation, carriage and insurance charges payable under Clause 7 which shall, where applicable, constitute additional charge.
- If the Seller has granted the Buyer credit facilities, then except as provided in Clause 4, payment of the price must be made within 30 days following the end of the month of the date of invoice. Otherwise payment must be in cash prior to delivery. Payment shall be made direct to the Seller in the currency invoice to the address shown for payment.
- The Buyer shall not be entitled to exercise any right of set-off against payment due to the Seller
- The Seller shall be entitled to withdraw the Buyers credit facility (if any) at any time at its sole discretion Any outstanding payments shall become immediately due. The Seller shall be entitled to charge interest on any overdue sum at the rate of 3% per month from the due date until the date of actual payment as well after and before any judgement.

- Additional Delivery Charges
 The Seller may at its discretion charge such additional sum for delivery and insurance as is reasonable to cover:
- unusual or special arrangements, delivery outside of the hours of 0800-1700 Monday to Friday or during statutory or public holidays,
- 7.1.3 delivery during a day designated by the company from time to time as a day of closure. Such dates if any shall be advised to the Buyer by the Seller's sales office upon the placing of an order,
 7.1.4 orders of a quantity lower than the minimum order quantity as may from time to time be notified by the
- Seller's sales office. The minimum order quantity may be amended without prior notice.
- delivery to addresses outside the UK Mainland,
- 7.1.6 delays caused by instructions from the Buyer or by the failure of the Buyer to give adequate delivery nstructions or information.
- delays and additional work encountered on installation or other work connected with the Goods the Seller caused by inadequate instructions from the Buyer or by circumstances, which are not apparent at the time, any quotation (written or otherwise) was given by the Seller.
- Warrant and Exemptions
- The Seller undertakes that if it is given notice that any of the Goods were defective on delivery and if the defect arises from faulty materials or workmanship in manufacture or installation the Seller will repair or
- replace the defective item free of charge other than delivery charges.

 Notice must be given promptly on discovery of the defect and in any event not later than 7 days
- There shall be excluded from the Contract all other conditions, warranties, statements, and epresentations whether express or implied, statutory or otherwise, as to quality, fitness for any particular purpose or as to correspondence with any sample.
- The warranty contained in Clause 8.1 does not apply to the extent that the defect is caused or contributed to by abuse, improper installation or application of the Goods, or where the Goods have been damaged by accident or negligence in use, storage or transportation.
- The Seller's liability under this warranty shall be limited to repair or replacement as provided above. In no rite 3 rates 3 rates 1 growth and 1 growth a
- and shall retain the Goods at its premises until advised by the Seller to return them. Goods alleged to be defective shall be subject to inspection and testing by the Seller at its own or (if the Seller so chooses) at the Buyers premises and the Buyer shall allow the Seller adequate facilities at the Buyer's premises to investigate the complaint.
 The Buyer shall indemnify the Seller against any claims and any cost and expenses (including legal costs)
- relating thereto, in respect of any loss or damage, howsoever arising and of whatever nature, suffered by any third party in relation to or in any way connected with the Goods supplied to the Buyer by the Seller. Neither Party shall be liable for any failure to perform any of its obligations under or in connection
- with the Contract if such delays are due to fire, explosion, flood, storm, tempest, sabotage, strikes (official and unofficial), riot, invasion, acts of war, shortage of labour, power of materials, civil commotior accidents, plant breakdown, failure of supply of the Goods by the Seller's supplier, compliance with an order of an apparently competent authority, or any other event beyond the Party's reasonable control
- In the event of the buyer suffering (or appearing to the seller to be about to suffer) the onset of insolvency or being in breach of any term of the contract the seller shall be entitled, without prejudice to its othe rights, to postpone delivery both in respect of the Contract in question and any other contracts with the Buyer until the breach has been rectified and/or (at its option) to determine the contract (and/or any such other contracts) and to recover payment for all deliveries already made and for any costs already expended for the purpose of future deliveries (less any allowance of the value thereof as utilised by the seller for other purpose) and also to recover from the Buyer a sum equivalent to the Seller's loss of profit arising out of such determination. The exercise of the Seller's option to postpone delivery shall not prevent the subsequent exercise of the Seller's option to determine the Contract and/or any other such
- The Contract may be cancelled by the Buyer only with the Seller's written consent. In event of such cancellation the Seller shall be entitled to charge the Buyer cancellation charge, commensurate with the Seller's cost incurred up to the date of the cancellation plus the Seller's loss of profit.
- The proper law of the contract shall be English law and any difference or dispute hereunder shall except where otherwise herein provided be dealt with by the Courts of England, save that the Seller shall be entitled to bring proceedings against the Buyer who hereby submits to the jurisdiction of the English Courts accordingly
- Notice served by facsimile to the appropriate terminal of the party to be served shall be deemed properly served if followed by a first class letter properly addressed signed by or on behalf of the party serving the
- 12.2 Any notice to the Seller shall be delivered to the Seller at its current postal address as specified on the company letterhead and invoice, or such other address as the seller may from time to time have notified for the purpose of this Clause 12.
- For seating operated on a normal 8-hour day basis, components are guaranteed for 5 years, and upholstery material for 2 years. For use in excess of 8 hours per day, these guarantee periods are reduced to 2 years and 1 year respectively.

283

1300 Aztec West, Park Avenue, Aztec West, Bristol, BS32 4RX, United Kingdom

t: +44 (0) 1454 207360 f: +44 (0) 1454 207367 e: info@tcoffice.co.uk w: www.tcoffice.co.uk